

Date

01/01/2019 30/03/2019



Last 7 days spend

20.34K!

Prior last 7 days spend: 22.49K
(-9.59%)

Last 7 days invoices

72✓

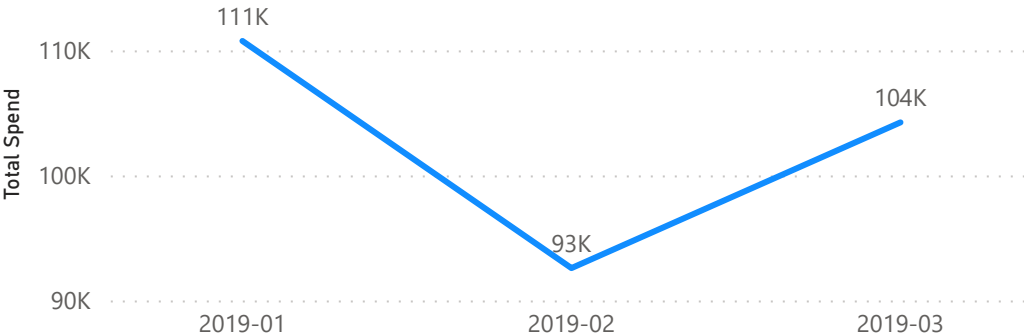
Prior last 7 days invoices: 71
(+1.41%)

Last 7 days average invoice amount

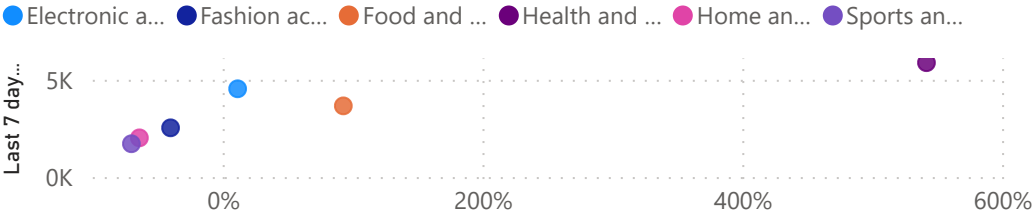
282.48!

Prior last 7 days average invoice amount: 316.83
(-10.84%)

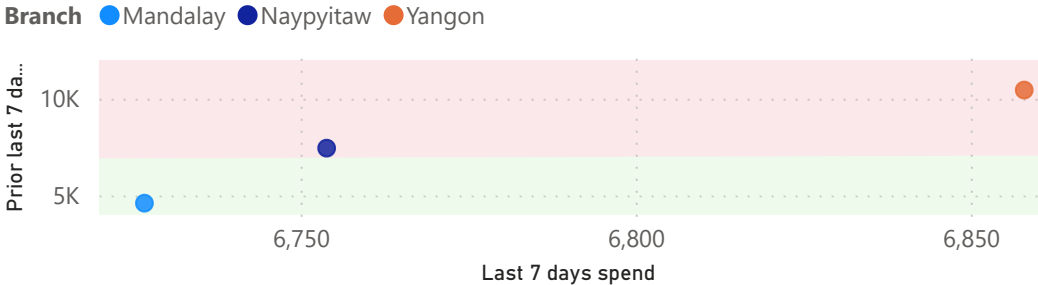
Total Spend by Month



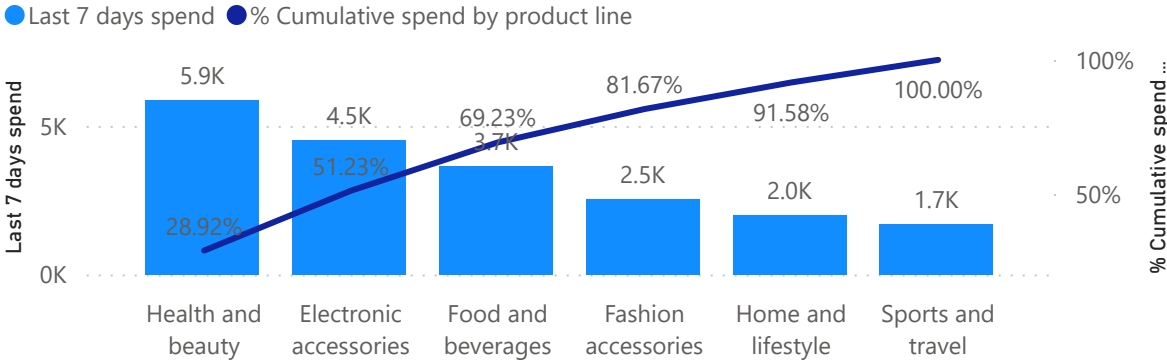
% different spend (Last 7 & Prior last 7 days) by Product line



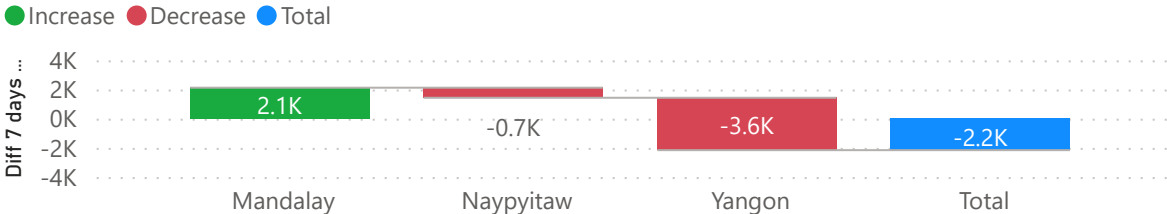
Different spend (Last 7 days & Prior last 7 days) by Branch



Last 7 days spend by Product line



Different spend (Last 7 & Prior last 7 days) by Branch



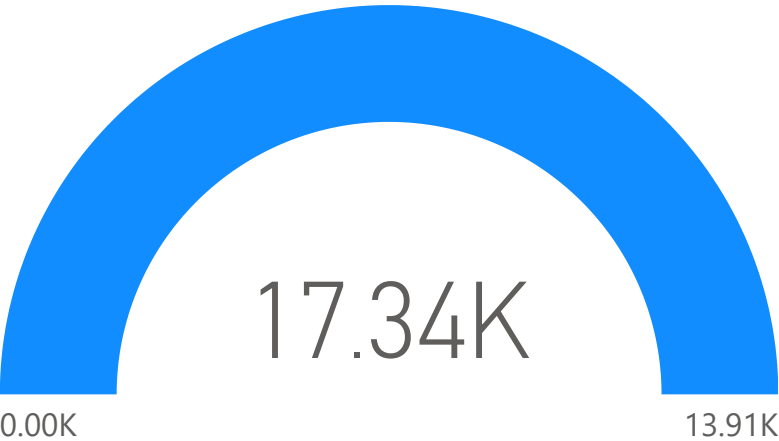
Product line	Branch	Last 7 days spend	Prior last 7 days spend	% Diff 7 days spend
Health and beauty	Mandalay	3,831.78	212.45	1703.6%
Food and beverages	Naypyitaw	1,584.31	366.36	332.4%
Electronic accessories	Naypyitaw	2,787.90	807.82	245.1%
Food and beverages	Yangon	1,704.62	1,229.12	38.6%
Food and beverages	Mandalay	371.21	302.34	22.7%
Electronic accessories	Mandalay	460.03		
Health and beauty	Yangon	1,540.62		
Total		20,338.54	22,494.69	-9.59%



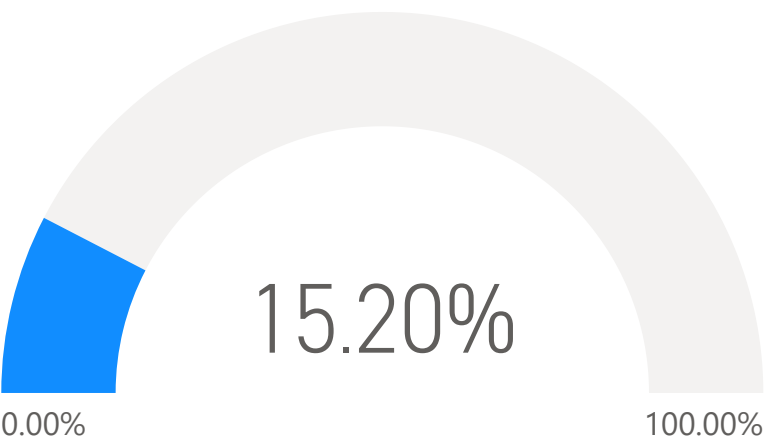
Health and beauty

Product line

Total MTD & MoM spend

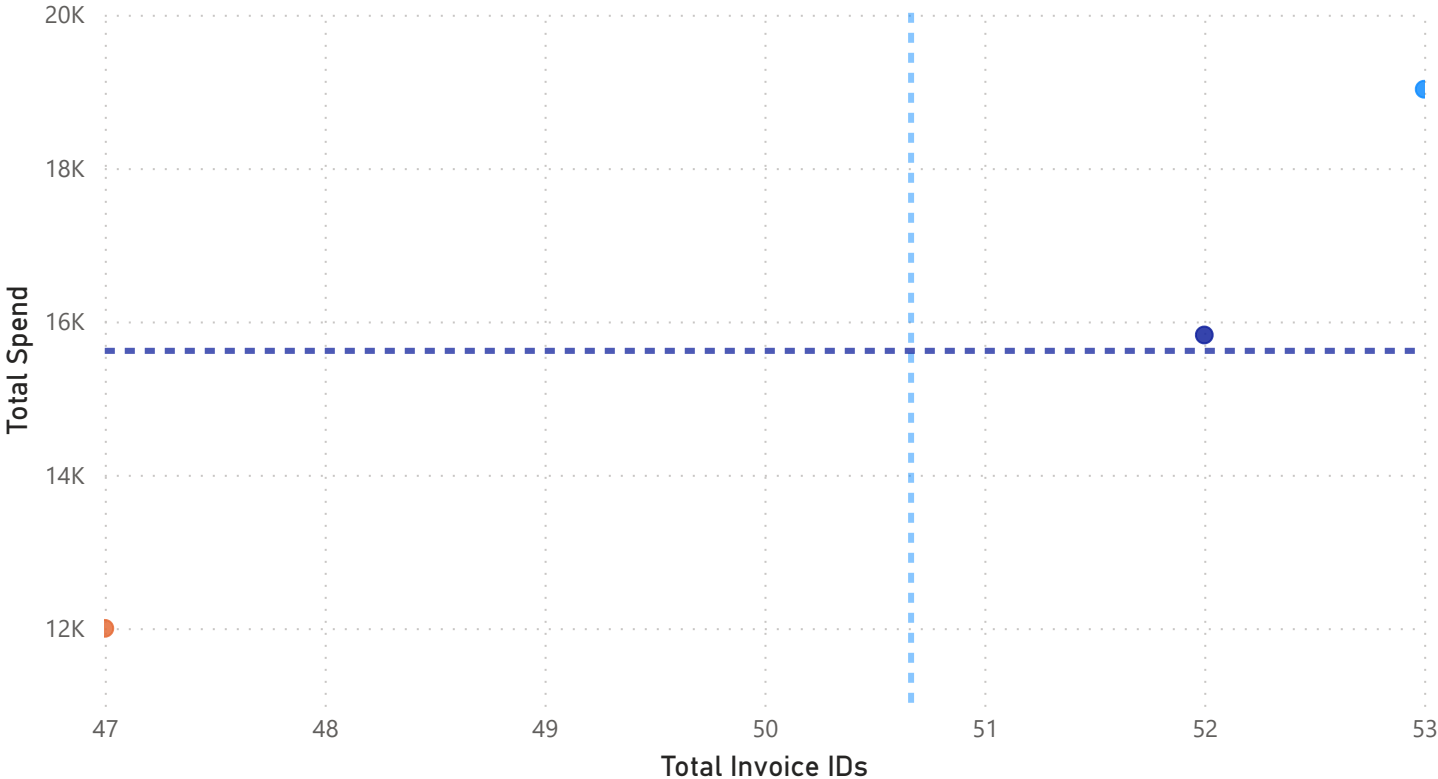


Product Penetration

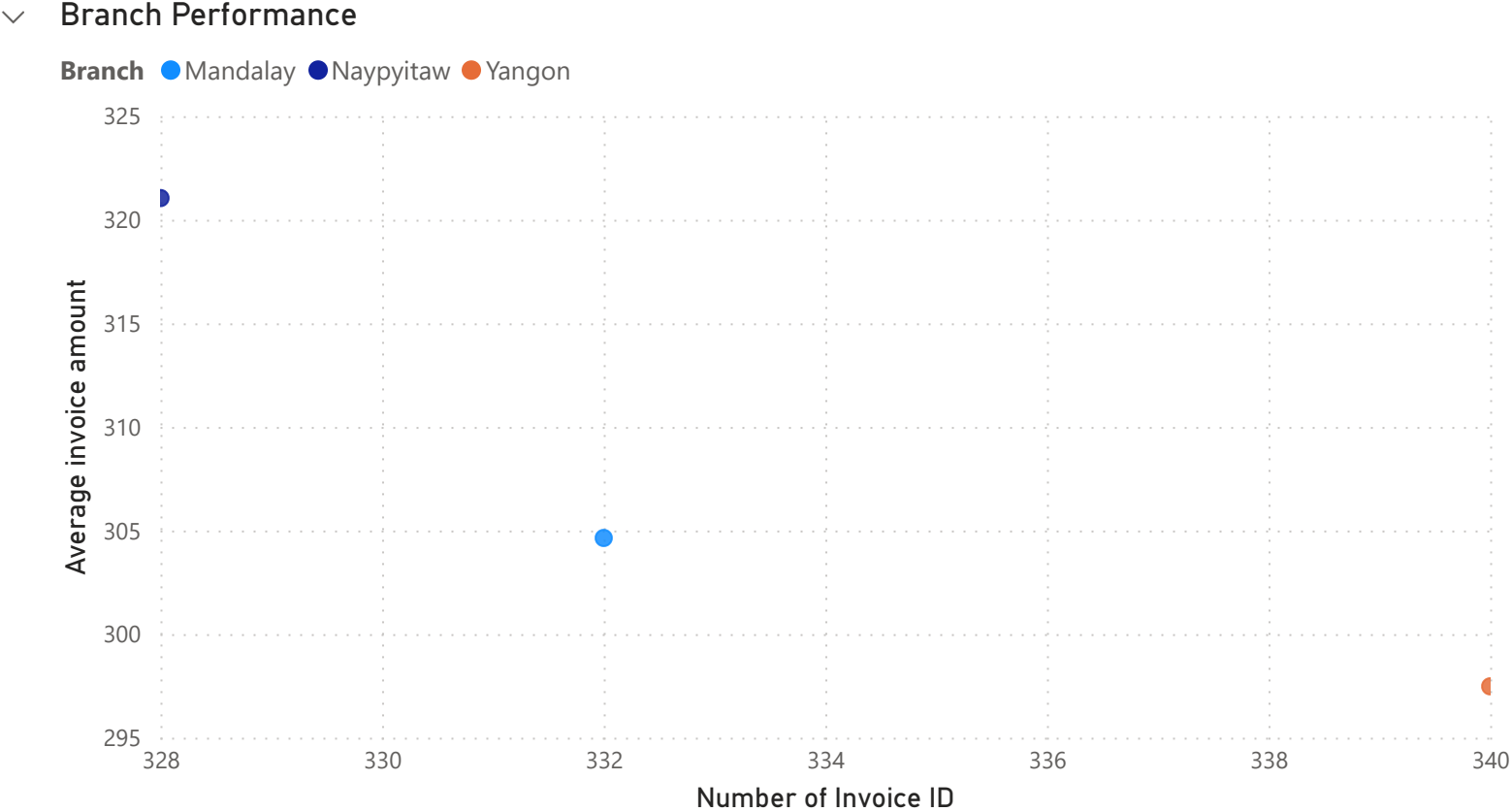


Sales Performance by Branch

● Mandalay ● Naypyitaw ● Yangon



- Branch
- Select all
 - Mandalay
 - Naypyitaw
 - Yangon



Name of day	10	11	12	13	14	15	16	17	18	19	20	Total
Sunday	11	11	11	18	13	11	6	11	15	17	9	133
Monday	12	9	14	10	6	18	16	11	11	8	10	125
Tuesday	16	20	11	13	15	14	9	9	12	28	11	158
Wednesday	10	12	14	20	10	17	10	10	17	14	9	143
Thursday	18	15	11	12	14	12	12	15	9	10	10	138
Friday	18	11	10	16	14	18	10	6	11	13	12	139
Saturday	16	12	18	14	11	12	14	12	18	23	14	164
Total	101	90	89	103	83	102	77	74	93	113	75	1000