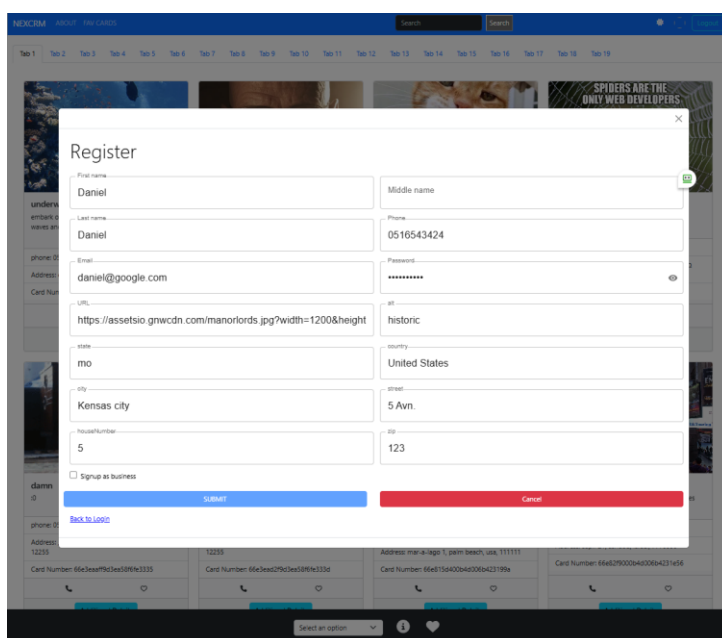
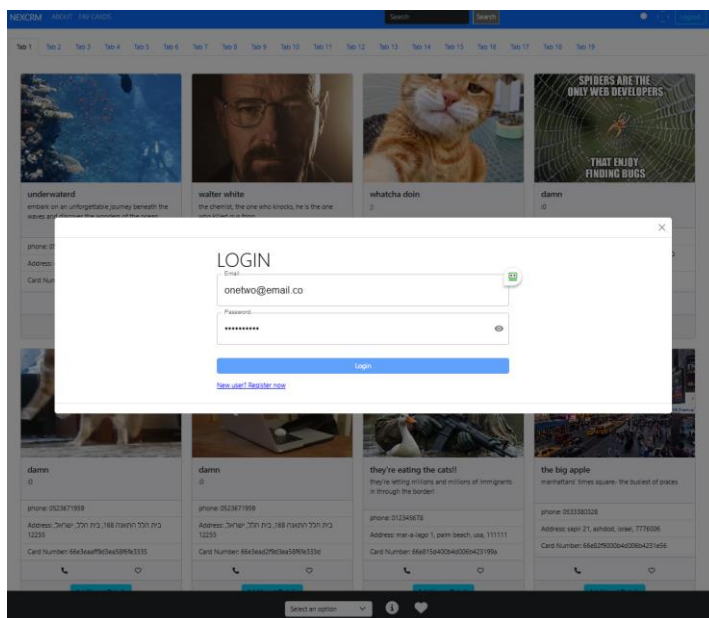


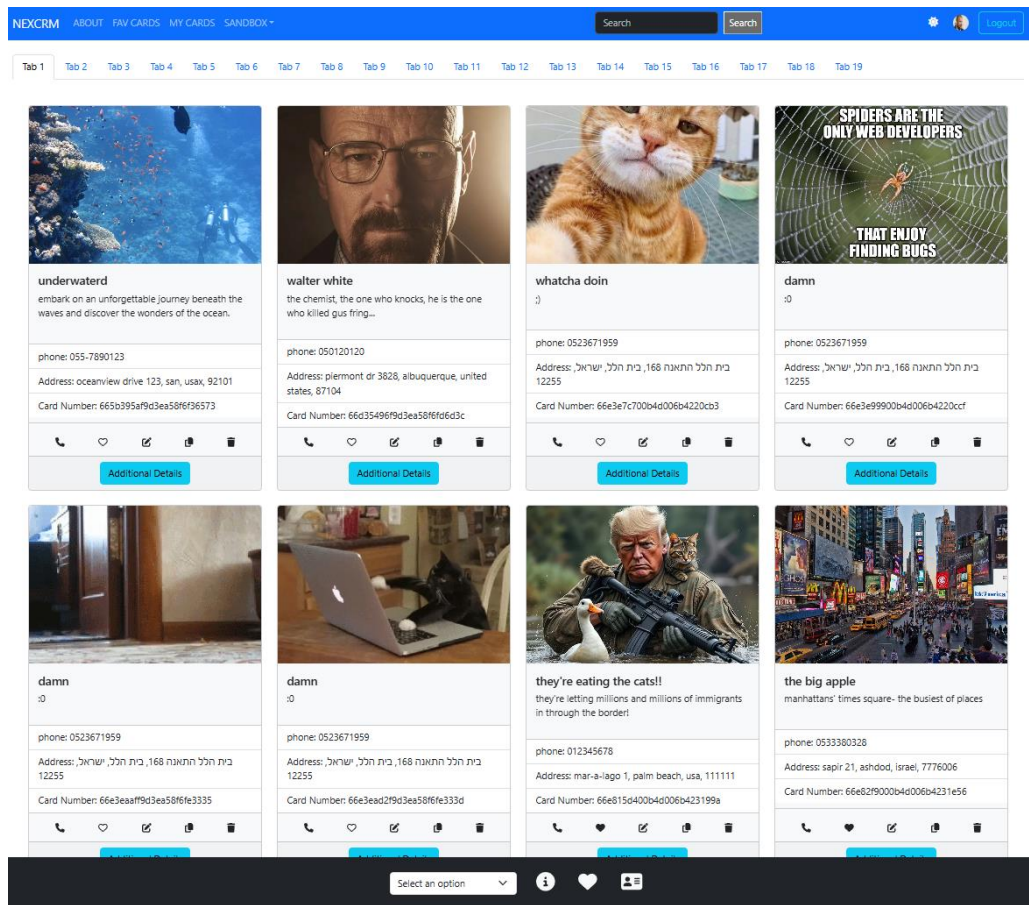
# Introduction

The main screens are used by all types of users. The system supports the following user roles: regular user, business user, and admin user.

- Login and Registration
  - Every user is required to log in as the first step to access the system.
  - New users can select the registration link at the bottom of the login page. Once the user completes the registration process, they must log in again.
  - The system will keep the user logged in, so they will be automatically logged in on subsequent visits.



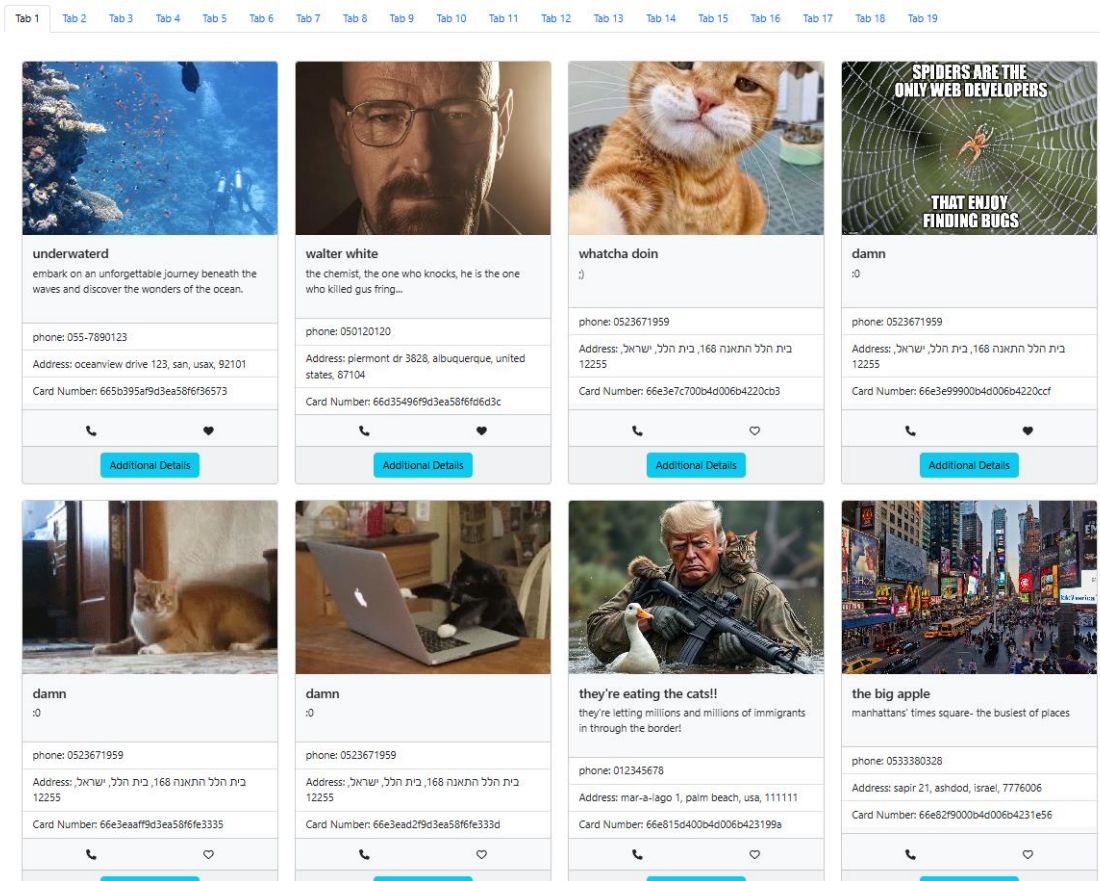
- Main Screen Overview



The main screen consists of the following sections

- Top Menu
  - Left section
    - NextCRM – return to home screen
    - About – Provides access to the user guide
    - Fav Cards - Displays cards that the user has selected as favorites
    - My Cards (Business user only) – Allow Users to Create Edit Delete their own cards
    - SandBox (Admin user only) – Allow Admin to review system Statistics and Health
  - Search input box to search tickets – Allows users to search for tickets. The search can be performed based on card name, description, email, phone, or address.
  - Right section
    - Dark mode control: Enables or disables dark mode
    - User picture: Displays the user's profile picture
    - Logout button: Logs the user out of the system

- Main Screen Cards



- Users can select the tab they would like to visit
- Each card allows users to select or deselect it as a favorite by clicking the heart symbol
- The "Additional Details" button provides more business information, including the business location map
- Bottom section
  - Sorting cards:
    - Sort by business name
    - Sort by create date
    - Sort by card “likes”: Allows users to view the cards that are most liked by other users.
  - I-icon allow navigation to About screen
  - Heart-icon navigation to Fav Cards screen


# Business User – My Cards

NEXCRMABOUTFAV CARDSMY CARDS

SearchSearch

Logout

Tab 1




**spolding and sons ltd.**  
our reputation for manufacturing and installing high-quality garden buildings continues to grow strong.whether you're looking for the perfect summer house to extend your outdoor living space, or you want a purpose built workshop, garage or just somewhere to keep your lawnmower, spolding and sons will work with you to build your dream garden buildings.

phone: 0502872545

Address: campbell drive 10, chesterfield, united kingdom, 68443

Card Number: 675f2491f9d3ea58f60bcd2

Additional Details




**spolding and sons ltd.33**  
our reputation for manufacturing and installing high-quality garden buildings continues to grow strong.whether you're looking for the perfect summer house to extend your outdoor living space, or you want a purpose built workshop, garage or just somewhere to keep your lawnmower, spolding and sons will work with you to build your dream garden buildings.

phone: 0502872545

Address: campbell drive 10, chesterfield, united kingdom, 68443

Card Number: 6760009a00b4d006b4300a7f

Additional Details



**spolding and sons ltd.11**  
our reputation for manufacturing and installing high-quality garden buildings continues to grow strong.whether you're looking for the perfect summer house to extend your outdoor living space, or you want a purpose built workshop, garage or just somewhere to keep your lawnmower, spolding and sons will work with you to build your dream garden buildings.

phone: 0502872545

Address: campbell drive 10, chesterfield, united kingdom, 68443

Card Number: 676004a8f9d3ea58f60be3a3

Additional Details

Add New Card

Select an option



- Add New Card button – Allows users to add a new card to their library.
- Cards Management Icons
  - Pen-icon – allow users to edit existing card
  - Copy-icon – Allows users to create a new card based on an existing one, saving time in the card creation process.
  - Delete-icon – Allows users to delete a card

# Admin User

Admin users can access the admin screen options by pressing **SANDBOX**.

- All Users – the data grid will present all users in the system
- Options
  - **Search and filter:** Can be applied to each column for more specific results
  - **Display Lines:** Users can select the number of lines displayed per page.
  - **Pagination:** Users can navigate to additional pages if there is more data.

NEXCRMABOUTFAV CARDSMY CARDSSANDBOX

Search

Search

Logout

Users Table

ID	First Name	Middle Name	Last Name	Phone	Email	Image URL	State	Country
650ae759db3813a8...	admin	frann	admin	0541234563	inonmail1@gmail.com	https://cdn.prod.website-files.com/0...	il	israel
653a808d1c7cd80c1...	yehonatann		morvia	0500000000	admin@gmail.com	https://grantland.com/wp-content/u...	il	israel
654967bcb8bcb58...	adminchanged2	ffefeff	defeff1	0589998874	daniel115@hotmail.com	https://cdn.pixabay.com/photo/2016...	not defined	fvd
654967bcb8bcb58...	ori		cdscdcs1	0588888882	daniel115@gmail.com	https://images.unsplash.com/photo...	not defined	dvd
6549794fa8d1eae12...	danieljop(		madi	0504442396	daniel115@hotmail.com	https://canto-wp-media.s3.amazon...	not defined	canada
654986a3a8d1eae1...	danieljh		madi	0504442396	danielmadi115@gmail.com	https://cdn.pixabay.com/photo/2016...	not defined	skotland
6560e62b4f7870b57...	el122222dgdg		vis	0500000000	jeson@email.com	https://cdn.pixabay.com/photo/2016...	not defined	israel
65ba925212eedb1d...	ffff		gggg	0512345567	simon@simon2.com	https://cdn.pixabay.com/photo/2016...	il	israel
65ba948f12eedb1d9...	tamir		benun	0512345567	tamirbenun@gmail.com	https://cdn.pixabay.com/photo/2016...	il	israel
65ba94e30f61e1c5f...	tamir		benun	0512345567	tamirbenun2@gmail.com	https://cdn.pixabay.com/photo/2016...	il	israel

Rows per page: 10 1-10 of 1785

Select an option

- All Cards – present all cards in the system
- Options:
  - **Search and Filter:** Can be applied to each column for more specific results.
  - **Display Lines:** Users can select the number of lines displayed per page.
  - **Pagination:** Users can navigate to additional pages if there is more data.
  - **Ensuring Data Quality:** Admins have the ability to identify and address errors in card image loading and data accuracy.
    - To identify image load errors, select "Image Error" = true.
    - To identify address errors (via Google Maps API verification), select "Address Error" = true

ID	Title	Subtitle	Description	Image Error	Address Error	Number Of Likes	Phone	Email
005b395af9d3...	underwaterd	explore the depths	embark on an unforgettable journe...			63	055-7890123	info@underwateradventures.com
06d35490f9d3...	walter white	hisenberg	the chemist, the one who knocks, h...			43	050120120	water@white.com
00e3e7c700b...	whatcha doin	:)	:)			26	0523871959	asdadasddsoa0@gmail.com
00e3e99900b...	damn	:)	:0			18	0523871959	dekasdasasdasdasddadael...
00e3eaaff9d3...	damn	:)	:0			16	0523871959	sdfsdfjm0@gmail.com



- Admin System Dashboard

- **Tickets Grouped by Likes Count:** This view displays user selections of liked cards. In the example below, the light blue section represents the number of cards with one selection. Clicking the section in the circle will reveal how many cards have one selection (e.g., 35 cards).
- **New Cards by Month:** Users can view the number of new cards created in the system. The selection options below the graph allow the admin to view data for different months.
- **New Users by Month:** Admin users can view how many new users were added to the system each month.
  - Users can select different timelines to see the growth of the user population.
  - Users can filter the new user population by user type (regular user, business user, admin user)

