

SALES REPORT

154.57Jt

Total Revenue

68Rb

Order Quantity

11.44Jt

Total Unit Cost

143.13Jt

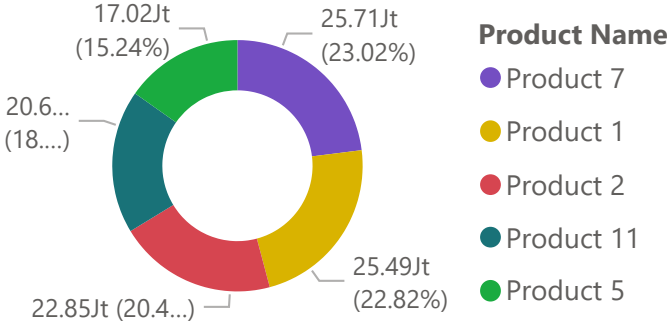
Total Profit

- Channel
- plih semua
  - Distributor
  - Export
  - Wholesale

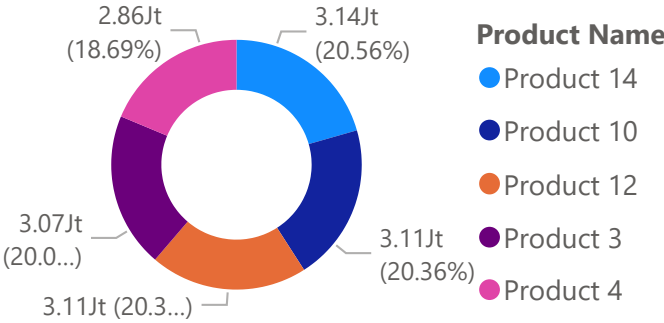
OrderDate

1/1/2017 12/12/2019

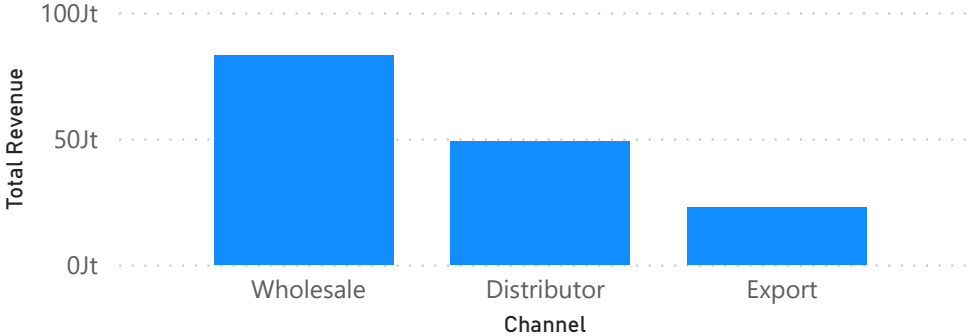
Top 5 Product



Top Below 5 Product



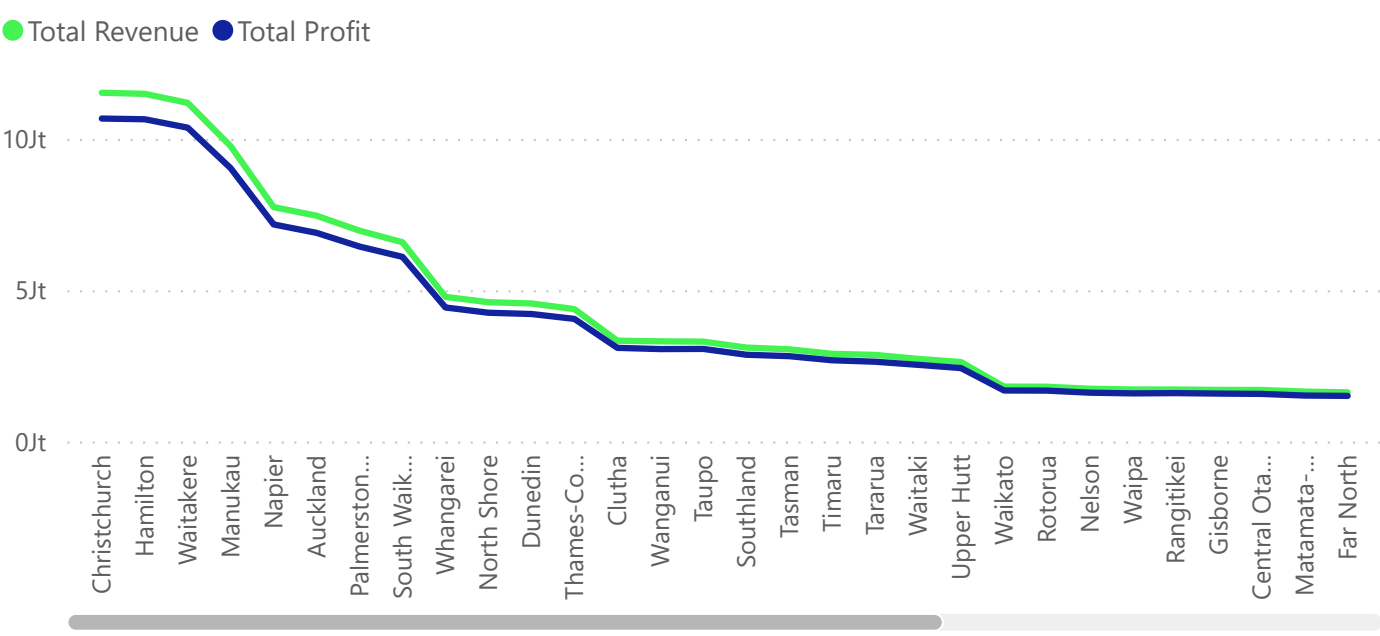
Total Revenue By Channel



Income Statement

OrderNumber	Order Quantity	Total Revenue	Total Profit	GPM
SO - 000118	12	11,818.80	11,424.84	96.7%
SO - 0001376	12	47,275.20	45,699.36	96.7%
SO - 0002647	12	23,637.60	22,849.68	96.7%
SO - 0003119	12	13,346.40	12,901.52	96.7%
SO - 0001150	12	23,878.80	23,082.84	96.7%
SO - 0001568	12	20,341.20	19,663.16	96.7%
SO - 0001816	12	22,110.00	21,373.00	96.7%
SO - 0002461	12	46,230.00	44,689.00	96.7%
SO - 0003454	12	20,100.00	19,430.00	96.7%
SO - 0003656	12	12,703.20	12,279.76	96.7%
SO - 0004394	12	11,979.60	11,580.28	96.7%
SO - 0004968	12	12,944.40	12,512.92	96.7%
SO - 0005039	12	46,551.60	44,999.88	96.7%
SO - 0005145	12	29,908.80	28,911.84	96.7%

Revenue & Profit By City



SALES REPORT

Tahun

▼

Semua

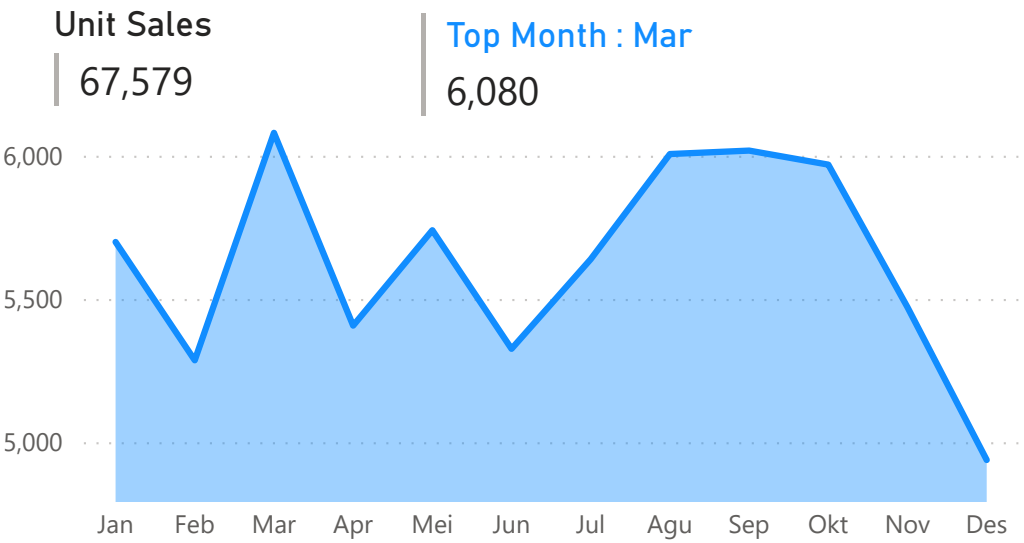
▼

Bulan

▼

Semua

▼



Order Quantity oleh City dan City

