

# Supplier Scorecard Q1 2025

SterLing Fintech Solutions

Supplier Name

CoreHire Solutions

85

out of 100 points

Rank 1 out of 5 Suppliers


## Activity Snapshot

Total Job Postings	55
Total Job Positions	75
Position Responses	69
Total Starts	12
Failure to Starts	1
Total Finishes	4
Successful Finishes	2
Active Headcount	8

## Total Spend (Bill Rate)

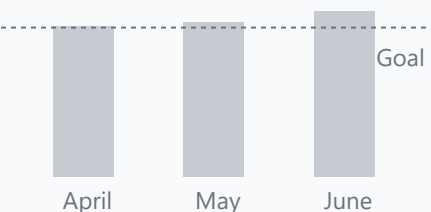
\$470,432

## Response Rate (Postings)




95%

15 of 15 points | 2 of 5 rank(s)

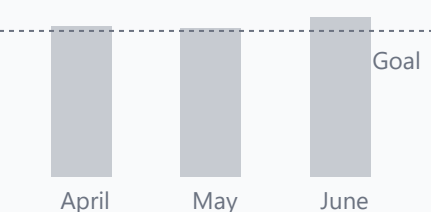


## Response Rate (Positions)



92%

15 of 15 points | 3 of 5 rank(s)




## Successful Finish %




50%

8 of 15 points | 2 of 5 rank(s)




## Failure to Start %



8%

15 of 15 points | 2 of 5 rank(s)

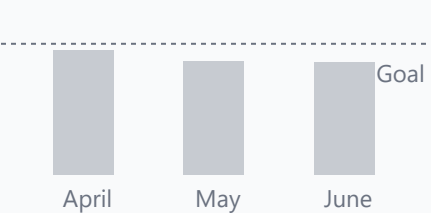


## Submission to Start %



11%

8 of 15 points | 1 of 5 rank(s)

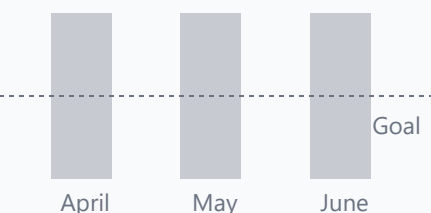


## % of Starts At/Below Max Rate




100%

5 of 5 points | 1 of 5 rank(s)

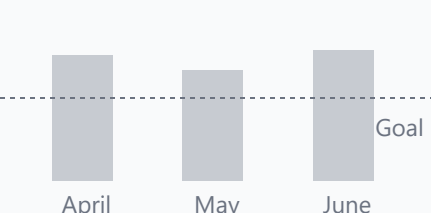


## Starts (Marketshare)



22%

15 of 15 points | 1 of 5 rank(s)

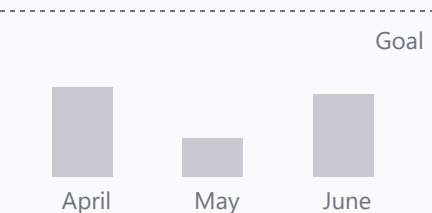


## First Response Time



1.77

5 of 5 points | 3 of 5 rank(s)



# Supplier Scorecard Q1 2025

SterLing Fintech Solutions

Supplier Name

NextGen Recruiters

# 78

out of 100 points

Rank 3 out of 5 Suppliers


## Activity Snapshot

Total Job Postings	55
Total Job Positions	75
Position Responses	71
Total Starts	12
Failure to Starts	6
Total Finishes	5
Successful Finishes	3
Active Headcount	7

## Total Spend (Bill Rate)

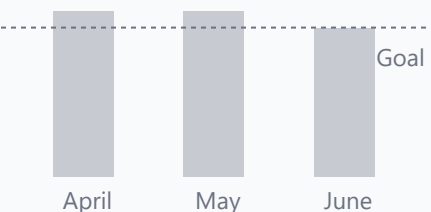
\$603,493

## Response Rate (Postings)




# 96%

15 of 15 points | 1 of 5 rank(s)

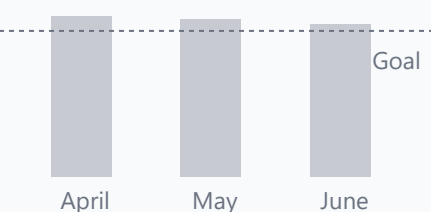


## Response Rate (Positions)




# 95%

15 of 15 points | 2 of 5 rank(s)




## Successful Finish %




# 60%

15 of 15 points | 1 of 5 rank(s)

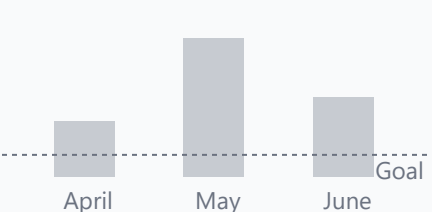


## Failure to Start %



# 33%

0 of 15 points | 4 of 5 rank(s)

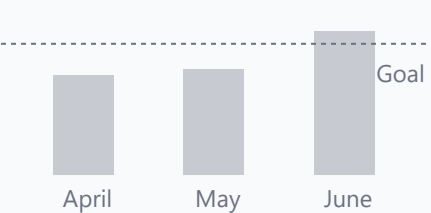


## Submittal to Start %



# 11%

8 of 15 points | 2 of 5 rank(s)

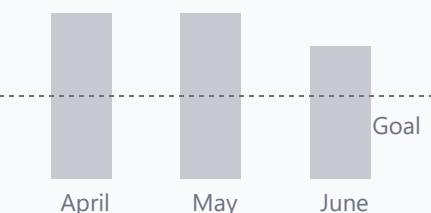


## % of Starts At/Below Max Rate



# 92%

5 of 5 points | 2 of 5 rank(s)

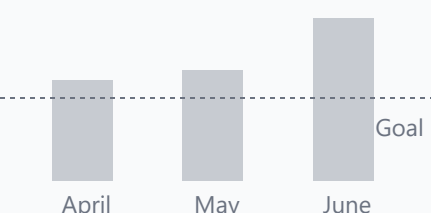


## Starts (Marketshare)



# 22%

15 of 15 points | 1 of 5 rank(s)

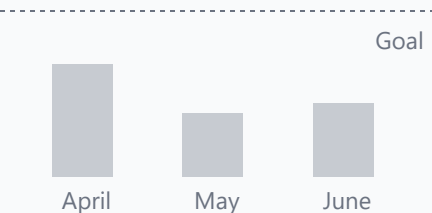


## First Response Time



# 2.08

5 of 5 points | 2 of 5 rank(s)



# Supplier Scorecard Q1 2025

SterLing Fintech Solutions

Supplier Name

Allianz Talent

55

out of 100 points

Rank 5 out of 5 Suppliers


## Activity Snapshot

Total Job Postings	55
Total Job Positions	75
Position Responses	65
Total Starts	10
Failure to Starts	2
Total Finishes	2
Successful Finishes	0
Active Headcount	8

## Total Spend (Bill Rate)

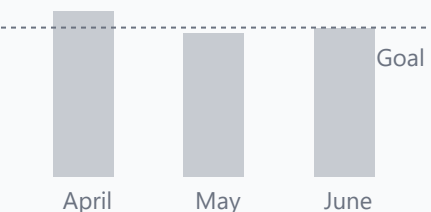
\$429,787

## Response Rate (Postings)



93%

15 of 15 points | 3 of 5 rank(s)

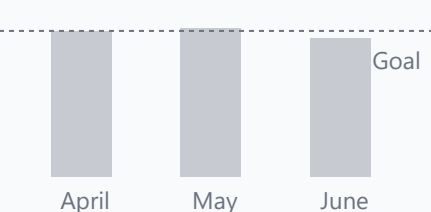


## Response Rate (Positions)



87%

8 of 15 points | 5 of 5 rank(s)

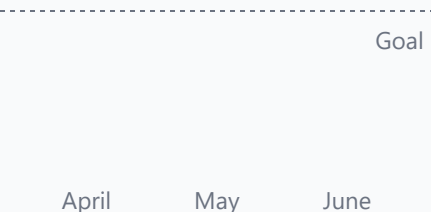


## Successful Finish %




0%

0 of 15 points | 3 of 5 rank(s)

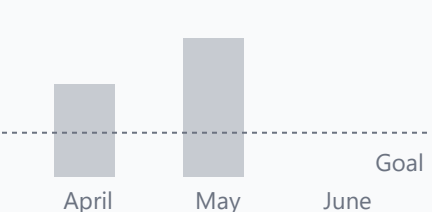


## Failure to Start %



17%

0 of 15 points | 3 of 5 rank(s)

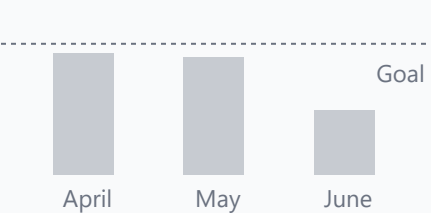


## Submission to Start %




9%

8 of 15 points | 4 of 5 rank(s)

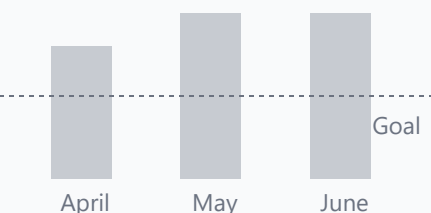


## % of Starts At/Below Max Rate



90%

5 of 5 points | 3 of 5 rank(s)

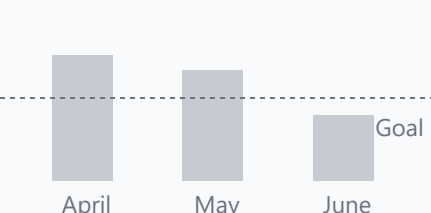


## Starts (Marketshare)



19%

15 of 15 points | 3 of 5 rank(s)



## First Response Time



1.90

5 of 5 points | 5 of 5 rank(s)

