



Formação Power BI Analyst

Desafio de Projeto da DIO

Sales Report

Selecione a Data

01/09/2013

16/07/2014



76,70 Mi

Total de Vendas

744,35 Mil

Unidades Vendidas

6,29 Mi

Soma de Discounts

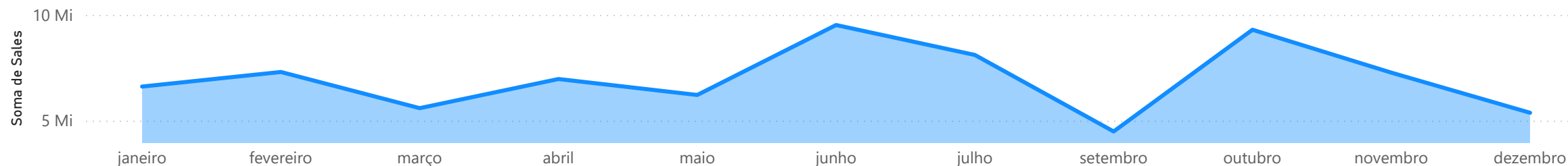
6,29 Mi

Soma de Discounts

66,04 Mi

Soma de COGS

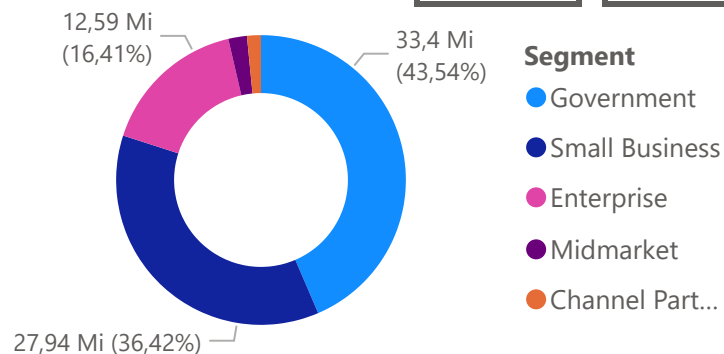
Soma de Sales por Mês



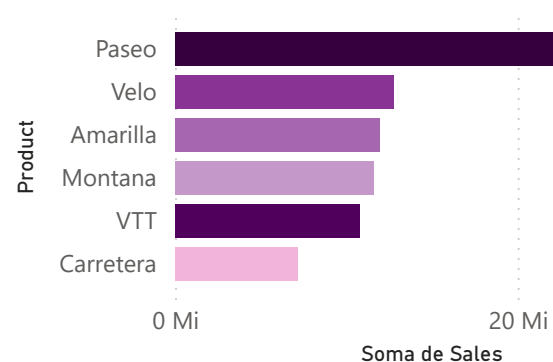
Sales x Segmento - Donut

Bar Chart

Donut Chart




Sales x Produto



Sales x Country

Tremap Chart

Map Chart





Report de Lucro Detalhado

2013

2014

Ano

Country

2014

Soma de Profit
16.893.702,26

2013

3.878.464,51

2014

13.015.237,75

Canada
2.725.557,11

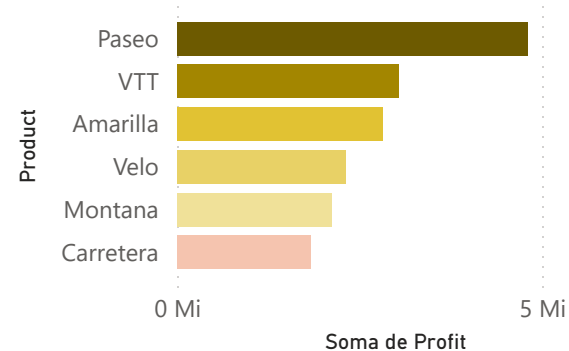
France
2.969.688,61

Germany
2.562.169,35


Mexico
2.314.852,85

United States of /
2.442.969,84

Soma de Profit por Product



Soma de Profit por Segment



Soma de Profit por Trimestre

● Aumentar ● Diminuir ● Total

