

# Credit Card Transaction Report

Revenue

55M

Amount

45M

T\_Count

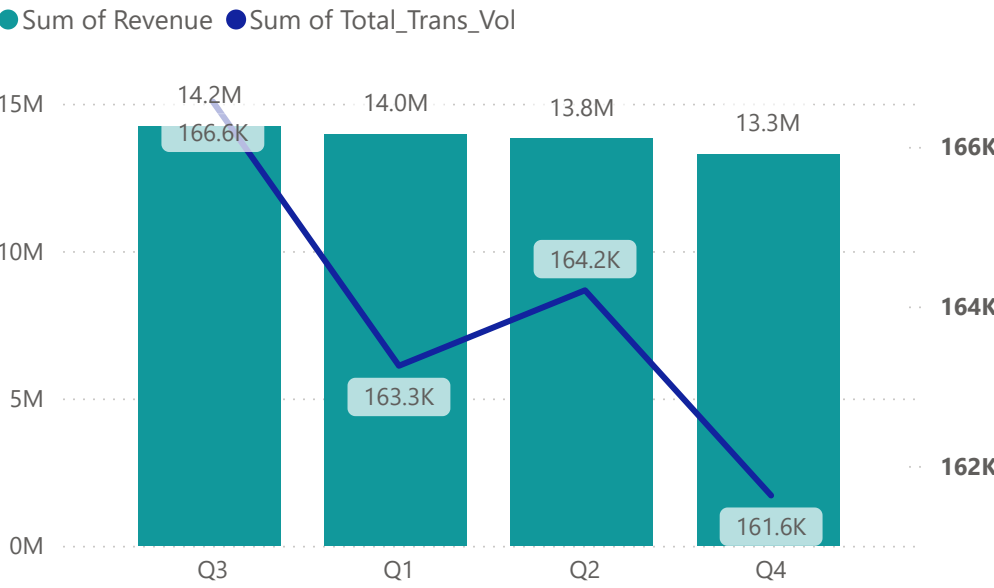
656K

T\_Interest

7.84M

Card_Category	Sum of Revenue	Sum of Total_Trans_Amt	Sum of Interest_Earned
Blue	46139398	36957875	64,95,887.74
Gold	2454072	2024078	3,73,784.16
Platinum	1135608	953314	1,61,629.05
Silver	5586332	4586746	8,12,081.28
Total	55315410	44522013	78,43,382.23

Sum of Revenue and Sum of Total\_Trans\_Vol by Qtr



Average of Client\_Num by Qtr

Q4

Q3

Q2

Q1

Week\_Start\_Date

All

Count of Client\_Num by INCOMEgroup

low

mid

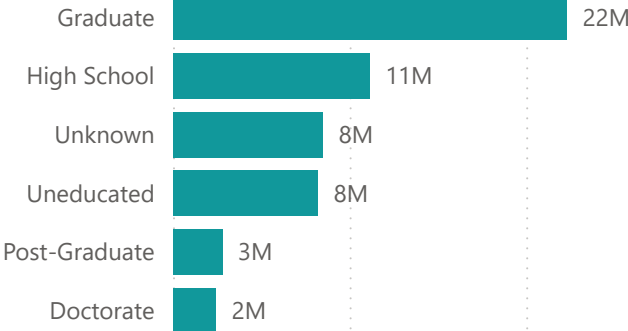
high

Count of Client\_Num by Gender

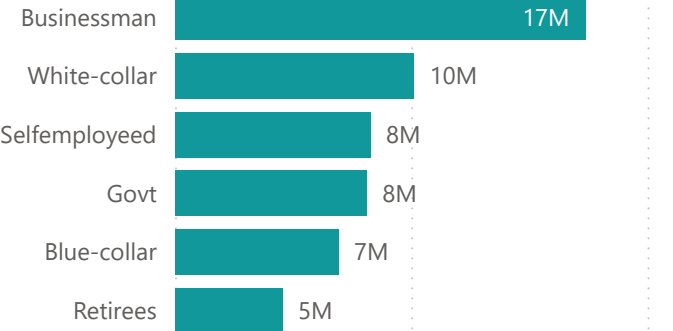
F

M

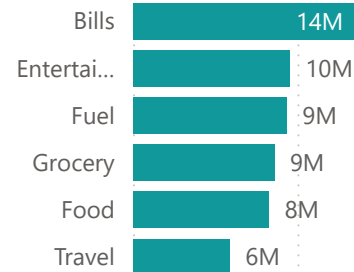
Revenue by Expenditure Type



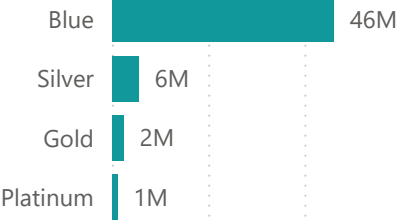
Revenue by Expenditure Type



Revenue by Expenditure Type



Revenue by Expenditure Type



Revenue by Expenditure Type

