

Credit Card Customer Report

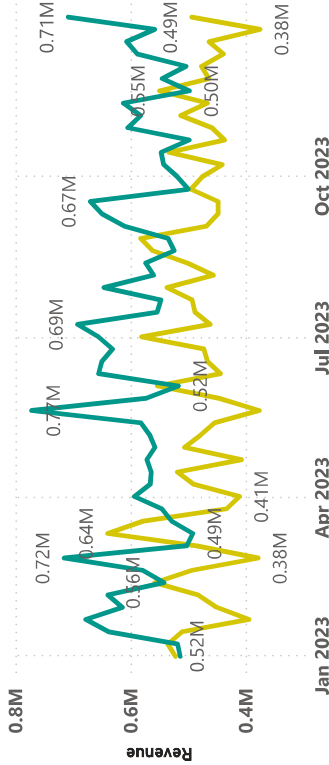
Total Revenue
57M

Total Interest
8M

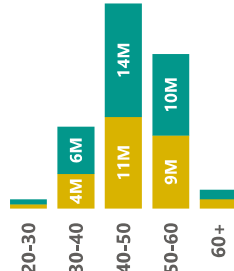
Total Income
588M

CSS
3.19

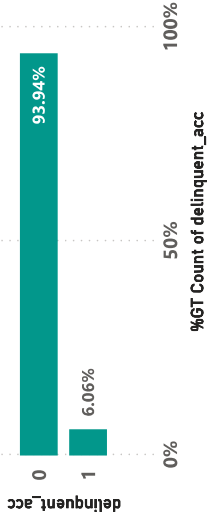
Revenue vs Gender



Age Group



Percentage of Delinquent Account



week_start_date

All

M

F

Low

Med

High

Gold

Silver

Blue

Platinum

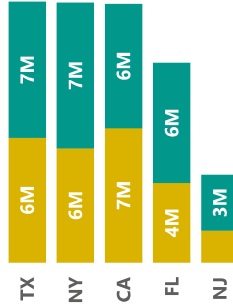
Swipe

Online

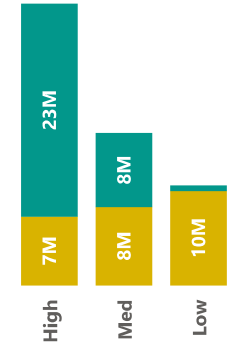
Chip

customer_job	Sum of Revenue	Sum of total_trans_amt	Sum of income
Blue-collar	7040606	5602930	73516911
Businessman	17697472	14538883	190350431
Govt	8335534	6701573	90834727
Retirees	4617448	3689646	49619308
Selfemployed	8542826	6640301	77659931
...
Total	56517011	45533021	587599783

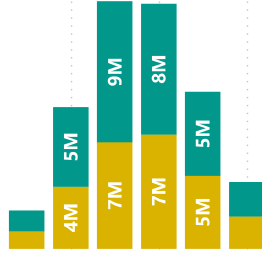
Top 5 States



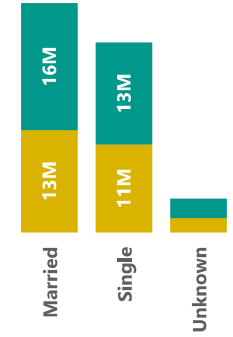
Salary Group



Dependent Count



Marital Status



Education Level

