

Financial Dashboard By Shreekant Dhokrat

Years

2019

2020

127.41M

Total Revenue

39.04K

Avg Revenue

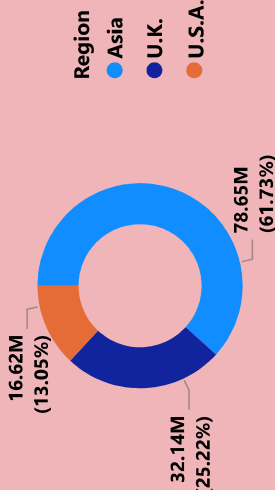
3264

Total Countries

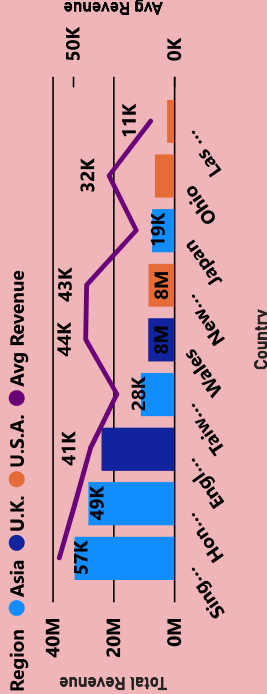
3264

Total Transaction

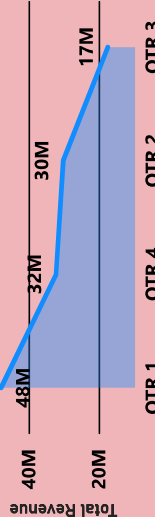
Total Revenue by Region



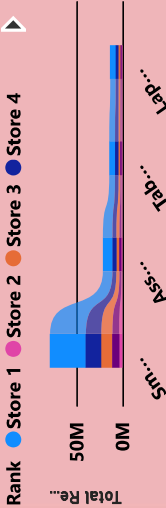
Total Revenue and Avg Revenue by Country and Region



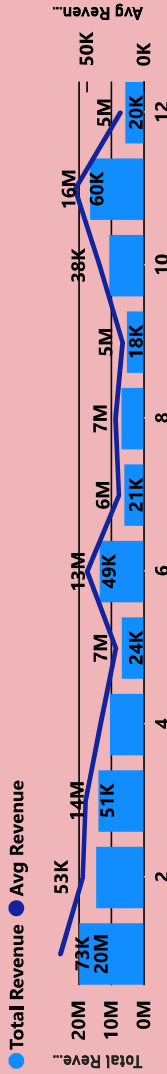
Total Revenue by Quarter




Total Revenue by Products and Rank



Total Revenue and Avg Revenue by Month



Total Revenue by Store



Sales Reps

Sales Reps	Total Transaction	Total Revenue
Aaron C.	192	2,163,330.71
Andrew T.	192	20,920,686.97
Bryan K.	192	8,273,187.89
Claire P.	192	6,930,946.28
Dennis C.	192	8,649,488.06
Edson L.	192	3,453,300.71
Emma J.	192	2,200,990.77
George C.	192	6,147,842.04
Jansen B.	192	13,743,773.06
Jason W.	192	8,313,976.45
Louis N.	192	19,008,610.84
Michelle L.	192	3,384,749.78
Simon W.	192	3,112,132.04
Total	3264	127,414,058.93