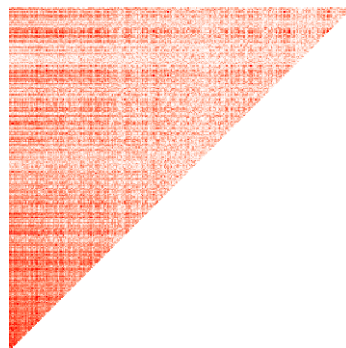
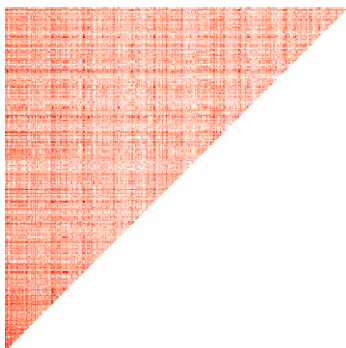


# INH-M9 topology comparison

Reference

Query

Correlation



Cor

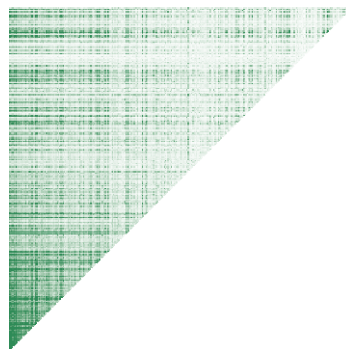

0.6

0.4

0.2

0.0

Network edge weight



TOM

0.05

0.04

0.03

0.02

0.01

0.00

