

# Credit Card Transaction Report

Revenue

55M

Amount

45M

Interest

7.8M

Count

656K

Card_Category	Sum of Revenue	Sum of Total_Trans_Amt	Sum of Interest_Earned
Blue	4,61,39,398	36957875	64,95,888
Gold	24,54,072	2024078	3,73,784
Platinum	11,35,608	953314	1,61,629
Silver	55,86,332	4586746	8,12,081
Total	5,53,15,410	44522013	78,43,382

4

3

2

1

F

M

Week\_Start\_Date

All

Silver

Blue

Gold

Platinum

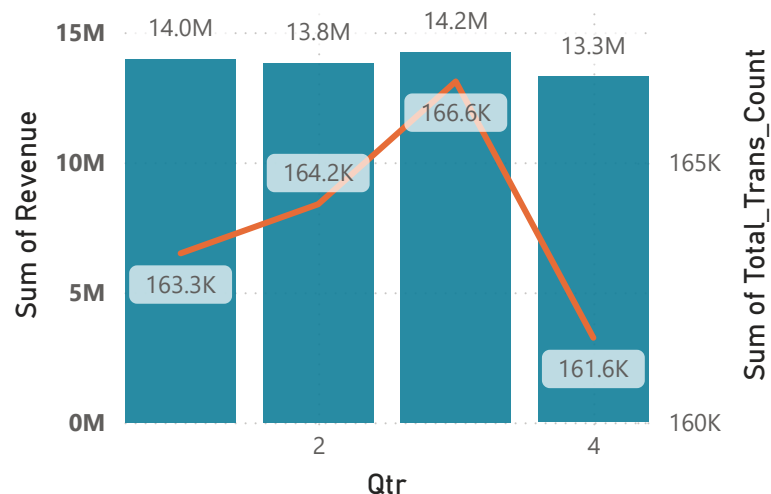
Middle

Low

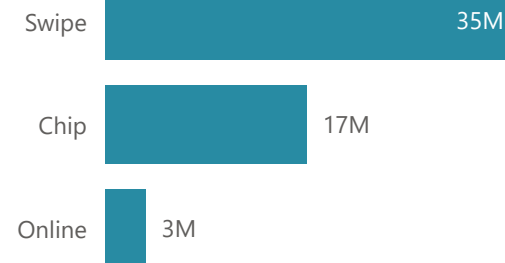
High

## QTR Revenue and total trans count

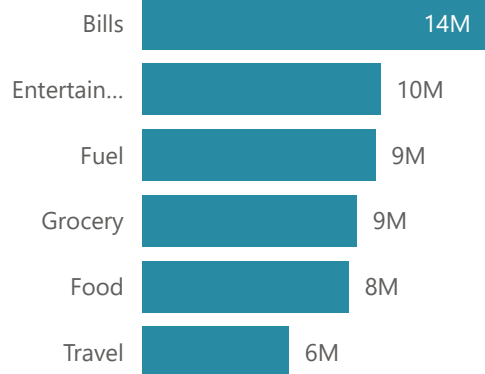
Sum of Revenue Sum of Total\_Trans\_Count



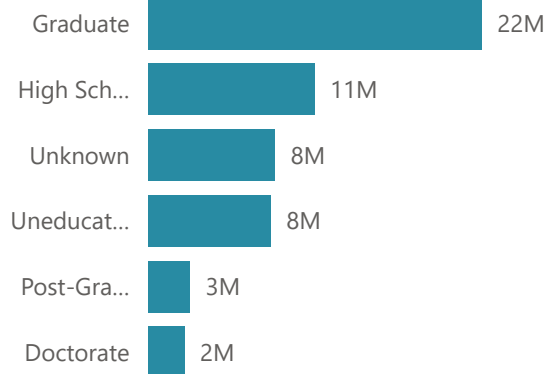
## Revenue by Transaction Type



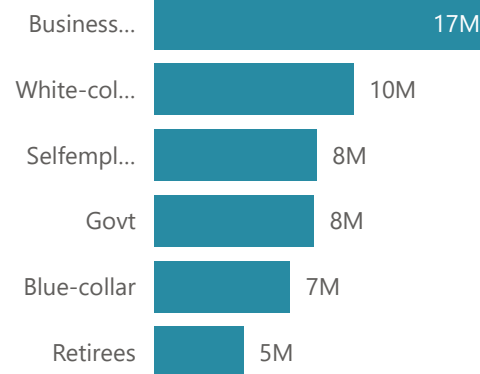
## Revenue by Expenditure type



## Revenue by Education Level



## Revenue by Customer\_Job



## Revenue by Card Category

