

Filters

VendorID



Payment Type



Rate Code



Trip Distance



0



184.4

Summary

Total Revenue
1.6M

Record Count
100.0K

Average Trip Distance
3.0

Average Fare Amount
13.3

Average Tip amount
1.9

Summary



rate_code_name

- Negotiated fare
- Newark
- Standard rate
- Nassau or Westchester
- JFK
- Group ride

Uber Data Analysis

☒ Payment Type Record Count

<input checked="" type="checkbox"/> Credit card	66.5K
<input checked="" type="checkbox"/> Cash	33.2K
<input checked="" type="checkbox"/> No charge	173
<input checked="" type="checkbox"/> Dispute	76


Total Record count
100.0K

Total Amount
1.6M

Average Tip Amount
1.9

Average Trip Distance
3.0

Filter By Trip Distance



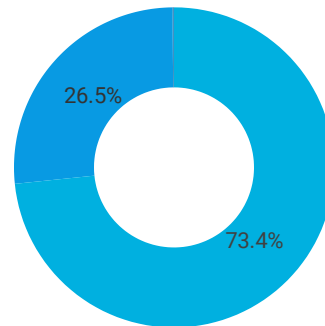
All

Credit card

Cash

No

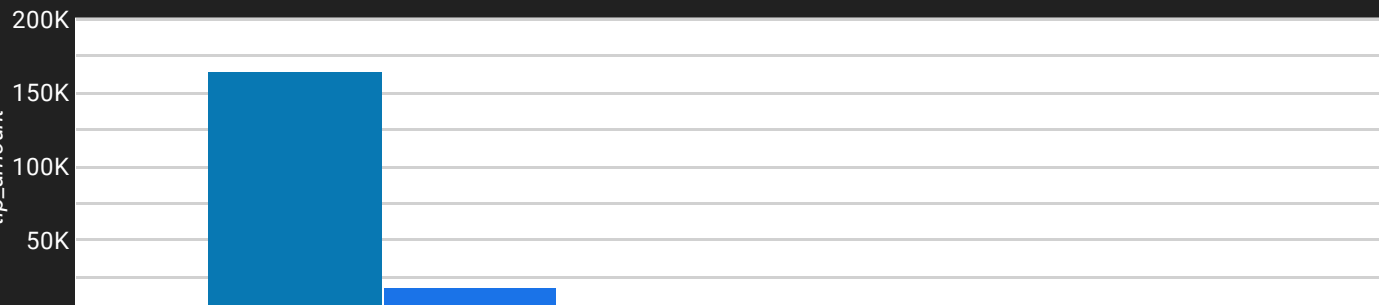
☐ Credit card ☐ Cash ☐ No charge ☐ Dispute



Average Tip Amount
1.9

Average Passenger Count
1.9

☐ Standard rate ☐ JFK ☐ Newark ☐ Negotiated fare ☐ Nassau or Westch... ☐ Group ride



☐ Standard rate ☐ JFK ☐ Newark ☐ Negotiated fare ☐ Nassau or Westchester ☐ Group ride

