

FILTER PANEL

Outlet Location Type

All

Outlet Size

All

Item Type

All

\$1M

TOTAL SALES



141

AVG SALES



8523

NO. OF ITEMS



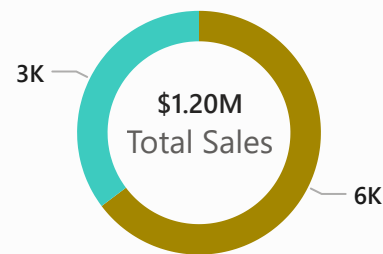
3.9

AVG. RATING



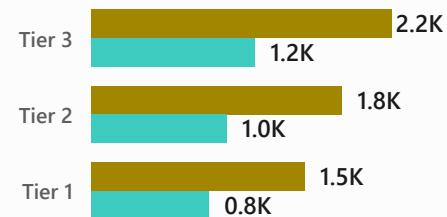
FAT CONTENT

Low Fat Regular

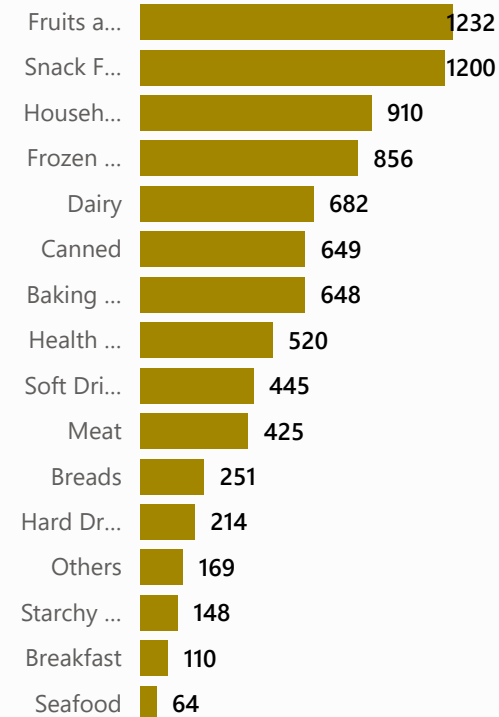


FAT by OUTLET

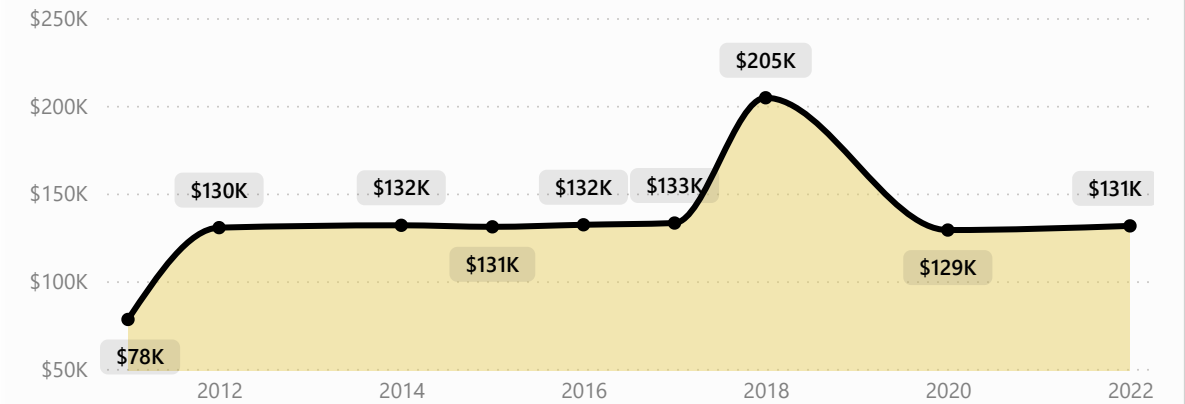
Low Fat Regular



ITEM TYPE

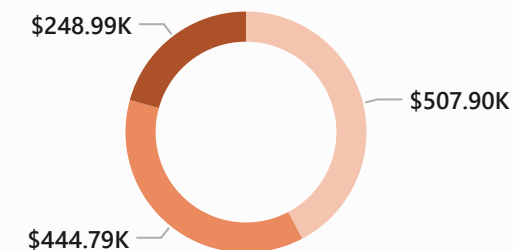


OUTLET ESTABLISHMENT

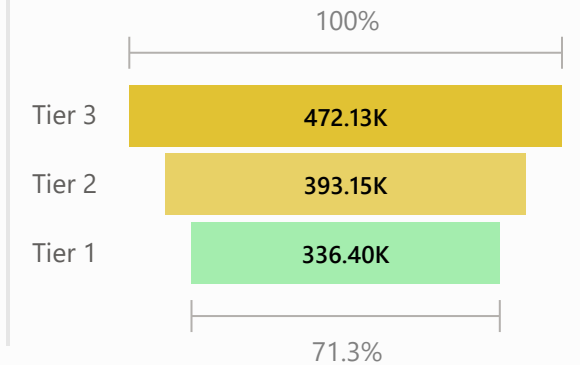


OUTLET SIZE

Medium Small High



OUTLET LOCATION



OUTLET TYPE

Outlet Type	Total Sales	No. of items	Avg Sales	Avg. Rating	Item Visibility
Grocery Store	\$0.15M	1083	140	4	0.10
Supermarket Type1	\$0.79M	5577	141	4	0.06
Supermarket Type2	\$0.13M	928	142	4	0.06
Supermarket Type3	\$0.13M	935	140	4	0.06