

Page 1

Count of Ship Mode and Sum of Profit by Ship Mode



Page 3

Count of Order ID by State



Data

Search

- ☐ Date Hierar...
 - ☐ Year
 - ☐ Quarter
 - ☐ Month
 - ☐ Day
- ☐ Order ID
- ☐ Postal Code
- ☐ Product ID
- ☐ Product Name
- ☐ Profit
- ☐ Quantity
- ☐ Region
- ☐ Row ID
- ☐ Sales
- ☐ Segment
- ☒ Ship Date
- ☐ Ship Mode
- ☐ State
- ☐ Sub-Category

Page 1

Page 2 ^x

Page 3

Page 4

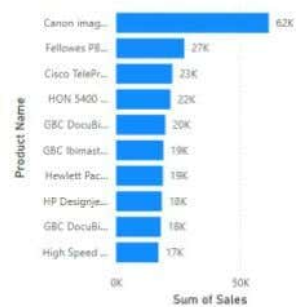
Page 5

+

69%

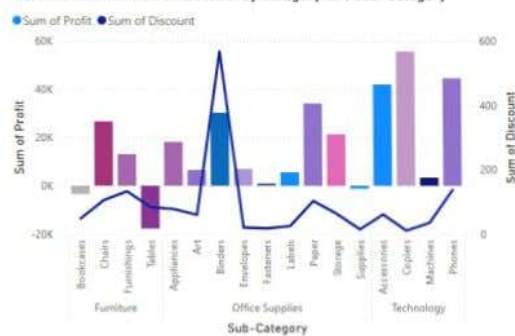
Page 2

Sum of Sales by Product Name



Page 4

Sum of Profit and Sum of Discount by Category and Sub-Category



Filters

Data

Search

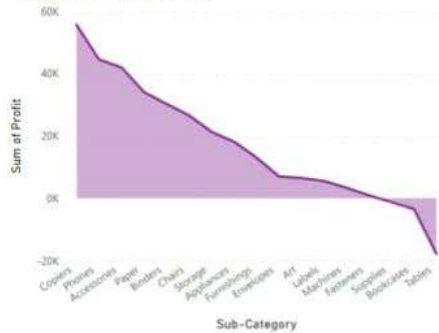
- ☐ Date Hierar...
- ☐ Year
- ☐ Quarter
- ☐ Month
- ☐ Day
- ☐ Order ID
- ☐ Postal Code
- ☐ Product ID
- ☐ Product Name
- ☐ Profit
- ☐ Quantity
- ☐ Region
- ☐ Row ID
- ☐ Sales
- ☐ Segment
- ☒ Ship Date
- ☐ Ship Mode
- ☐ State
- ☐ Sub-Category

Page 3

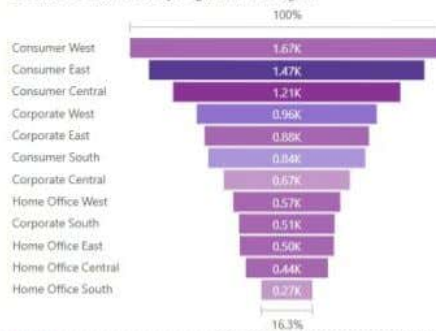
Page 5

Segment	Central	East	South	West	Total
Consumer	2,52,031.43	3,50,908.17	1,95,580.97	3,62,880.77	11,61,401.35
Corporate	1,57,995.81	2,00,409.35	1,21,885.93	2,25,855.27	7,06,146.37
Home Office	91,212.64	1,27,463.73	74,255.00	1,36,721.78	4,29,653.15
Total	5,01,239.89	6,78,781.24	3,91,721.91	7,25,457.82	22,97,200.86

Sum of Profit by Sub-Category



Count of Customer ID by Segment and Region



Data

Search

☐ Date Hierar...

☐ Year

☐ Quarter

☐ Month

☐ Day

☐ Order ID

☐ Postal Code

☐ Product ID

☐ Product Name

☐ Profit

☐ Quantity

☐ Region

☐ Row ID

☐ Sales

☐ Segment

☐ Ship Date

☐ Ship Mode

☐ State

☐ Sub-Category

Page 1

Page 2

Page 3

Page 4

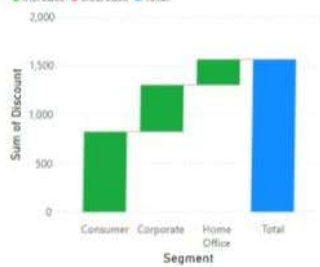
Page 5

+

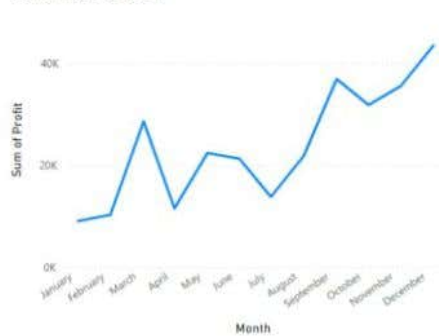
Page 4

Sum of Discount by Segment

● Increase ● Decrease ● Total



Sum of Profit by Month



Filters

Data

Search

- ☐ Date Hierar...
- ☐ Year
- ☐ Quarter
- ☐ Month
- ☐ Day
- ☐ Order ID
- ☐ Postal Code
- ☐ Product ID
- ☐ Product Name
- ☐ Profit
- ☐ Quantity
- ☐ Region
- ☐ Row ID
- ☐ Sales
- ☐ Segment
- ☒ Ship Date
- ☐ Ship Mode
- ☐ State
- ☐ Sub-Category