





ការប្រៀបធៀប




ជំជាង




តូចជាង




តូចជាងគេ



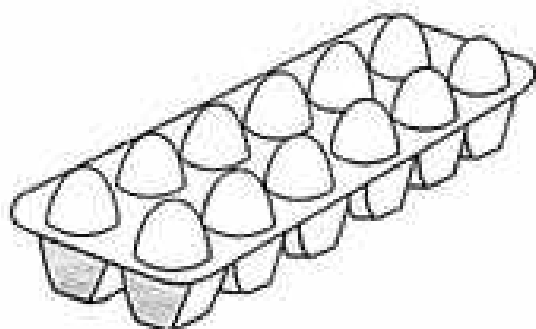
ច្រើនជាង



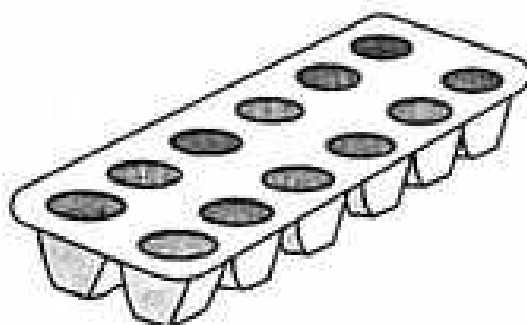
តិចជាង



តិចជាងគេ



មាន



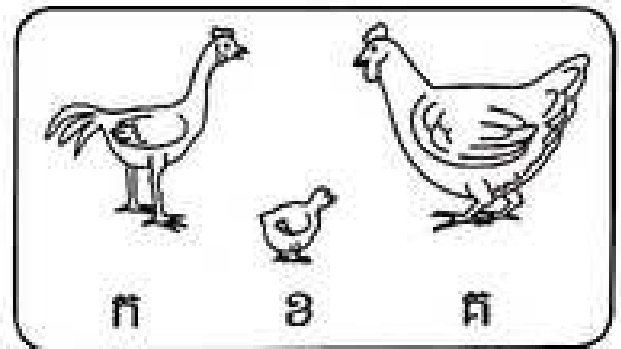

គ្មាន



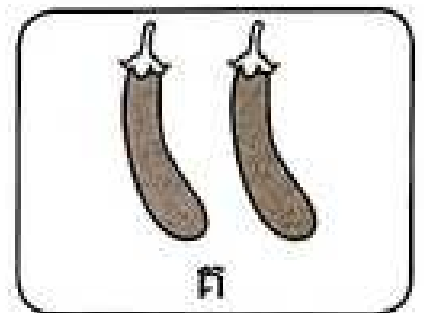

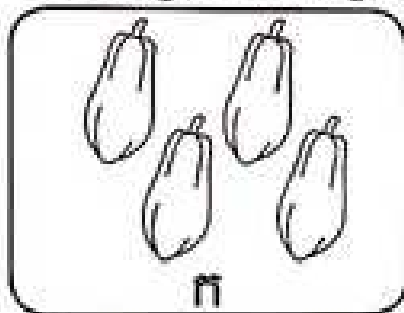
# លំហាត់

## ចូរវង់ចម្លើយ

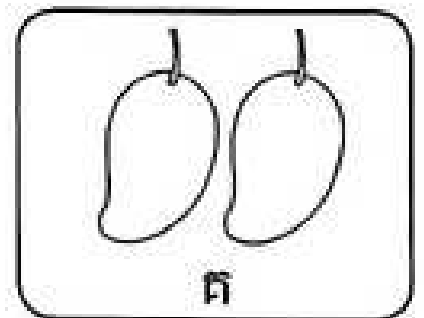

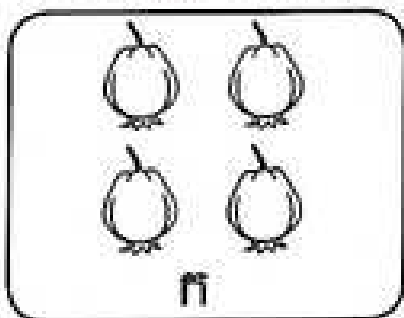
១. តើរូបណាដ៏ជាងគេ?




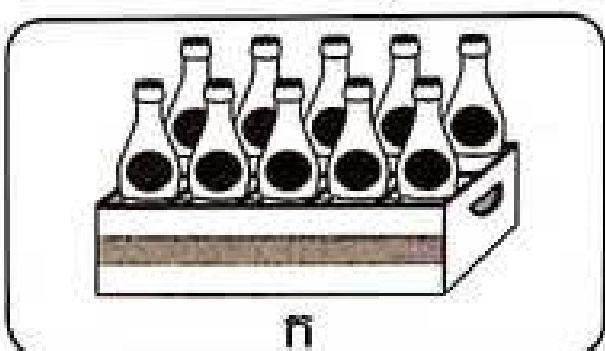
២. តើរូបណាច្រើនជាងគេ?



៣. តើរូបណាតិចជាងគេ?

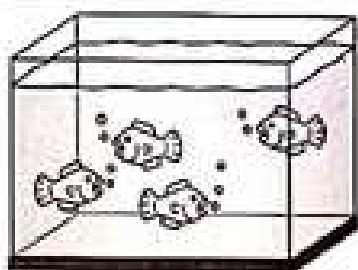


៤. តើកេសណាគ្មានដប?

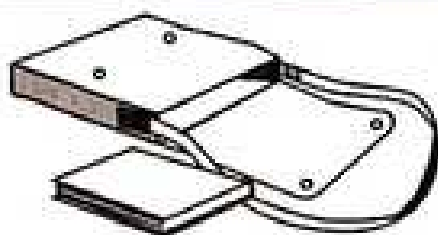




ក្នុង ក្រៅ



ត្រីនៅក្នុងកែវ



សៀវភៅនៅខាងក្រៅកាបូប



ឆ្វេង កណ្តាល ស្តាំ



ឆ្វេង



កណ្តាល



ស្តាំ



មុខ ក្រោយ



នៅខាងមុខ

នៅខាង  
ក្រោយ



ឈានទៅមុខ



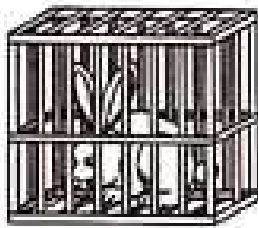
ឈានថយ  
ក្រោយ



# លំហាត់

## ចូររង់ចម្លើយ

### ១. តើរូបណានៅក្នុង?



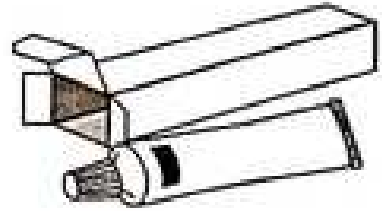
ក



ខ



ក




ខ

### ២. តើរូបណានៅក្រៅ?



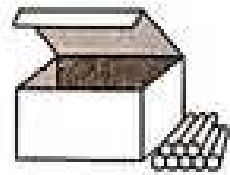
ក



ខ



ក



ខ

### ៣. តើរូបណានៅខាងក្នុង?



ក



ខ

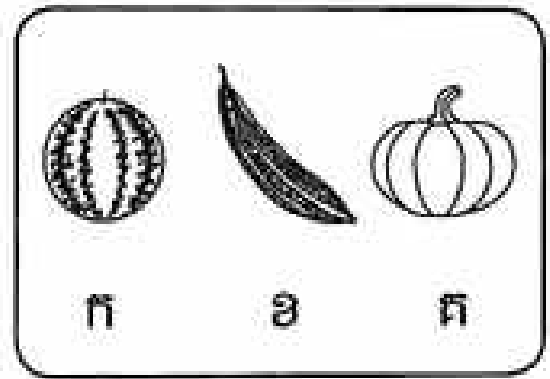



ក


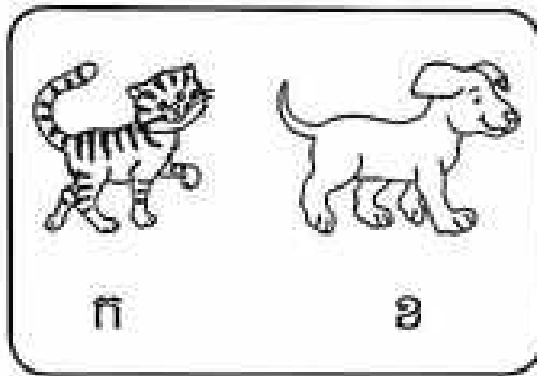


ខ


៤. តើរូបណានៅកណ្តាល?



៥. តើរូបណានៅមុខ?



៦. ចូរពិនិត្យរូបរួចឆ្លើយសំណួរ



ក. តើ  នេះបត់ទៅខាងណា?

ខ. តើ  នេះបត់ទៅខាងណា?








គ. តើបូជាជិះកង់នៅខាងណាសុខ? ហើយសុខជិះកង់នៅខាងណាបូជា?




# ចំនួន ១ ដល់ ៥




ចំនួន ១ ២ ៣




១




២




៣



៣




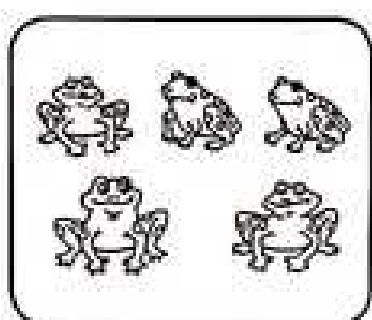


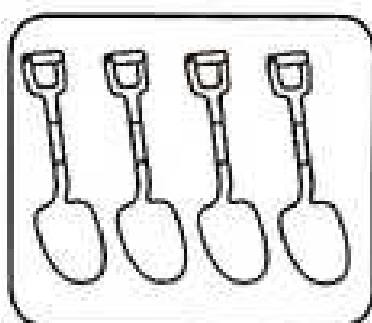
២










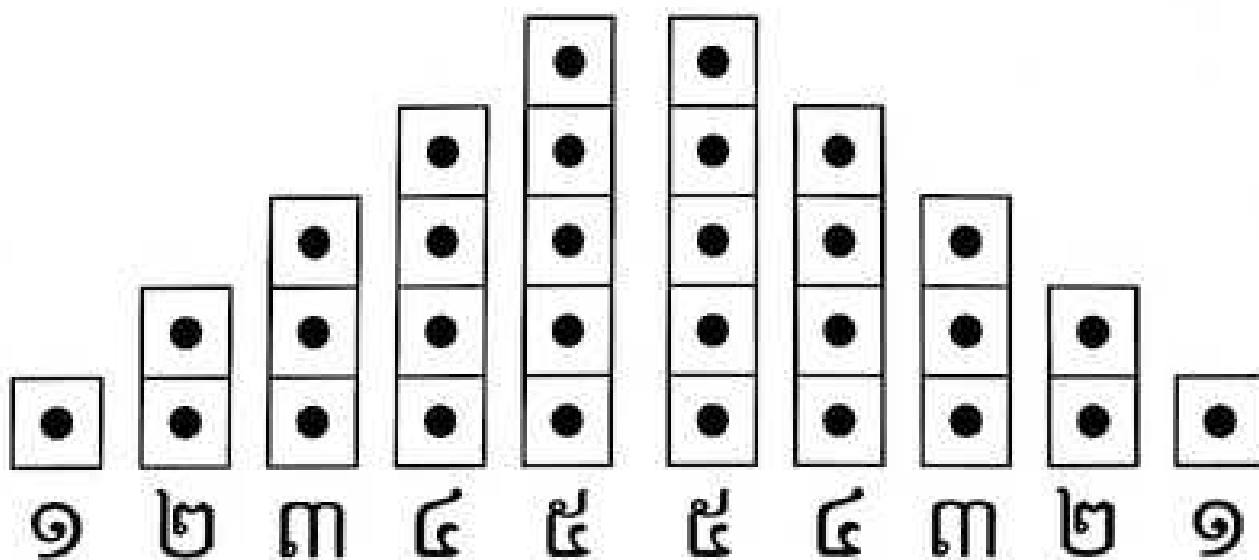
១



# បំនួន ៤ ៥



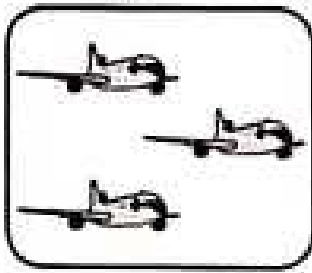
|   |   |   |  |   |
|---|---|---|--|---|
|  |  |  |  |  |
|   |   |   |  |  |
| ១   | ២   | ៣   | ៤  | ៥   |






# លំហាត់


## ១. ចូររង់ចំនួន




១ ២ ៣



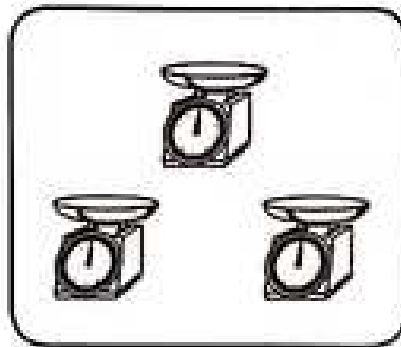
១ ២ ៣



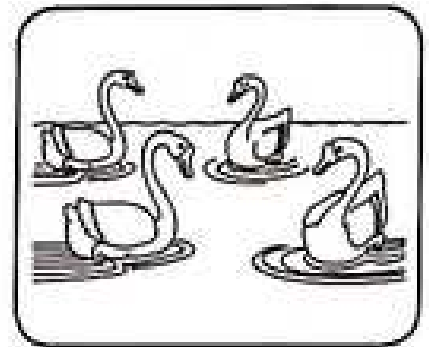
១ ២ ៣



១ ២ ៣ ៤ ៥



១ ២ ៣ ៤ ៥




១ ២ ៣ ៤ ៥

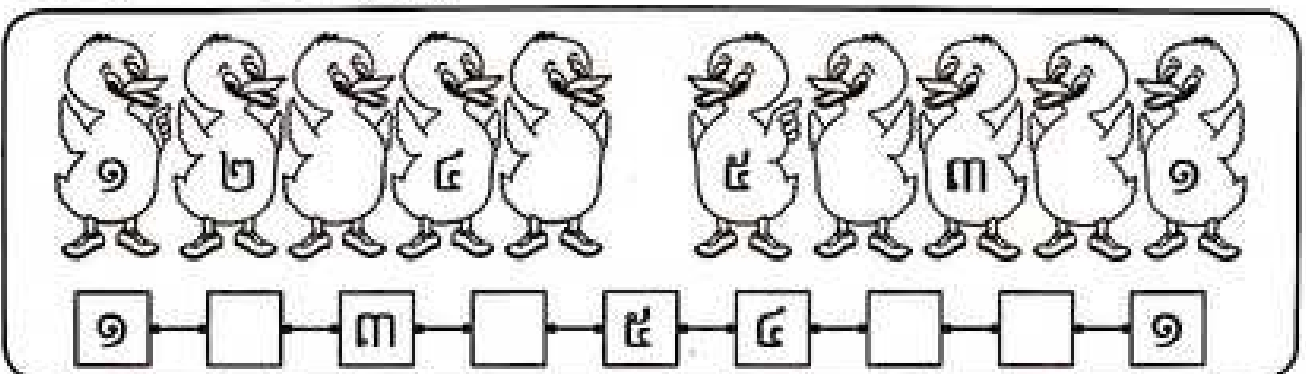
## ២. ចូរសរសេរចំនួន



១













## ៣. ចូរបំពេញចំនួនរួចអាន

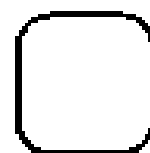

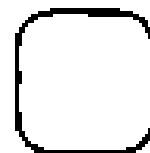








៤. ចូររៀន

|   |   |   |  |   |
|---|---|---|--|---|
|  |  |  |  |  |
|  |  |  |  |  |
| ៤   | ១   | ៣   | ៥  | ២   |

៥. ចូរសរសេរចំនួនតាមរូបខាងក្រោមនេះ


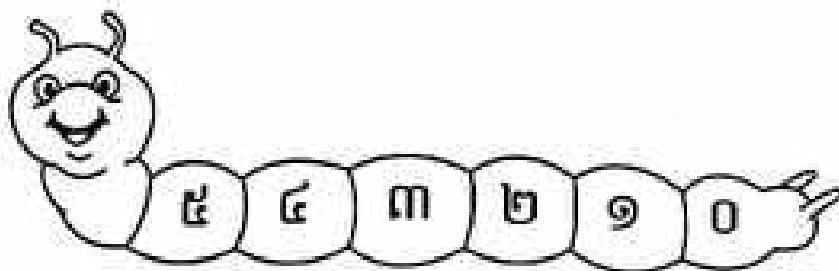
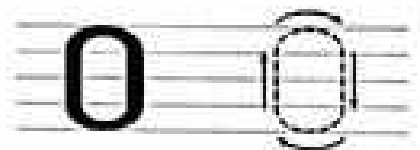
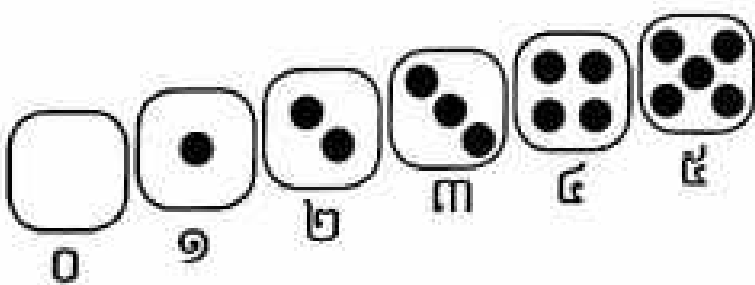

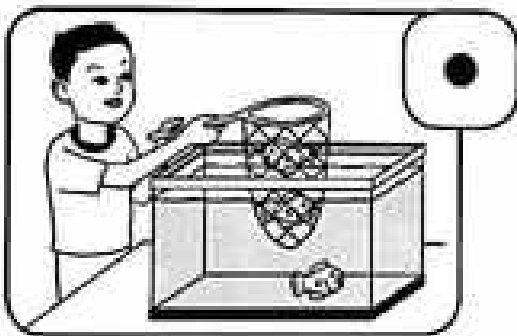

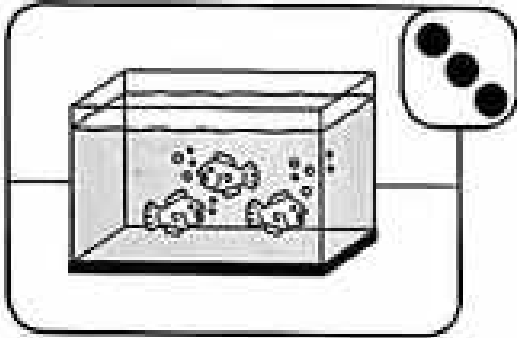




# ចំនួន ០ ដល់ ១០

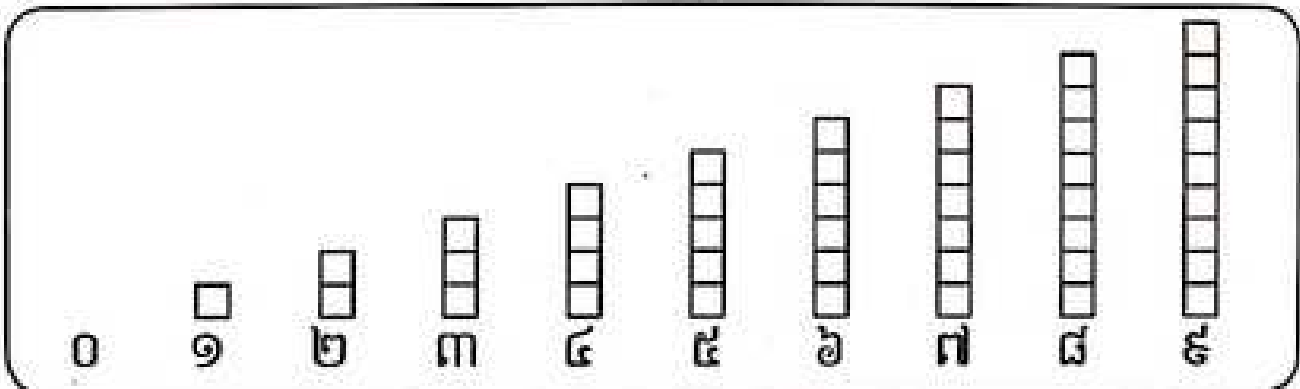

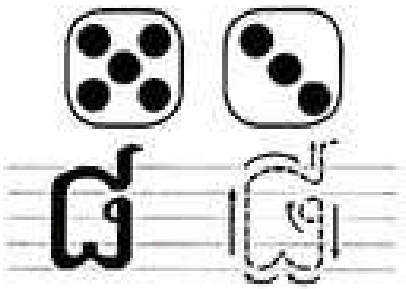
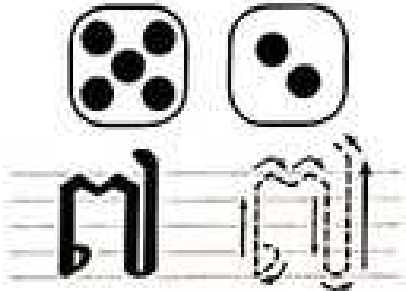

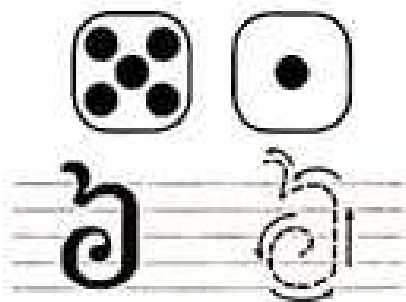



ចំនួន ០





# បំនួន ៦ ៧ ៨ នឹង ៩





# លំហាត់

១. ចូរសរសេរចំនួនក្នុង

|   |  |  |
|---|--|--|
|   |  |  |
| <div style="display: flex; justify-content: space-around;"> <div style="text-align: center;">៥</div> <div style="text-align: center;">១</div> </div> <div style="text-align: center;">៦</div> | <div style="display: flex; justify-content: space-around;"> <div style="text-align: center;"><input type="text"/></div> <div style="text-align: center;"><input type="text"/></div> </div> <div style="text-align: center;"><input type="text"/></div> | <div style="display: flex; justify-content: space-around;"> <div style="text-align: center;"><input type="text"/></div> <div style="text-align: center;"><input type="text"/></div> </div> <div style="text-align: center;"><input type="text"/></div> |

២. ចូររង់ចំនួន

|  |  |  |
|--|--|--|
|  |  |  |
|--|--|--|

៧ ៨ ៩

៦ ៧ ៨

៧ ៨ ៩

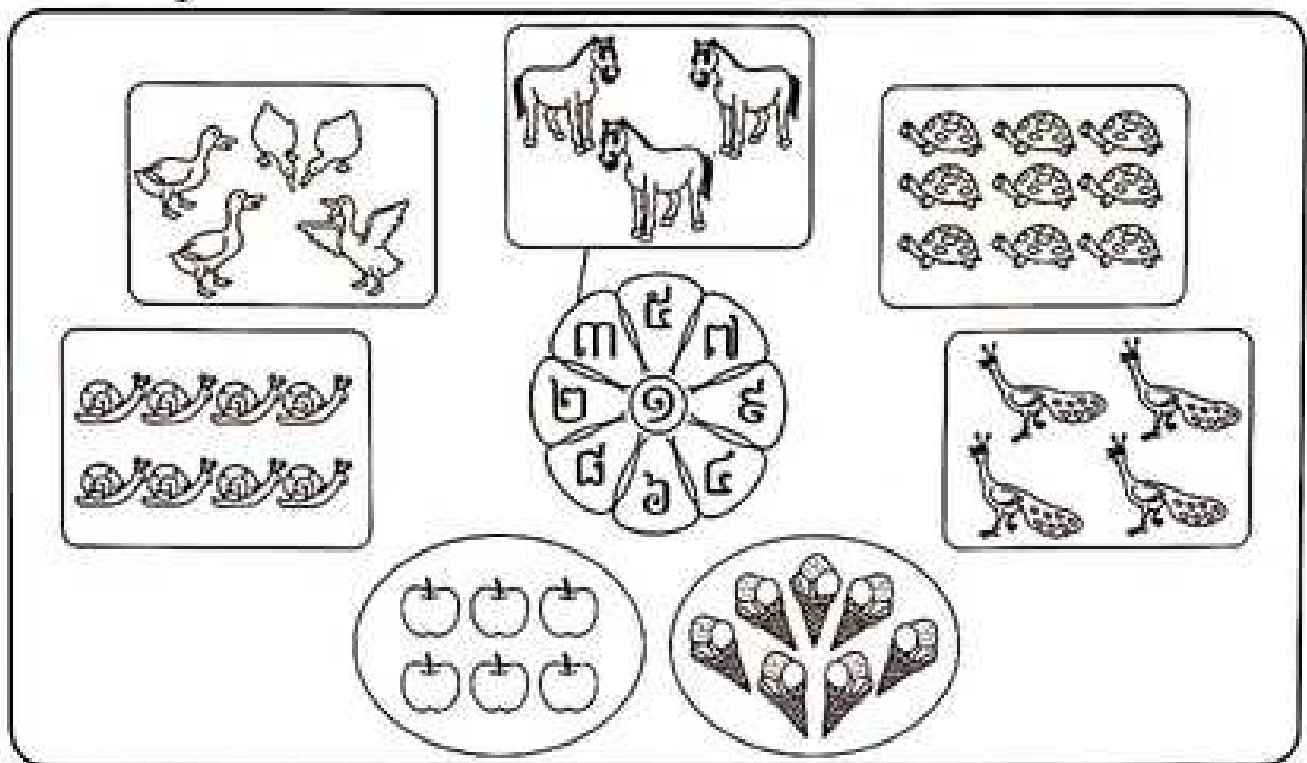
៣. ចូរសរសេរចំនួនតាមរូបខាងក្រោម

|  |  |                      |
|--|--|----------------------|
|  |  | <input type="text"/> |
|  |  | <input type="text"/> |
|  |  | <input type="text"/> |
|  |  | <input type="text"/> |



# លំហាត់សាឡើងវិញ

## ១. ចូរផ្គូផ្គង



## ២. ចូរបំពេញចំនួននៅក្នុង តាមលំដាប់

|   |   |  |   |  |   |
|---|---|--|---|--|---|
| ០ | ១ |  | ៣ |  | ៥ |
|   |   |  | ៣ |  |   |



|  |   |   |  |  |   |
|--|---|---|--|--|---|
|  | ១ |   |  |  | ៥ |
|  |   | ២ |  |  | ៦ |

## ៣. ចូរបំពេញចំនួននៅមុនបន្ទាប់

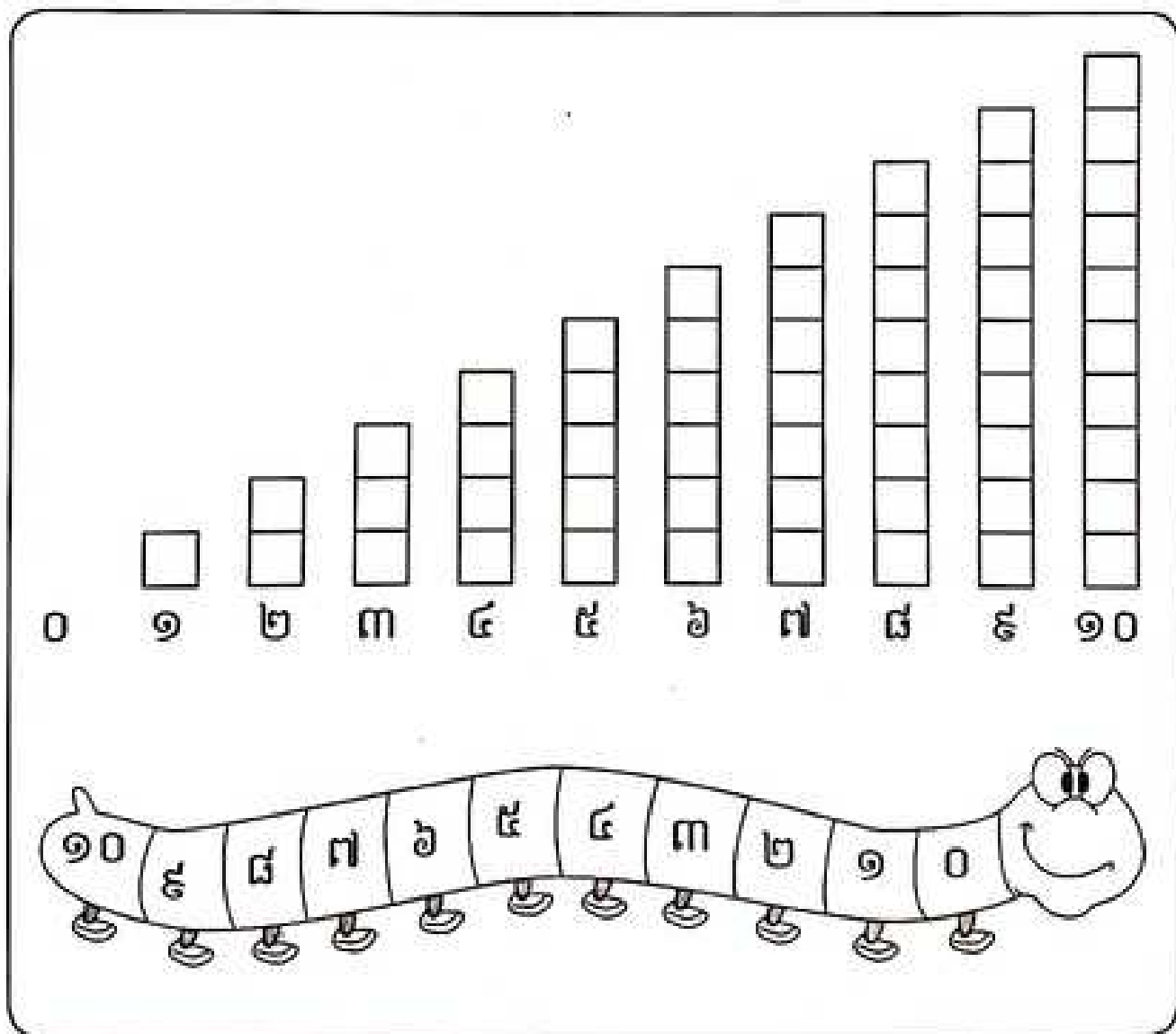
|           |               |       |
|-----------|---------------|-------|
| ១ → ២     | □ → ៣         | □ → ៤ |
| □ → ៧     | □ → ៨         | □ → ១ |
| □ → □ → ២ | □ → □ → □ → ៣ |       |



# ប៊ីនូន ១០




១០ ១០





# លំហាត់

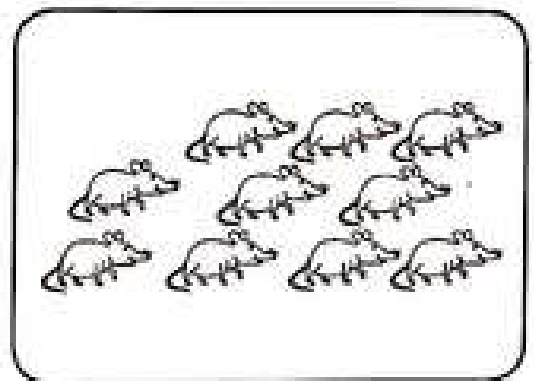
១. ចូរសរសេរចំនួននៅក្នុងក្រុមនីមួយៗ



\_\_\_\_\_

\_\_\_\_\_

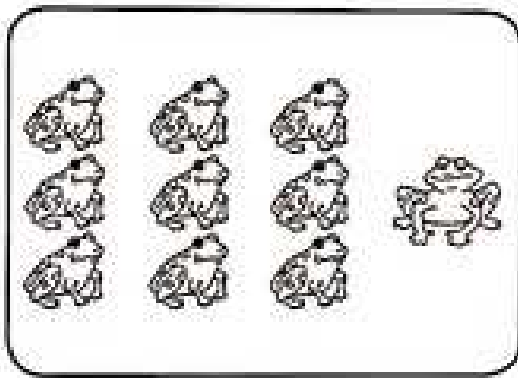
\_\_\_\_\_



\_\_\_\_\_

\_\_\_\_\_

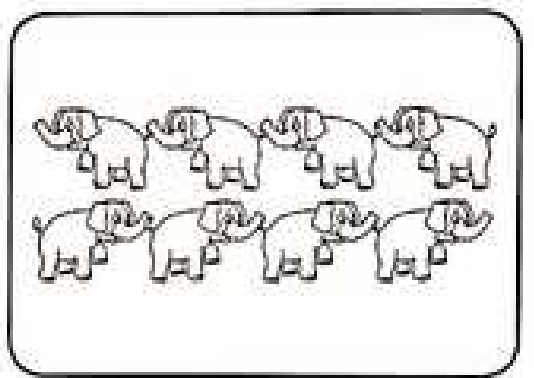
\_\_\_\_\_



\_\_\_\_\_

\_\_\_\_\_

\_\_\_\_\_



\_\_\_\_\_

\_\_\_\_\_

\_\_\_\_\_

២. ចូរបំពេញចំនួនក្នុង  តាមលំដាប់


|   |   |   |   |   |   |   |   |   |   |   |   |   |   |   |   |   |   |   |   |    |
|---|---|---|---|---|---|---|---|---|---|---|---|---|---|---|---|---|---|---|---|----|
| ១ | → | ២ | → | <input style="width: 40px;" type="text"/> | → | <input style="width: 40px;" type="text"/> | → | <input style="width: 40px;" type="text"/> | → | <input style="width: 40px;" type="text"/> | → | <input style="width: 40px;" type="text"/> | → | <input style="width: 40px;" type="text"/> | → | <input style="width: 40px;" type="text"/> | → | <input style="width: 40px;" type="text"/> | → | ១០ |
|---|---|---|---|---|---|---|---|---|---|---|---|---|---|---|---|---|---|---|---|----|

|    |   |   |   |   |   |   |   |   |   |   |   |  |
|----|---|---|---|---|---|---|---|---|---|---|---|--|
| ១០ | <input style="width: 40px;" type="text"/> | <input style="width: 40px;" type="text"/> | <input style="width: 40px;" type="text"/> | <input style="width: 40px;" type="text"/> | <input style="width: 40px;" type="text"/> | <input style="width: 40px;" type="text"/> | <input style="width: 40px;" type="text"/> | <input style="width: 40px;" type="text"/> | <input style="width: 40px;" type="text"/> | <input style="width: 40px;" type="text"/> | ១ |  |
|----|---|---|---|---|---|---|---|---|---|---|---|--|

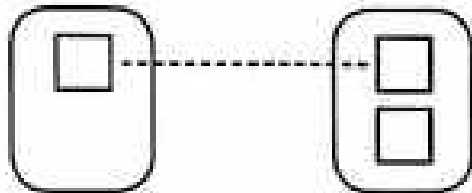

|    |   |   |   |   |   |   |   |   |   |   |
|----|---|---|---|---|---|---|---|---|---|---|
| ០  | ១   | <input style="width: 40px;" type="text"/> | <input style="width: 40px;" type="text"/> | ៤   | <input style="width: 40px;" type="text"/> | <input style="width: 40px;" type="text"/> | <input style="width: 40px;" type="text"/> | ៨   | <input style="width: 40px;" type="text"/> | <input style="width: 40px;" type="text"/> |
| ១០ | <input style="width: 40px;" type="text"/> | <input style="width: 40px;" type="text"/> | <input style="width: 40px;" type="text"/> | <input style="width: 40px;" type="text"/> | <input style="width: 40px;" type="text"/> | <input style="width: 40px;" type="text"/> | <input style="width: 40px;" type="text"/> | <input style="width: 40px;" type="text"/> | ១   | <input style="width: 40px;" type="text"/> |



# ការប្រៀបធៀបចំនួន

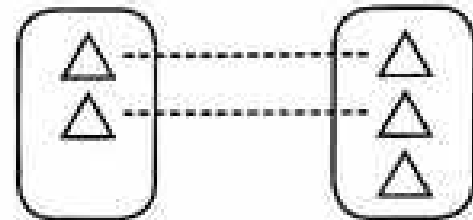



ការប្រៀបធៀបចំនួនដោយប្រើសញ្ញា  $<$   $>$   $=$



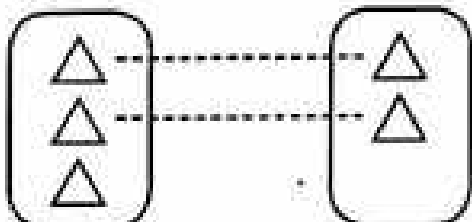

១  $<$  ២

មួយ តូចជាង ពីរ



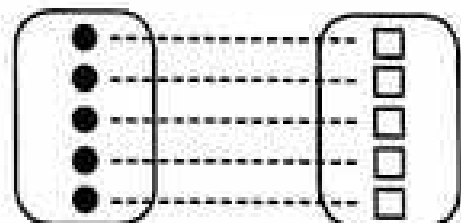

២  $<$  ៣

ពីរ តូចជាង បី



៣  $>$  ២

បី ធំជាង ពីរ



៥  $=$  ៥


ប្រាំ ស្មើនឹង ប្រាំ






# លំហាត់


១. ចូរបំពេញចំនួននិងសញ្ញា  $>$   $<$  និង  $=$








៥  $>$  ៣



២  $<$



២



២. ចូរបំពេញសញ្ញា  $<$   $=$  និង  $>$  ក្នុង

០  ០

៥  ៦

៧  ៧

៣  ៧

៩  ៩

៩  ៨

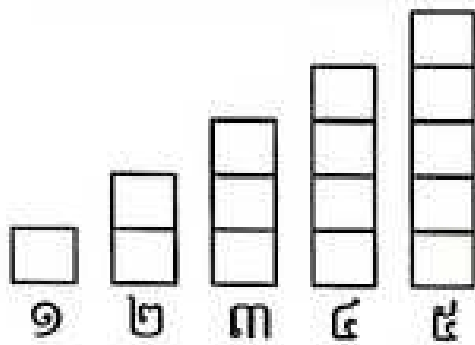
១០  ១០

៨  ៤

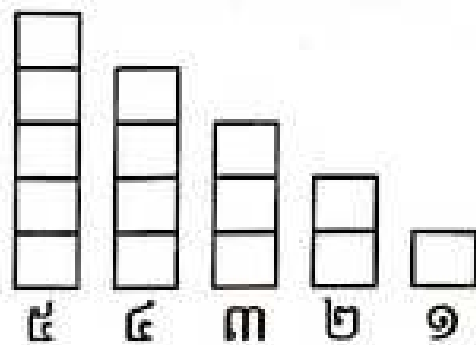
៩  ១០



## ការរៀបលំដាប់ចំនួន



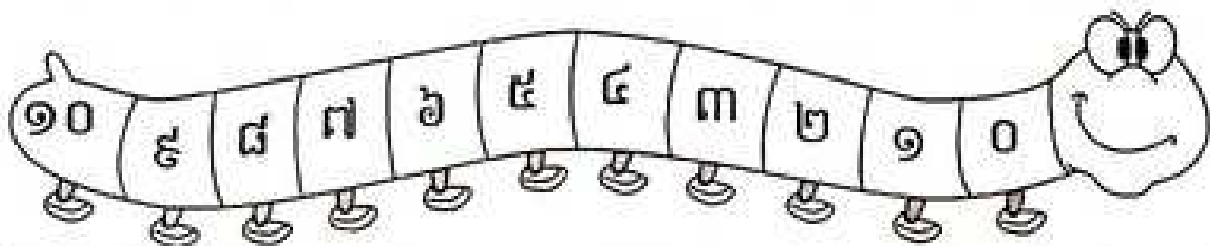
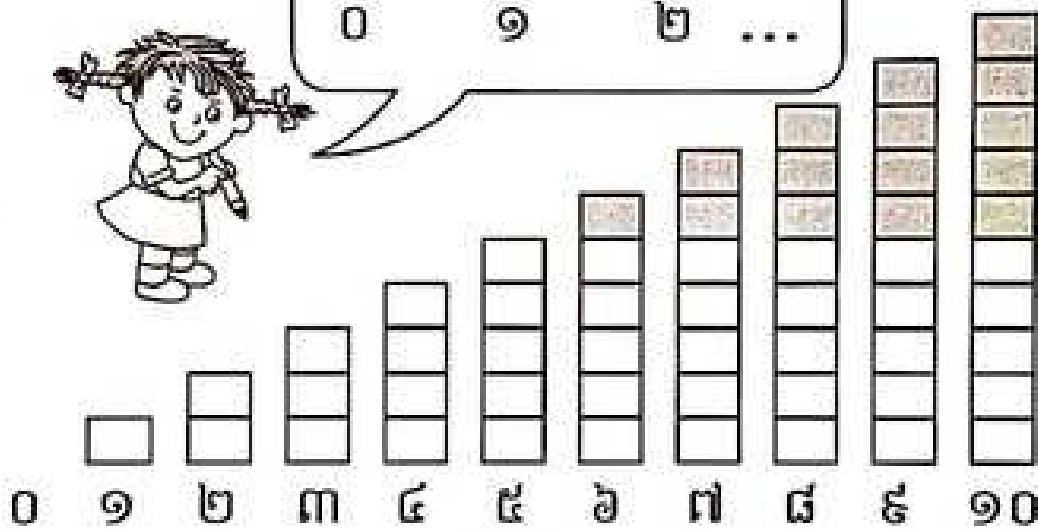
លំដាប់ពីតូចទៅធំ



លំដាប់ពីធំទៅតូច



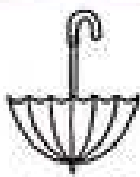
០ ១ ២ ...



## លំនាំគំរូ



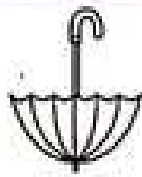
១



២



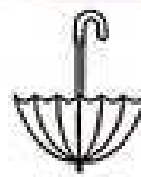
១



២



១

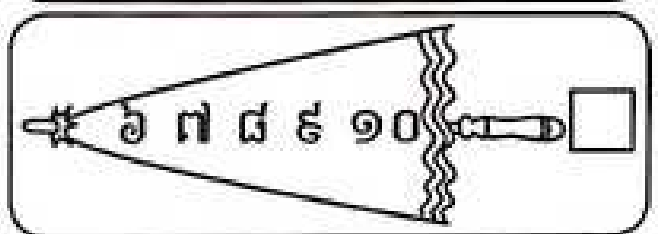
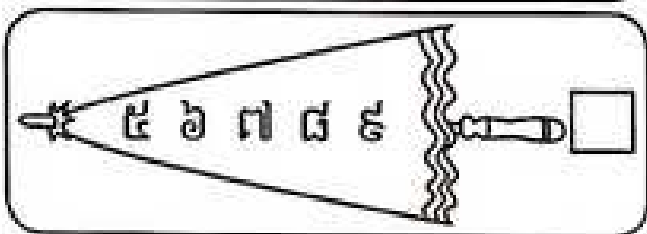
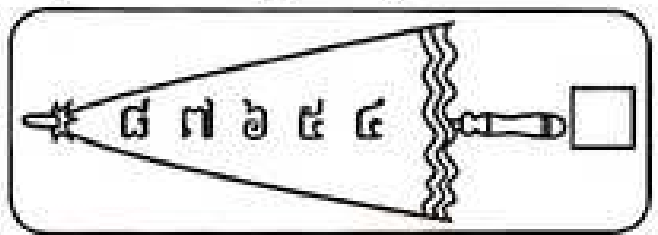
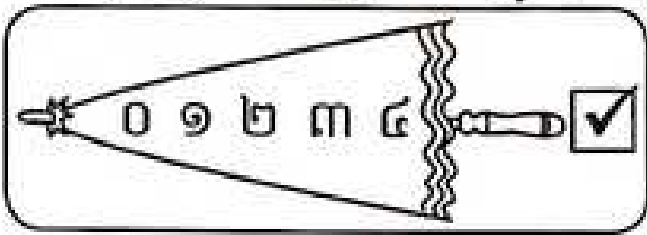


២



# លំហាត់

១. ចូរគូសសញ្ញា ✓ ក្នុង ☐ ចំនួនដែលរៀបពីតូចទៅធំ



២. ចូរបំពេញចំនួនក្នុង ☐ តាមលំដាប់

|   |  |   |  |   |  |
|---|--|---|--|---|--|
| ០ |  | ២ |  | ៤ |  |
|---|--|---|--|---|--|

|    |  |   |  |  |  |  |
|----|--|---|--|--|--|--|
| ១០ |  | ៨ |  |  |  |  |
|----|--|---|--|--|--|--|

៣. ចូររៀបលំដាប់ចំនួនពីតូចទៅធំនិងច្រាសមកវិញ

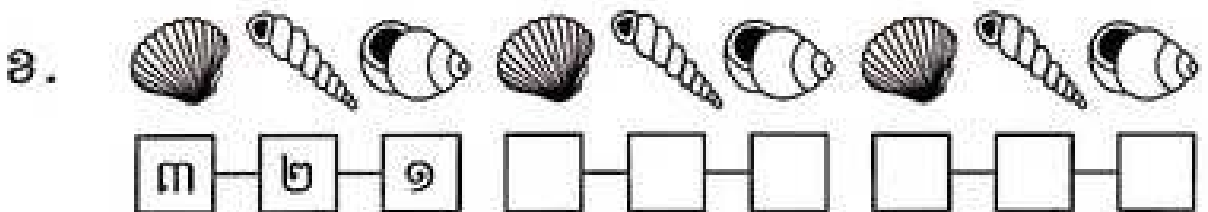
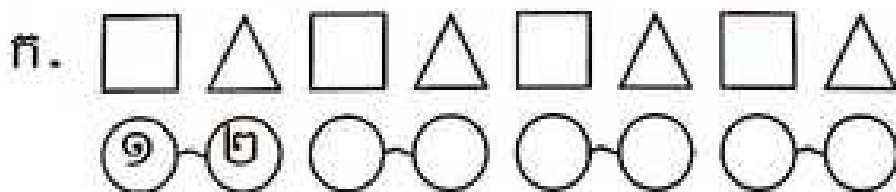
ក. ០ ២ ៤ ៣

ខ. ១០ ៨ ៦ ៩ ៧

គ. ០ ៦ ៤ ៨ ២

ឃ. ១ ៥ ៣ ៧ ៩

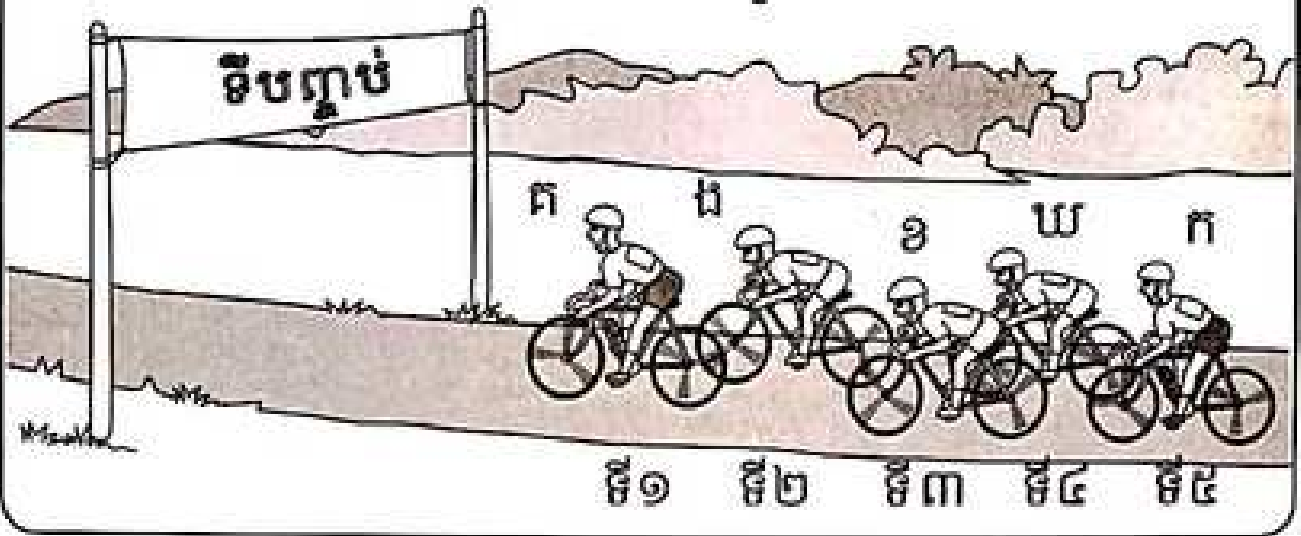
៤. ចូរបំពេញចំនួនតាមលំនាំគំរូ



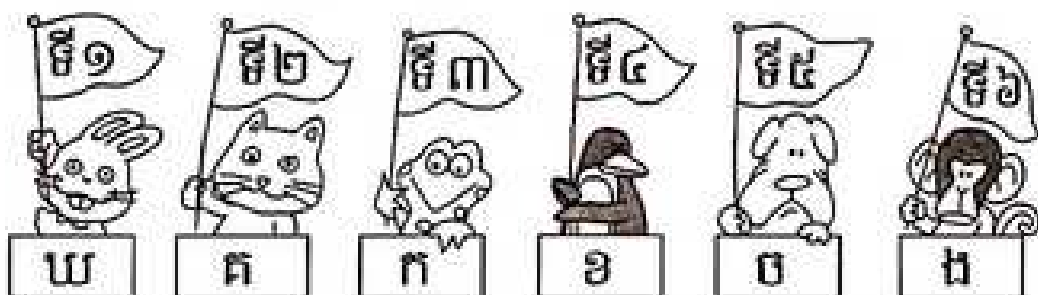


# លំដាប់ទី

## ការប្រណាំងកង់



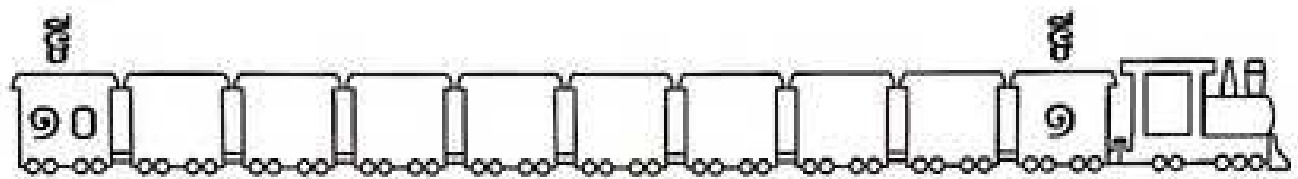
## ការប្រណាំងរថយន្ត





# លំហាត់

១. ចូរសរសេរលំដាប់ទីបន្តបន្ទាប់គ្នា




២. ចូរសង្កេតមើលរូបប្រណាំងកង់




- តើ ក នៅលំដាប់ទីប៉ុន្មាន?
- តើ យ នៅលំដាប់ទីប៉ុន្មាន?
- តើ ជ នៅលំដាប់ទីប៉ុន្មាន?
- តើ ឆ នៅលំដាប់ទីប៉ុន្មាន?

៣. ចូរសង្កេតរូប : កនៅទី ១




- តើអ្នកណានៅទី ៤ ?
- តើអ្នកណានៅទី ៥ ?
- តើអ្នកណានៅទី ៧ ?
- តើអ្នកណានៅទី ១០ ?

មេរៀនទី

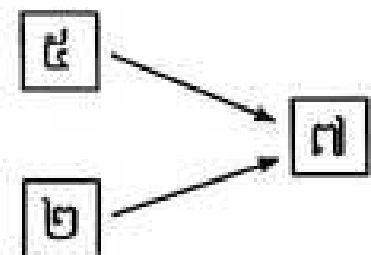
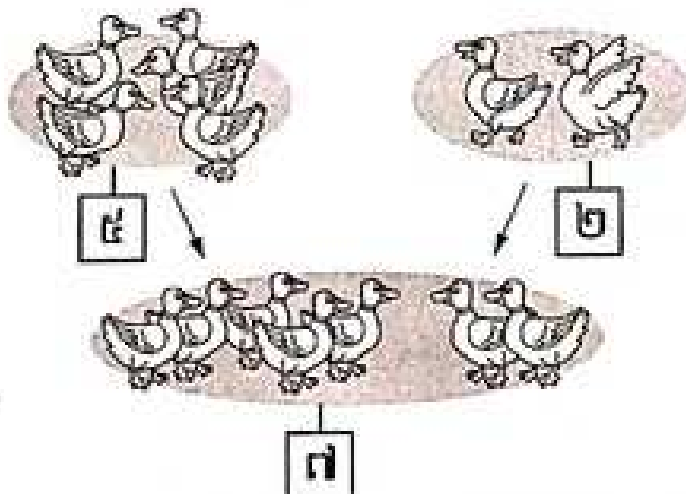
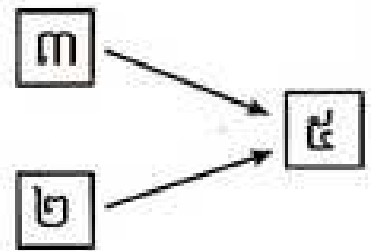
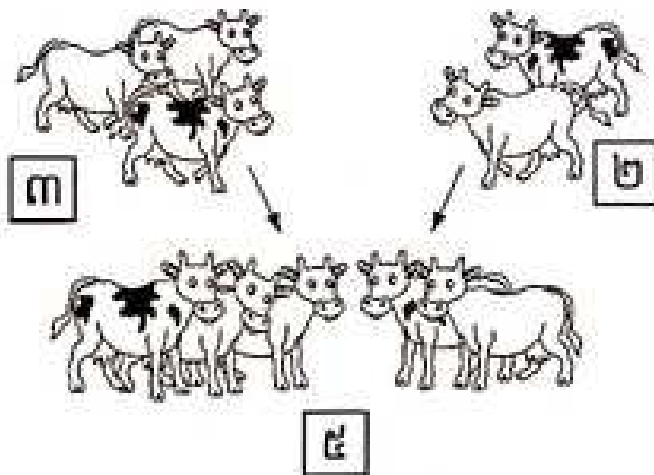
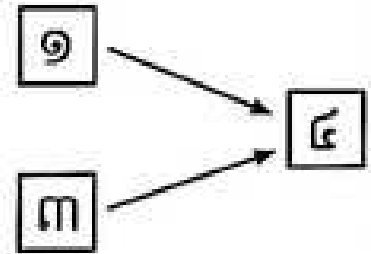
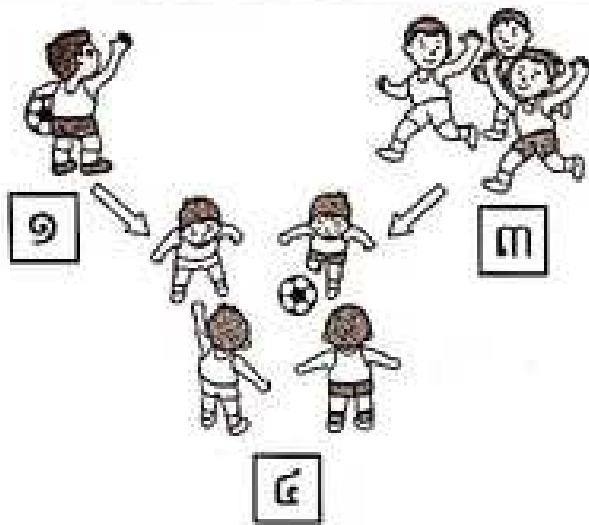


# វិធីបូកនិងវិធីដក






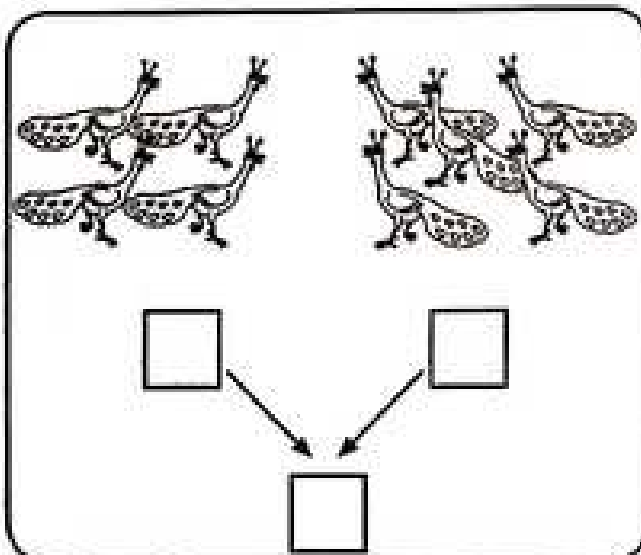
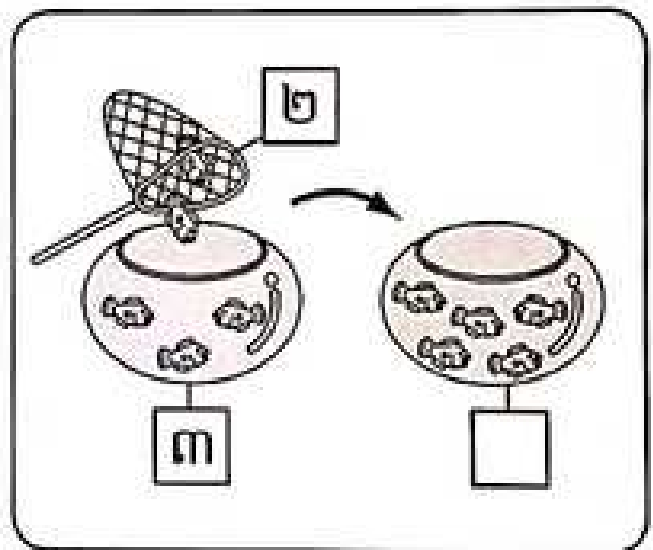

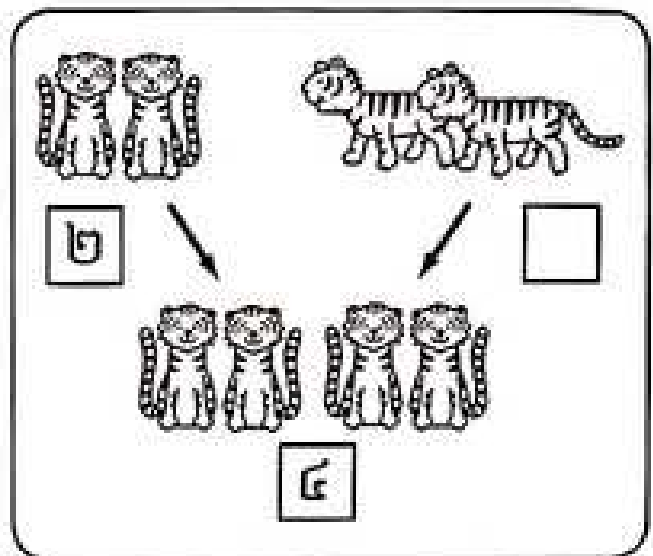
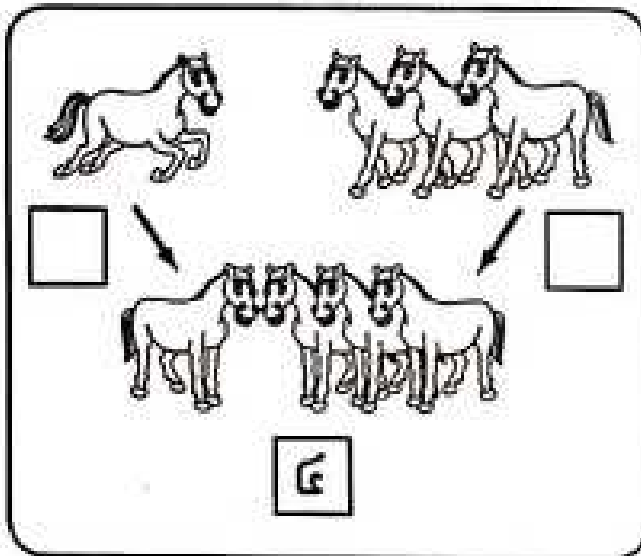
# វិធីបូក



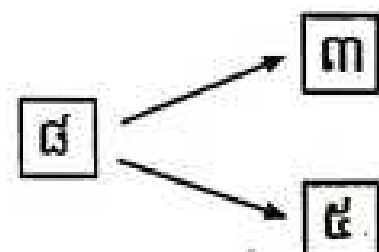

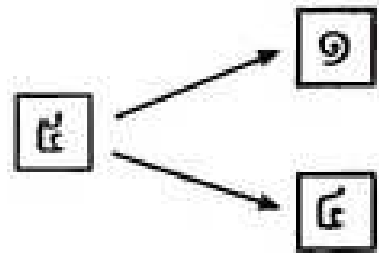
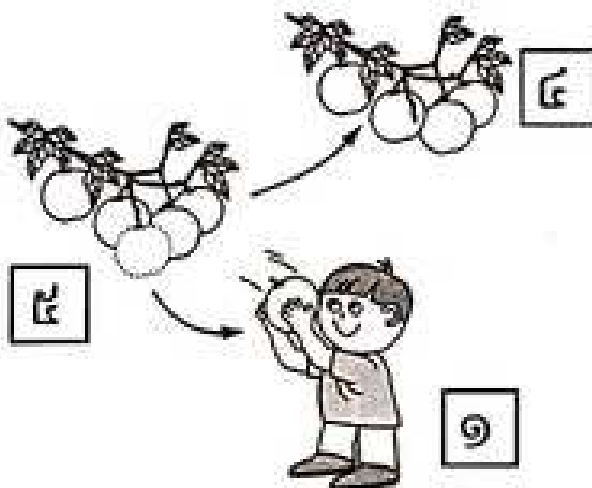
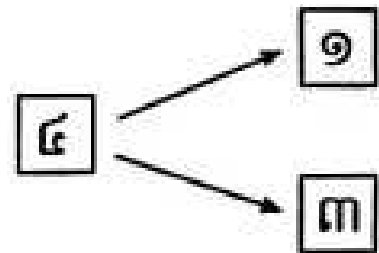



# លំហាត់

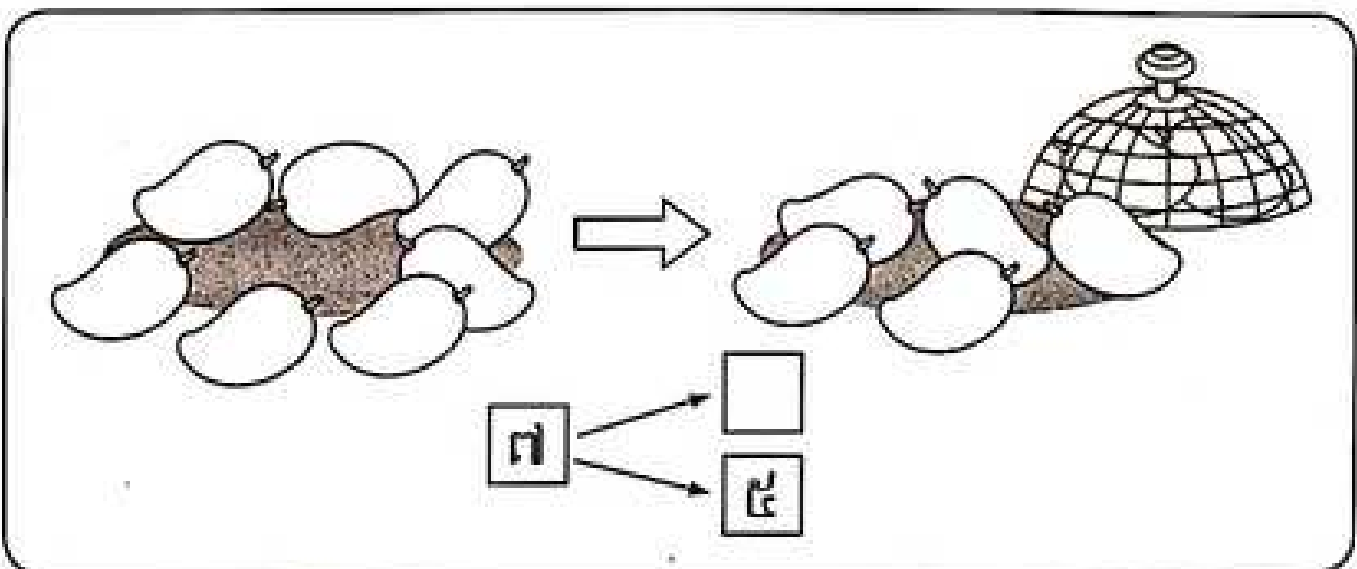
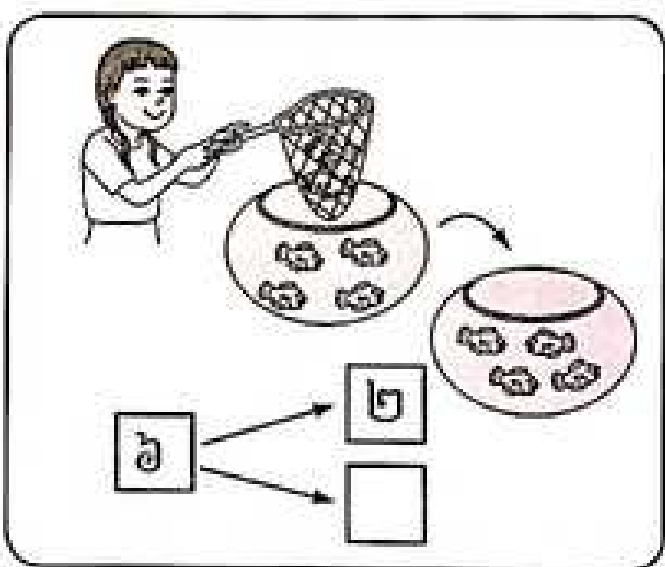
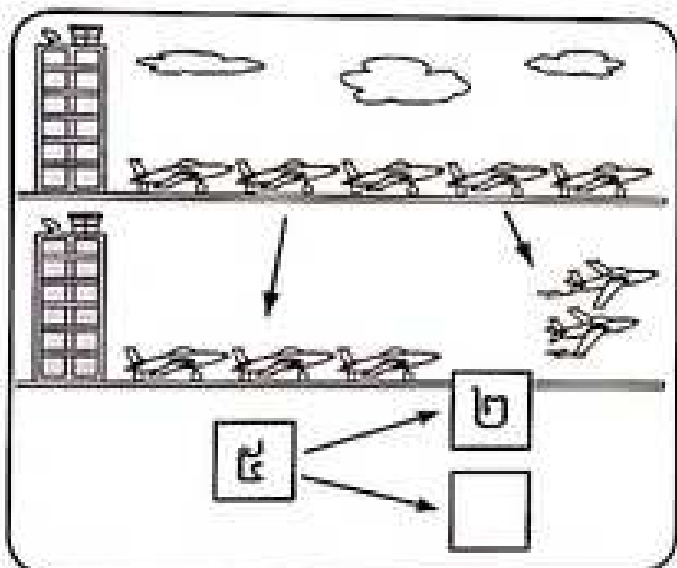
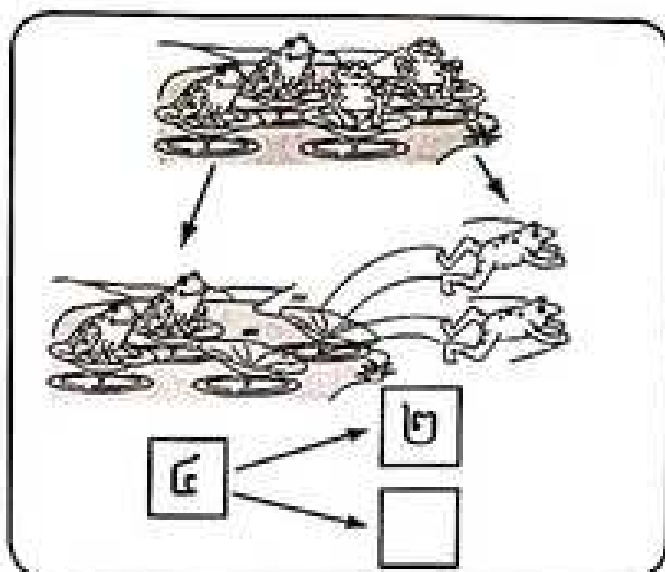
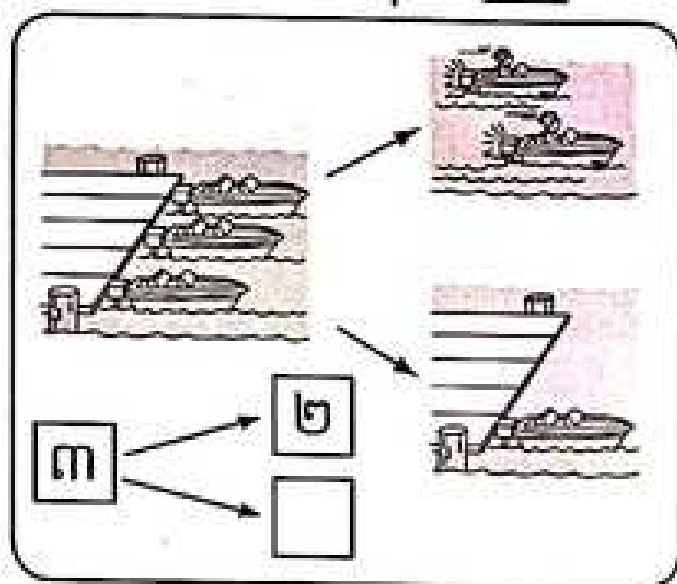
ចូរបំពេញចំនួនក្នុង  ខាងក្រោម








ចូរបំពេញចំនួនក្នុង  ខាងក្រោម



មេរៀនទី



# វិធីបូក វិធីដកចំនួន ដែលមានលេខ ១ខ្ទង់



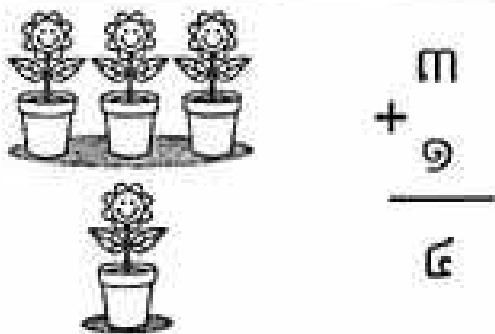
វិធីបូកត្រឹម ៥




$$1 + 1 = 2$$



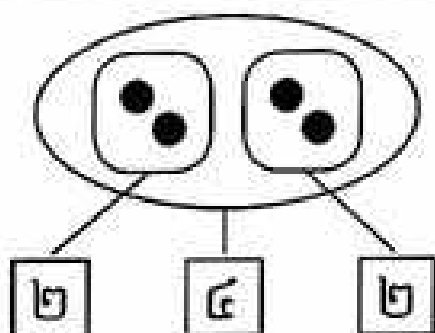
$$1 + 2 = 3$$



$$3 + 1 = 4$$



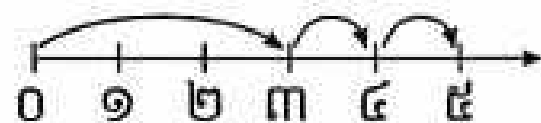
$$4 + 1 = 5$$



$$2 + 2 = 4$$



$$2 + 3 = 5$$




$$3 + 1 + 1 = 5$$




# លំហាត់


១. ចូរបំពេញចំនួនក្នុង



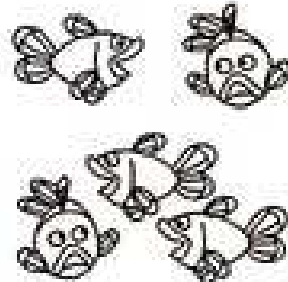
$១ + ១ = \boxed{2}$




$១ + 2 = \boxed{\phantom{00}}$




$\begin{array}{r} \boxed{\phantom{00}} \\ + 1 \\ \hline 5 \end{array}$



$\begin{array}{r} 2 \\ + \boxed{\phantom{00}} \\ \hline \boxed{\phantom{00}} \end{array}$



$\boxed{\phantom{00}} + \boxed{\phantom{00}} = \boxed{\phantom{00}}$



$\boxed{\phantom{00}} + \boxed{\phantom{00}} = \boxed{\phantom{00}}$

២. ចូរបំពេញចំនួន

$1 + 2 = \dots \quad 1 + 4 = \dots$

$2 + 1 = \dots \quad 4 + 1 = \dots$


$1 + 3 = \dots \quad 2 + 3 = \dots$

$3 + 1 = \dots \quad 3 + 2 = \dots$

|  |  |  |
|--|--|--|
| $\begin{array}{r} 3 \\ + \\ 1 \\ \hline \end{array}$ | $\begin{array}{r} 4 \\ + \\ 1 \\ \hline \end{array}$ | $\begin{array}{r} 3 \\ + \\ 2 \\ \hline \end{array}$ |
| $\dots$  | $\dots$  | $\dots$  |




# វិធីបូកនឹង ០




$$\begin{array}{r} 3 \\ + 0 \\ \hline 3 \end{array}$$

$3 + 0 = 3$

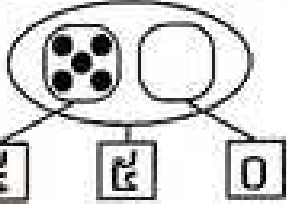


$$\begin{array}{r} 0 \\ + 3 \\ \hline 3 \end{array}$$

$0 + 3 = 3$



$4 + 0 = 4$




$5 + 0 = 5$      $0 + 5 = 5$   
 $5 + 0 = 0 + 5$




## លំហាត់

១. ចូរបំពេញចំនួនក្នុង



+ 0 =



$$\begin{array}{r} 3 \\ + \square \\ \hline \square \end{array}$$

២. ចូរបំពេញចំនួន

$1 + 0 = \dots$

$3 + 0 = \dots$

$0 + 5 = 5 + \dots$

$0 + 1 = \dots$

$0 + 3 = \dots$

$4 + 0 = 0 + \dots$

$2 + 0 = \dots$


$4 + 0 = \dots$

$2 + 0 = 0 + \dots$

$0 + 2 = \dots$

$0 + 4 = \dots$

$0 + 9 = 9 + \dots$



# លំហាត់សាឡើងវិញ

១. ចូរបំពេញចំនួនក្នុង

+  =

+

២. ចូរបំពេញចំនួន

១ + ១ + ១ = ៣  
 ១ + ១ + ០ = ...  
 ១ + ១ + ៣ = ...

២ + ២ + ១ = ...  
 ២ + ៣ + ០ = ...  
 ៣ + ១ + ១ = ...

៣. ចូរបំពេញចំនួន

|   |   |   |
|---|---|---|
| + | ១ | ២ |
| ១ | ២ | ៣ |
| ២ | ៣ | ៤ |

|   |   |   |   |
|---|---|---|---|
| + | ១ | ២ | ៣ |
| ១ |   |   |   |
| ២ |   |   |   |

+  =




# វិធីដកដែលតូចមួយត្រឹម ៥



$$\begin{array}{r} ២ \\ - ១ \\ \hline ១ \end{array}$$

$$២ - ១ = ១$$



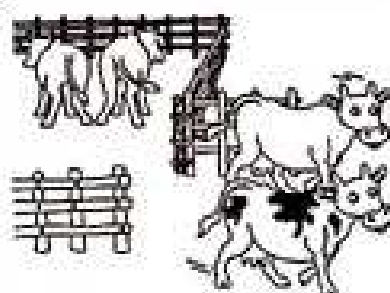
$$\begin{array}{r} ៣ \\ - ១ \\ \hline ២ \end{array}$$

$$៣ - ១ = ២$$



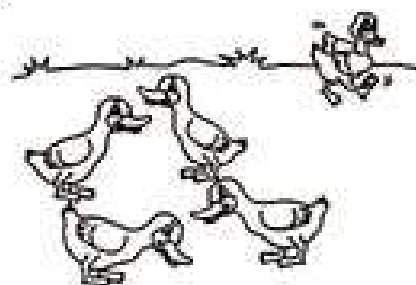
$$\begin{array}{r} ៤ \\ - ១ \\ \hline ៣ \end{array}$$

$$៤ - ១ = ៣$$



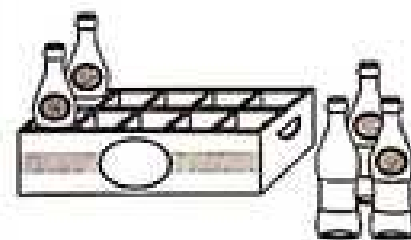
$$\begin{array}{r} ៤ \\ - ២ \\ \hline ២ \end{array}$$

$$៤ - ២ = ២$$



$$\begin{array}{r} ៥ \\ - ១ \\ \hline ៤ \end{array}$$

$$៥ - ១ = ៤$$



$$\begin{array}{r} ៥ \\ - ៣ \\ \hline ២ \end{array}$$

$$៥ - ៣ = ២$$



$$៥ - ៤ = ១$$



$$\begin{array}{|c|} \hline ៣ \\ \hline \end{array} \quad \begin{array}{|c|} \hline ៤ \\ \hline \end{array} \quad \begin{array}{|c|} \hline ១ \\ \hline \end{array}$$

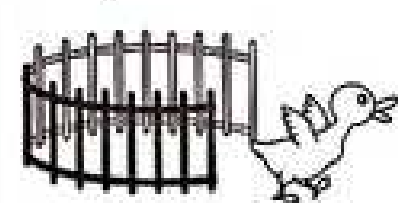
$$៣ + ១ = ៤ \quad ៤ - ១ = ៣$$

$$១ + ៣ = ៤ \quad ៤ - ៣ = ១$$



# លំហាត់


១. ចូរបំពេញចំនួនក្នុង



១

-


=



-

១


=



៣

-


=



៤

-


=



-

២

=



៥

-

=

២. ចូរបំពេញចំនួន

$$\begin{array}{r} ១ \\ - ១ \\ \hline \end{array}$$

...

$$\begin{array}{r} ២ \\ - ១ \\ \hline \end{array}$$

...

$$\begin{array}{r} ២ \\ - ២ \\ \hline \end{array}$$

...

$$\begin{array}{r} ៣ \\ - ១ \\ \hline \end{array}$$

...

$$\begin{array}{r} ៥ \\ - ២ \\ \hline \end{array}$$

...

$$\begin{array}{r} ៥ \\ - ៣ \\ \hline \end{array}$$

...

៣. ចូរបំពេញសញ្ញា > < និង =

$$៤ - ២ < ៣$$

$$៣ > ៥ - ៣$$

$$៥ - ៣ ... ២$$

$$២ ... ៥ - ៤$$

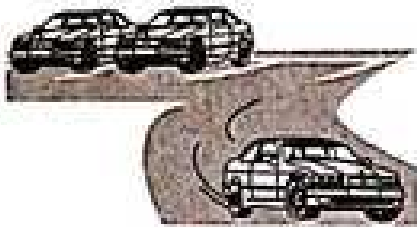
$$៥ - ២ ... ៣$$

$$០ ... ៥ - ៤$$






## វិធីដកនឹង ០



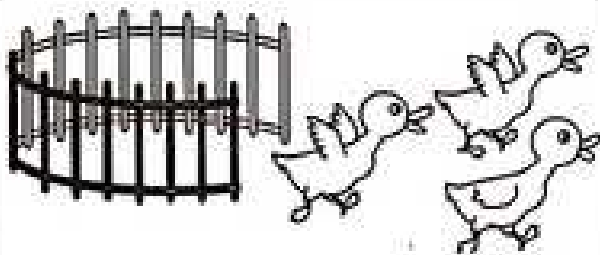
$$\begin{array}{r} ៣ \\ - ១ \\ \hline ២ \end{array}$$

$$៣ - ១ = ២$$

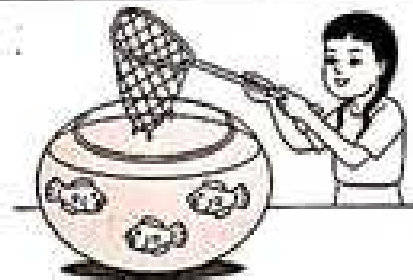


$$\begin{array}{r} ៣ \\ - ២ \\ \hline ១ \end{array}$$

$$៣ - ២ = ១$$



$$៣ - ៣ = ០$$



$$៣ - ០ = ៣$$




## លំហាត់

១. ជូរបំពេញចំនួនក្នុង



$$៥ - ៥ = \square$$



$$\square - ០ = \square$$

២. ជូរបំពេញចំនួន

$$១ - ០ = \dots$$

$$៥ - ០ = \dots$$

$$៤ - ៤ = \dots$$

$$៣ - ០ = \dots$$

$$២ - ២ = \dots$$

$$៣ - ២ - ១ = \dots$$

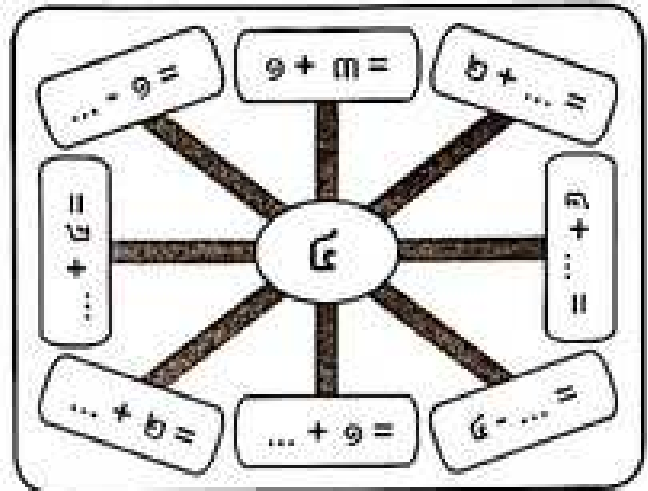


# លំហាត់សាឡើងវិញ

១. ចូរបំពេញចំនួនក្នុង

$3 + 2 = \square$   
 $2 + 3 = \square$

$5 - 2 = \square$   
 $5 - 3 = \square$



២. ចូររាប់បន្ថែមនិងបន្ថយចំនួនរួចបំពេញក្នុង

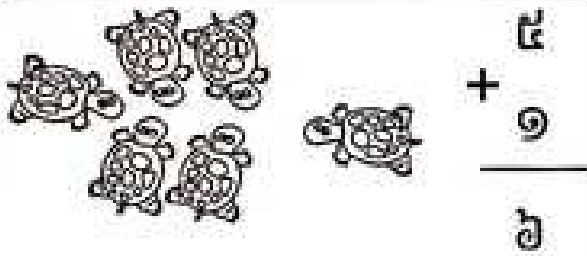
|   |                    |                      |                    |                      |
|---|--------------------|----------------------|--------------------|----------------------|
| ១ | $\xrightarrow{+1}$ | ២                    | $\xrightarrow{+1}$ | ៣                    |
| ៣ | $\xrightarrow{+1}$ | <input type="text"/> | $\xrightarrow{+1}$ | <input type="text"/> |
| ២ | $\xrightarrow{+2}$ | <input type="text"/> | $\xrightarrow{+1}$ | <input type="text"/> |
| ៥ | $\xrightarrow{-1}$ | <input type="text"/> | $\xrightarrow{-1}$ | <input type="text"/> |
| ៣ | $\xrightarrow{-1}$ | <input type="text"/> | $\xrightarrow{-1}$ | <input type="text"/> |
| ១ | $\xrightarrow{-1}$ | <input type="text"/> |                    |                      |

៣. តើនៅសល់ប៉ោងប៉ោងប៉ុន្មាន?


$5 - \square = \square$   
 នៅសល់ :  ប៉ោងប៉ោង




## វិធីបូកត្រឹម ៦



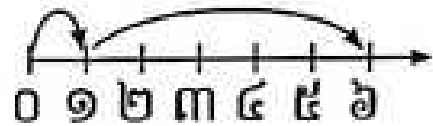
$$5 + 1 = 6$$



$$4 + 2 = 6$$



$$3 + 3 = 6$$

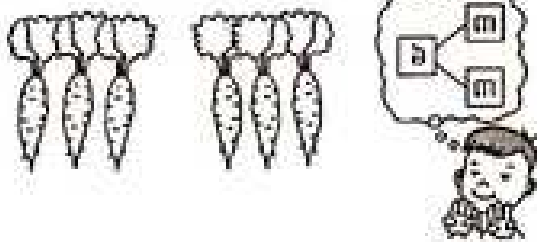


$$1 + 5 = 6$$




## លំហាត់

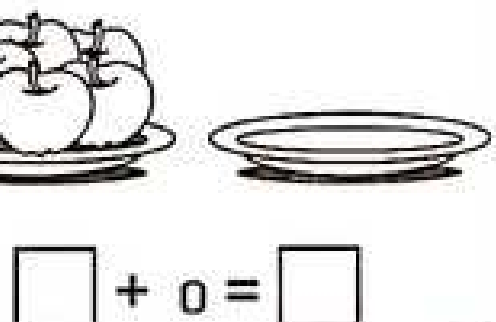

ចូរបំពេញចំនួនក្នុង



$$3 + 3 = \square$$




$$4 + \square = \square$$






# វិធីដកដែលតូចមួយត្រឹម ៦



$$\begin{array}{r} 6 \\ - 1 \\ \hline 5 \end{array}$$

$$6 - 1 = 5$$



$$\begin{array}{r} 6 \\ - 2 \\ \hline 4 \end{array}$$

$$6 - 2 = 4$$



$$6 - 3 = 3$$




$$6 - 5 = 1$$



## លំហាត់

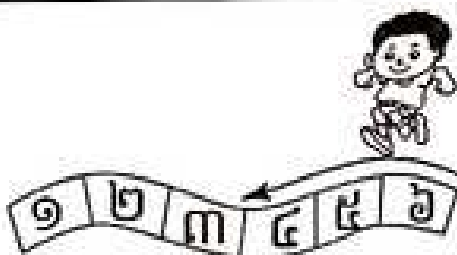
ចូរបំពេញចំនួនក្នុង




$$6 - 2 = \square$$



$$\square - 4 = \square$$



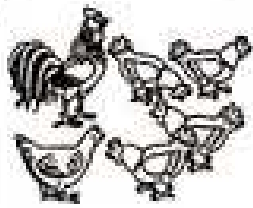
$$\square - 3 = \square$$



$$\square - \square = \square$$




## វិធីបូកត្រឹម ៧




$$\begin{array}{r} 6 \\ + 1 \\ \hline 7 \end{array}$$

$$6 + 1 = 7$$

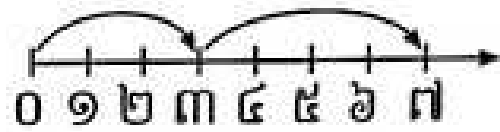


$$\begin{array}{r} 4 \\ + 3 \\ \hline 7 \end{array}$$

$$4 + 3 = 7$$



$$4 + 3 = 7$$



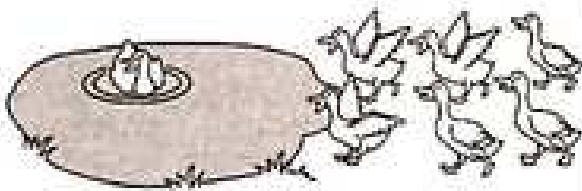
$$3 + 4 = 7$$

$$3 + 4 = 4 + 3$$



## លំហាត់



ចូរបំពេញចំនួនក្នុង



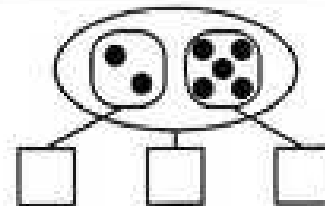
$$1 + \square = \square$$



$$\begin{array}{r} 3 \\ + \square \\ \hline \square \end{array}$$



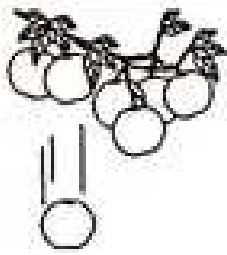
$$\square + \square = \square$$



$$2 + \square = 5 + \square$$




# វិធីដកដែលតូចមួយត្រឹម ៧




$$\begin{array}{r} ៧ \\ - ១ \\ \hline ៦ \end{array}$$

$$៧ - ១ = ៦$$




$$\begin{array}{r} ៧ \\ - ២ \\ \hline ៥ \end{array}$$

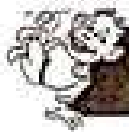
$$៧ - ២ = ៥$$



$$៧ - ៣ = ៤$$




$$៧ - ៦ = ១$$




## លំហាត់


ចូរបំពេញចំនួនក្នុង




$$\square - ៣ = ៤$$



$$៧ - \square = \square$$



$$\square - \square = \square$$



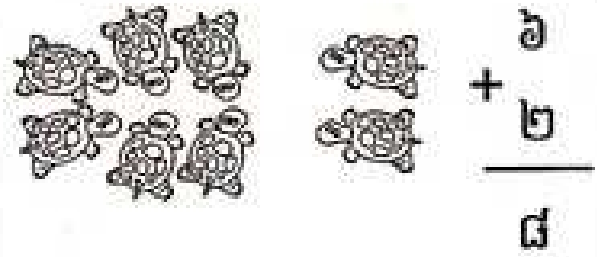
$$\square - \square = \square$$




## វិធីបូកត្រឹម ៨



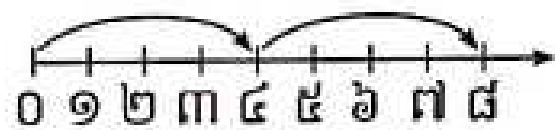
$$៧ + ១ = ៨$$



$$៦ + ២ = ៨$$



$$៥ + ៣ = ៨$$

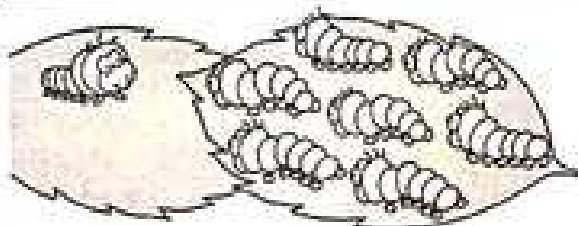


$$៤ + ៤ = ៨$$

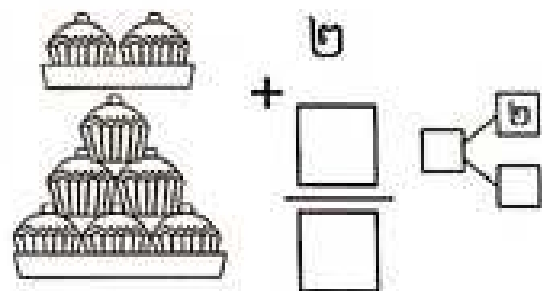


## លំហាត់


ចូរបំពេញចំនួនក្នុង



$$១ + \square = \square$$



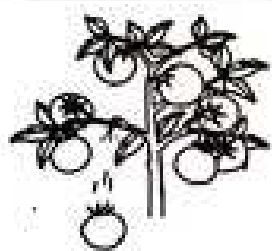
$$\square + \square = \square$$



$$\square + \square = \square$$




# វិធីដកដែលតូចមួយត្រឹម ៨




$$\begin{array}{r} 8 \\ - 1 \\ \hline 7 \end{array}$$

$$8 - 1 = 7$$



$$\begin{array}{r} 8 \\ - 2 \\ \hline 6 \end{array}$$

$$8 - 2 = 6$$



$$8 - 3 = 5$$




$$8 - 4 = 4$$



## លំហាត់

ចូរបំពេញចំនួនក្នុង




$$8 - \square = \square$$



$$\square - 4 = \square$$



$$\square - \square = \square$$



$$\square - \square = \square$$



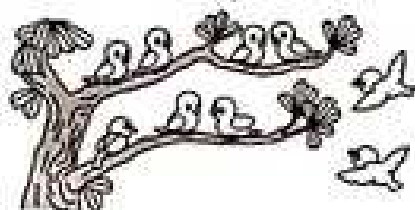


## វិធីបូកត្រឹម ៩




$$\begin{array}{r} + \\ 8 \\ \hline 9 \end{array}$$

$$8 + 1 = 9$$

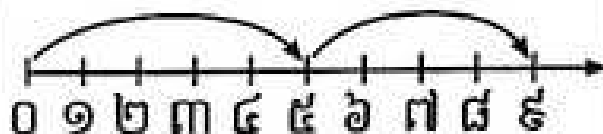


$$\begin{array}{r} + \\ 7 \\ \hline 9 \end{array}$$

$$7 + 2 = 9$$



$$6 + 3 = 9$$




$$5 + 4 = 9$$



## លំហាត់

ចូរបំពេញចំនួនក្នុង




$$8 + 1 = \square$$



$$\begin{array}{r} + \\ \square \\ \hline \square \end{array}$$




$$\square + 3 = \square$$



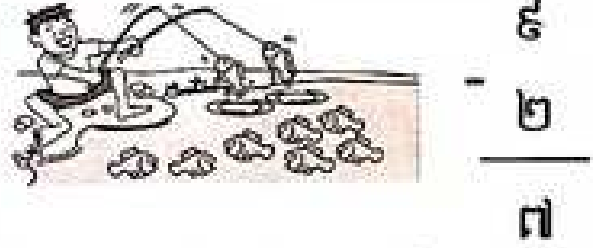
$$\square + \square = \square$$



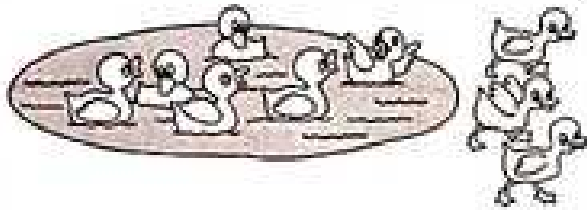
# វិធីដកដែលតូចមួយត្រឹម ៩



$$៩ - ១ = ៨$$



$$៩ - ២ = ៧$$



$$៩ - ៣ = ៦$$



$$៩ - ៤ = ៥$$

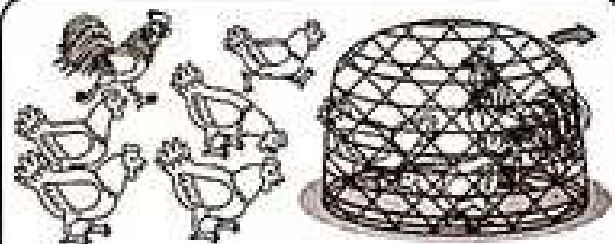


## លំហាត់


ចូរបំពេញចំនួនក្នុង



$$៩ - ៤ = \square$$




$$៩ - \square = \square$$



$$\square - \square = ២$$



$$\square - \square = \square$$




$$\begin{array}{r} 8 \\ + 1 \\ \hline 9 \end{array}$$

$$8 + 1 = 9$$

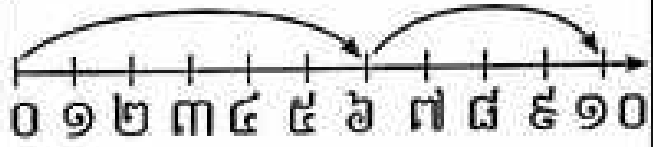


$$\begin{array}{r} 8 \\ + 2 \\ \hline 10 \end{array}$$

$$8 + 2 = 10$$



$$7 + 3 = 10$$

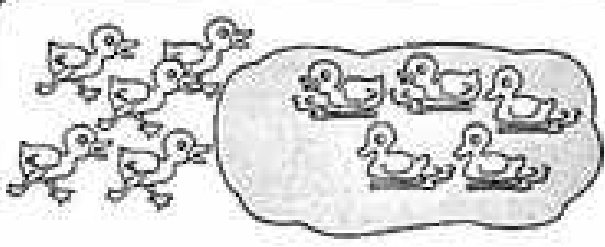


$$6 + 4 = 10$$



### លំហាត់

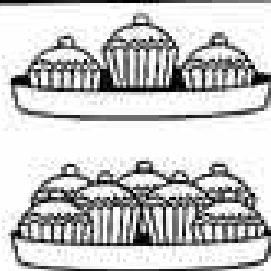
ចូរបំពេញចំនួនក្នុង




$$5 + \square = 9$$



$$\square + 4 = 10$$



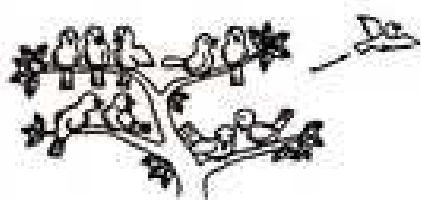
$$9 = \square + \square$$



$$\square + \square = 9$$



# វិធីដកដែលតូចមួយត្រឹម ១០




$$\begin{array}{r} 10 \\ - 1 \\ \hline 9 \end{array}$$

$$10 - 1 = 9$$

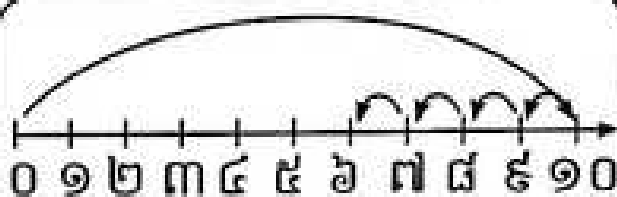


$$\begin{array}{r} 10 \\ - 2 \\ \hline 8 \end{array}$$

$$10 - 2 = 8$$



$$10 - 3 = 7$$



$$10 - 4 = 6$$



## លំហាត់

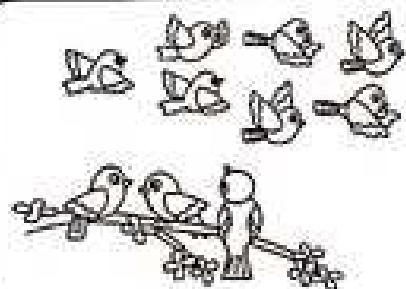
ចូរបំពេញចំនួនក្នុង




$$\begin{array}{r} 10 \\ - 5 \\ \hline \square \end{array}$$



$$\begin{array}{r} \square \\ - 6 \\ \hline \square \end{array}$$



$$\begin{array}{r} 10 \\ - \square \\ \hline \square \end{array}$$








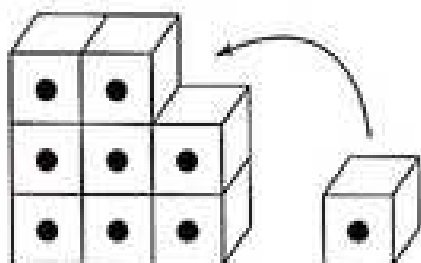
$$\begin{array}{r} 10 \\ - \square \\ \hline \square \end{array}$$



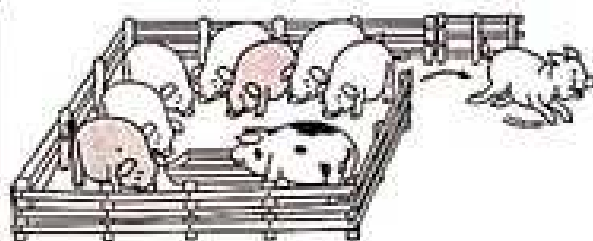
# លំហាត់សាឡើងវិញ

## ចូរបំពេញចំនួន


|             |   |  |              |
|-------------|---|--|--------------|
| ១ + ៩ = ... |  |  | ១០ - ១ = ... |
| ២ + ៨ = ... |  |  | ១០ - ២ = ... |
| ៣ + ៧ = ... |  |  | ១០ - ៣ = ... |
| ៤ + ៦ = ... |  |  | ១០ - ៤ = ... |
| ៥ + ៥ = ... |  |  | ១០ - ៥ = ... |



$$៨ + \square = \square$$

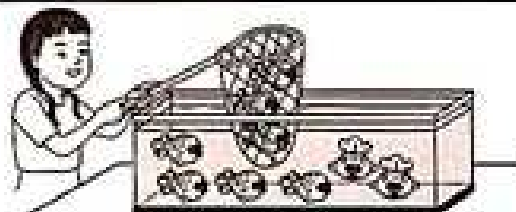


$$៥ - \square = \square$$



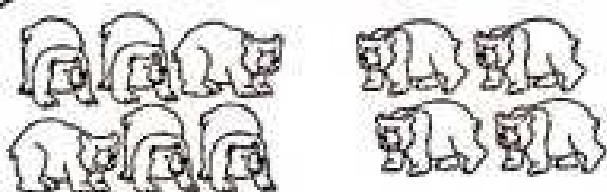
ក្មេងទាំងអស់មានចំនួន...

$$៦ + \square = \square$$




នៅសល់ត្រី...

$$\square - \square = \square$$



ខ្ញុំឃើញទាំងអស់មានចំនួន...

$$\square + \square = \square$$



នៅសល់ផ្លែស្វាយចំនួន...

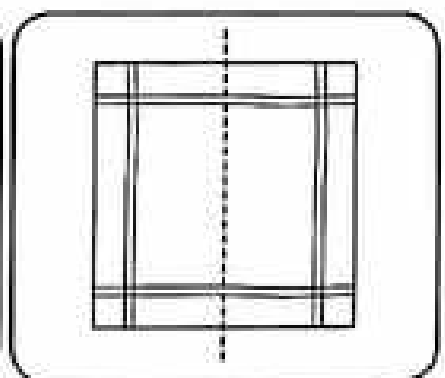

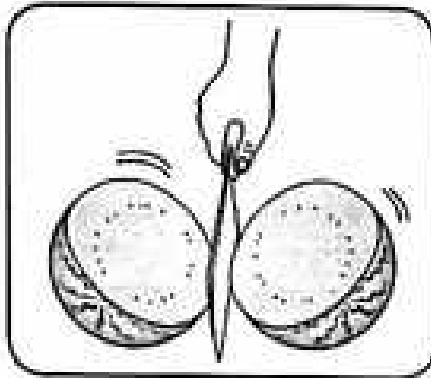
$$\square - \square = \square$$





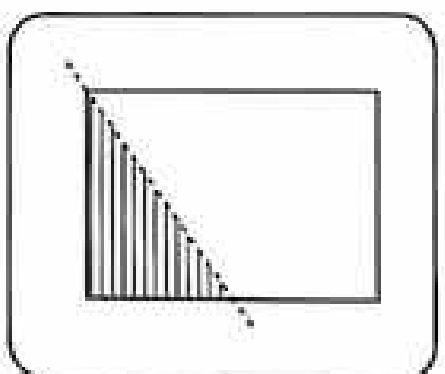
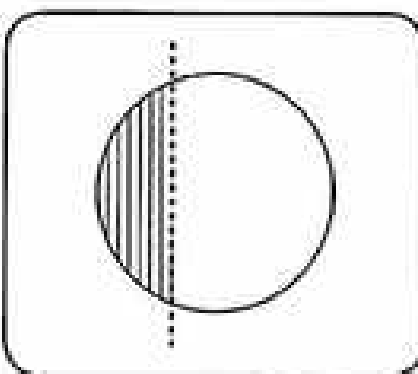
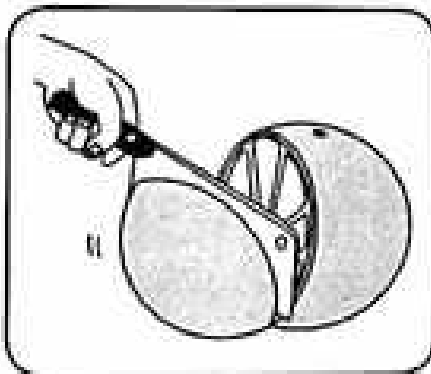
# ចំណែក



## ចំណែកស្មើគ្នា



## ចំណែកមិនស្មើគ្នា





# លំហាត់

## ១. ចូររង់រូបដែលបង្ហាញចំណែកស្មើគ្នា

|   |   |   |   |   |   |
|---|---|---|---|---|---|
|   |   |   |   |   |   |
| ក | ខ | គ | ឃ | ង | ច |

## ២. ចូររង់រូបដែលបង្ហាញចំណែកមិនស្មើគ្នា

|   |   |   |   |   |   |
|---|---|---|---|---|---|
|   |   |   |   |   |   |
| ក | ខ | គ | ឃ | ង | ច |

## ៣. ចូរបំពេញក្នុង ☐

នំទាំងអស់មាន ☐

ថែកជា ☐ ចំណែកស្មើគ្នា

ហើយកូនម្នាក់ៗ បាននំ ☐

ចូរគូស ✓ ក្នុង ☐ ដែល

ត្រូវ :

ក្រុមទាំងពីរមានសោ

- ស្មើគ្នា ☐
- មិនស្មើគ្នា ☐



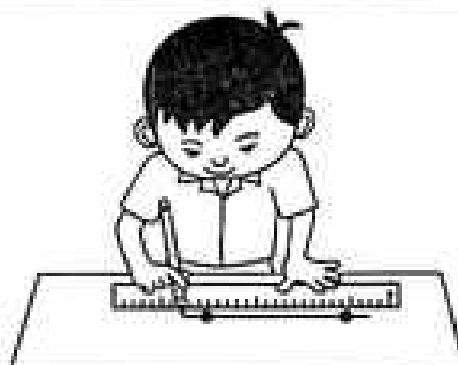
# ធរណីមាត្រ



## ចំណុចនិងបន្ទាត់

•      ••      •••  
 មួយ      ពីរ      បី  
 ចំណុច    ចំណុច    ចំណុច

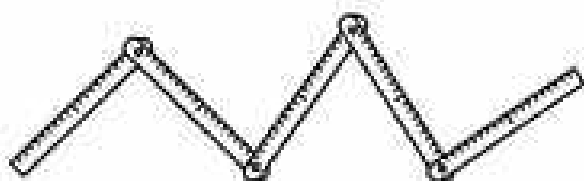
ក      ខ  
 •      •  
 ចំណុចក    ចំណុចខ



ក      ខ  
 •      •  
 បន្ទាត់    កខ



## ខ្សែកាច់និងខ្សែកោង



ខ្សែកាច់



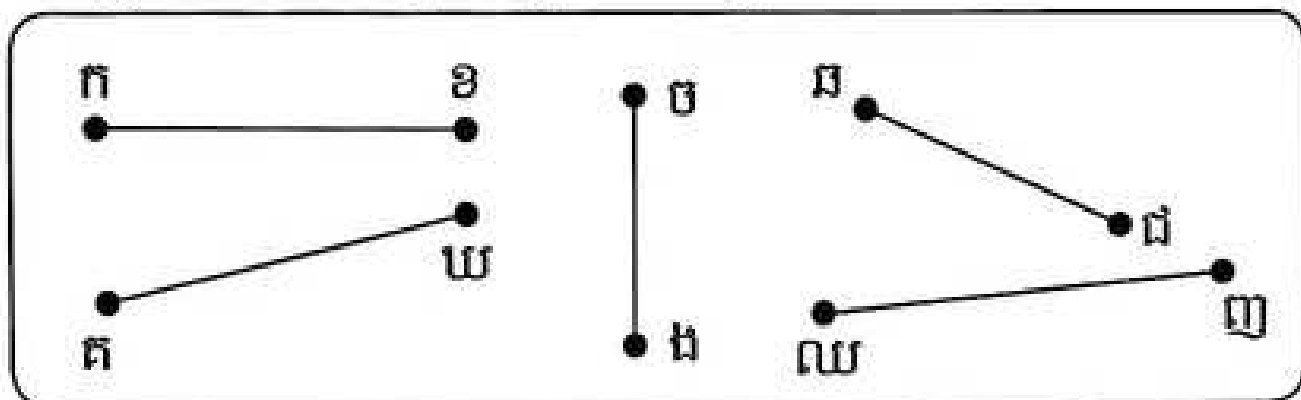
ខ្សែកោង





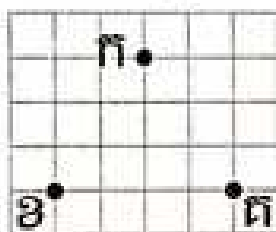
# លំហាត់

## ១. ចូរសរសេរឈ្មោះបន្ទាត់ខាងក្រោម

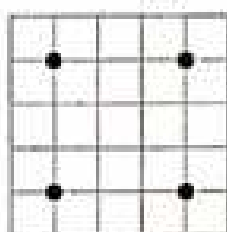


## ២. ចូរតួសភ្ជាប់ចំណុចដែលបង្កើតបាន


ក. ៣បន្ទាត់





ខ. ៤បន្ទាត់



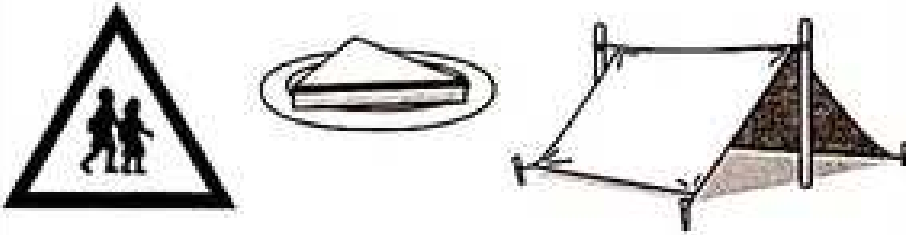
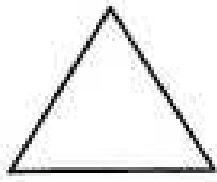


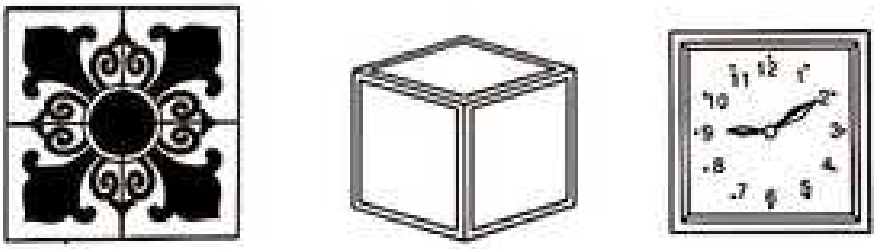



គ. ៥បន្ទាត់



## ៣. ចូរតួសភ្ជាប់ចំណុចតាមលំដាប់លេខ









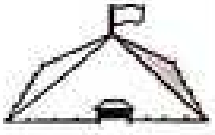







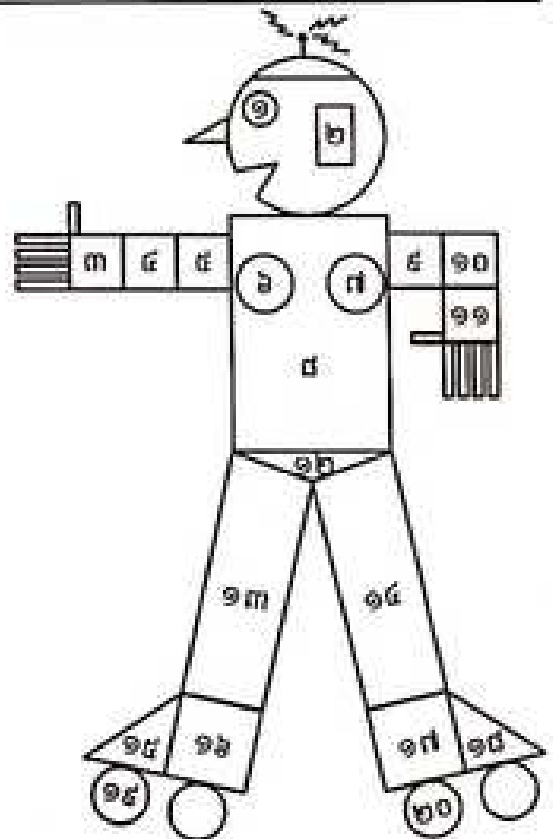
|  |   |
|--|---|
|    | <br><b>ត្រីកោណ</b>   |
|   | <br><b>ចតុកោណកែង</b> |
|  | <br><b>ការេ</b>    |
|  | <br><b>រង្វង់</b>  |



១. ចូរផ្ដល់រាងធរណីមាត្រជាមួយនឹងវត្ថុ

|  |   |  |
|--|---|--|
| ១.    | ក.  រង្វង់ | ៥.    |
| ២.    | ខ.         | ៦.    |
| ៣.    | គ.         | ៧.    |
| ៤.  | ឃ.      | ៨.  |




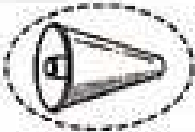
















២. សង្កេតមើលលេខនៅក្នុង  
រូបភាព។ តើមានរាងអ្វីខ្លះ  
ដែលបានបង្ហាញដោយ  
លេខនីមួយៗ?





## វត្ថុដែលមានរូបាត្របីងាយៗ

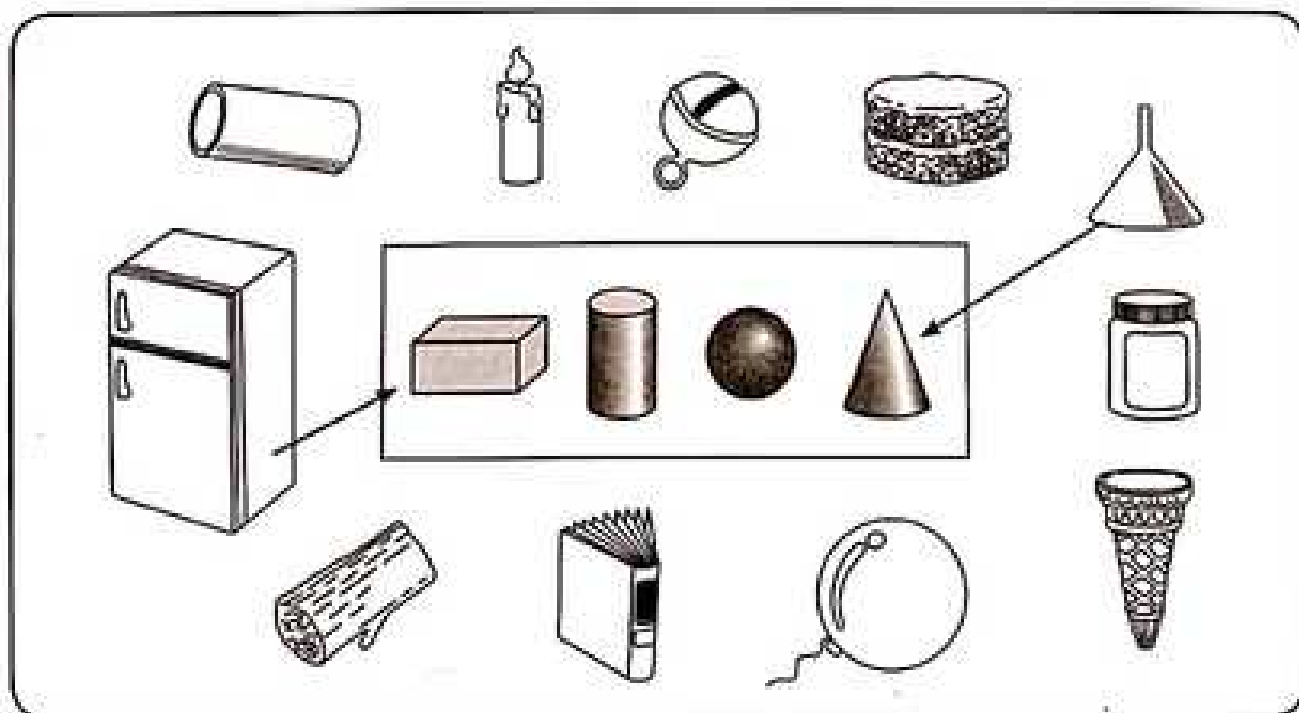
- គូស ○ វត្ថុដែលមានទ្រង់ទ្រាយដូចគ្នា

|   |  |   |  |
|---|--|---|--|
| ១.   |   |   |   |
| ២.   |   |   |   |
| ៣.   |   |   |   |
| ៤.   |   |    |   |
| ៥.  |  |  |  |



## លំហាត់

ចូរភ្ជាប់វត្ថុដែលមានទ្រង់ទ្រាយដូចគ្នា





មេរៀនទី





ចំនួន ១០ ដល់ ២០





ចំនួន ១១ ដល់ ១៥





១១ ដប់មួយ






១២ ដប់ពីរ



១៣ ដប់បី




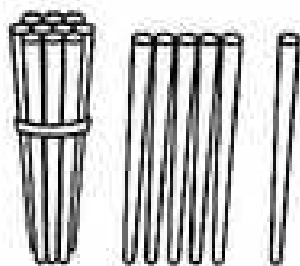
១៤ ដប់បួន




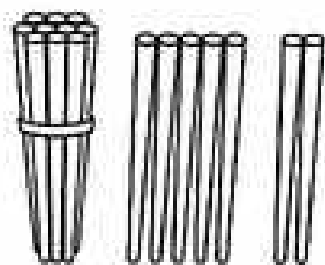
១៥ ដប់ប្រាំ




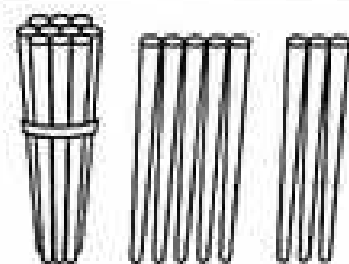
# ចំនួន ១៦ ដល់ ២០




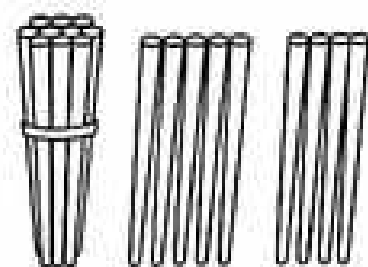
១៦ ដប់ប្រាំមួយ




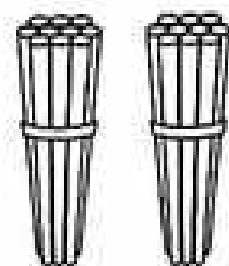
១៧ ដប់ប្រាំពីរ



១៨ ដប់ប្រាំបី



១៩ ដប់ប្រាំបួន

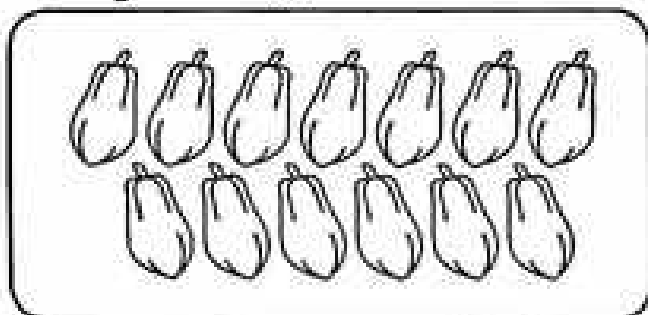


២០ ម្ភៃ




# លំហាត់

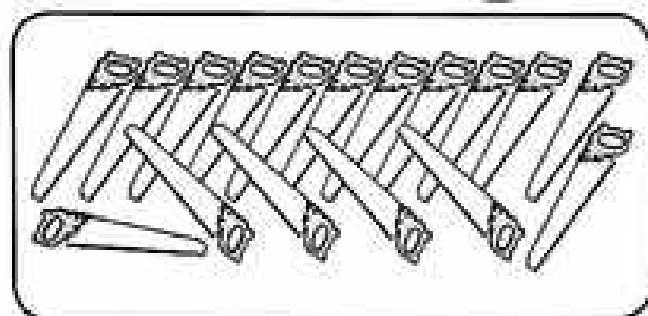
## ១. ចូររង់ចំនួន




១១    ១២    ១៣



១៣    ១៤    ១៥

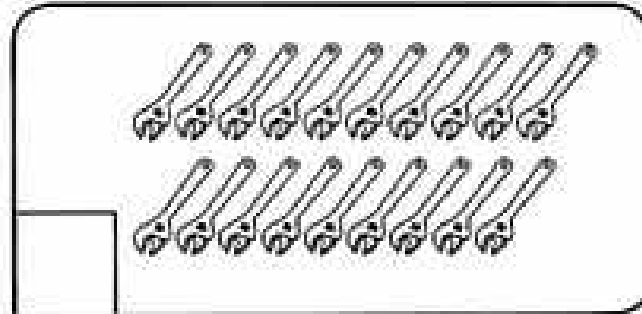
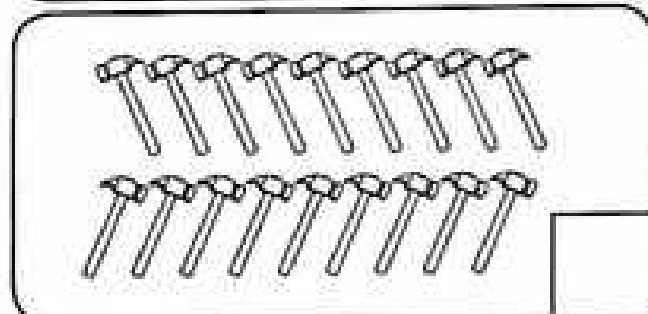
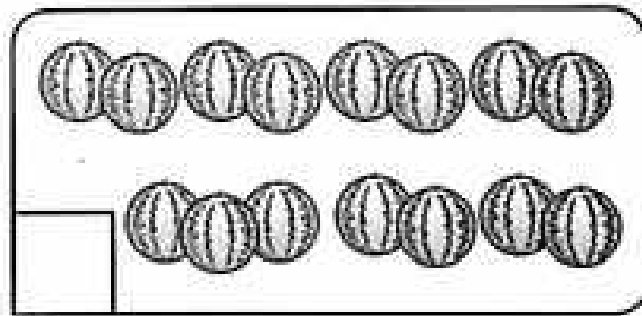


១៧    ១៨    ១៩



១៨    ១៩    ២០


## ២. ចូរសរសេរចំនួនក្នុង



## ៣. ចូរបំពេញចំនួន



មេរៀនទី





វិធីបូក វិធីដក

ចំនួនដល់ ២០



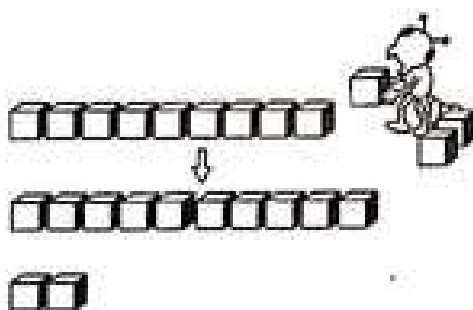
វិធីបូកដែលត្រូវមានលេខមួយខ្ទង់



$$៧ + ៤ = ១១$$



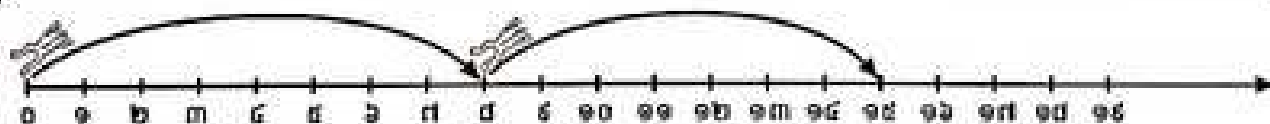
$$\begin{array}{r} 4 \\ + 7 \\ \hline 11 \end{array}$$



$$៨ + ៣ = ១១$$



$$\begin{array}{r} 3 \\ + 8 \\ \hline 11 \end{array}$$



$$៨ + ៧ = ១៥$$





# លំហាត់

## ១. ចូរបំពេញចំនួនក្នុង

៥ + ៣ =

3 + 5 =

៧ + ១ =

1 + 7 =

៥ +  =

## ២. ចូររកផលបូក

ក. 
$$\begin{array}{r} + ៧ \\ ៧ \\ \hline \end{array}$$

$$\begin{array}{r} + ៦ \\ ៩ \\ \hline \end{array}$$

$$\begin{array}{r} + ៩ \\ \square \\ \hline ១៨ \end{array}$$


$$\begin{array}{r} + ៧ \\ \square \\ \hline ១៦ \end{array}$$

ខ. 
$$\begin{array}{l} ៨ + ៤ = \square \\ ៩ + ៨ = \square \end{array}$$

$$\begin{array}{l} ៤ + \square = ១៣ \\ ៧ + \square = ១៦ \end{array}$$



# វិធីបូកក្រុម២០



$$12 + 3 = 15$$




$$\begin{array}{r} 13 \\ + 2 \\ \hline 15 \end{array}$$



$$16 + 4 = 20$$



$$\begin{array}{r} 11 \\ + 9 \\ \hline 20 \end{array}$$




$$4 + 11 = 15$$




# លំហាត់

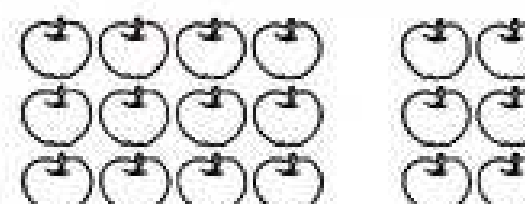
១. ចូរបំពេញចំនួនក្នុង




$13 + 4 = \square$



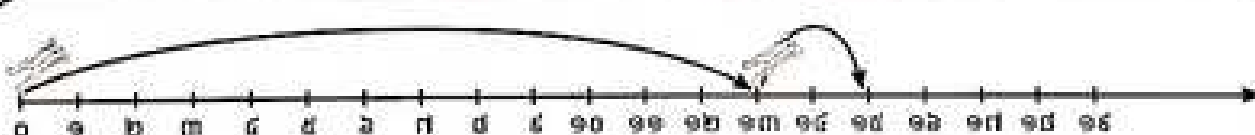
$$\begin{array}{r} 11 \\ + 4 \\ \hline \square \end{array}$$



$\square + 6 = \square$



$$\begin{array}{r} 14 \\ + \square \\ \hline \square \end{array}$$



$\square + \square = \square$

២. ចូររកផលបូក

ក.  $10 + 4 = \dots$

$11 + 5 = \dots$

$12 + 6 = \dots$

$13 + 4 = \dots$

ខ. 
$$\begin{array}{r} 14 \\ + 5 \\ \hline \square \end{array}$$

$$\begin{array}{r} 10 \\ + 6 \\ \hline \square \end{array}$$


$$\begin{array}{r} 12 \\ + \square \\ \hline 28 \end{array}$$

$$\begin{array}{r} 15 \\ + \square \\ \hline 26 \end{array}$$



# លំហាត់សាឡើងវិញ

១. ចូរបូករួចបំពេញ



$$10 + 3 + 4 = \square$$

|  |                    |                      |                    |                      |
|--|--------------------|----------------------|--------------------|----------------------|
| $\begin{array}{ c } \hline 11 \\ \hline \end{array}$ | $\xrightarrow{+9}$ | <input type="text"/> | $\xrightarrow{+2}$ | <input type="text"/> |
| $\begin{array}{ c } \hline 13 \\ \hline \end{array}$ | $\xrightarrow{+2}$ | <input type="text"/> | $\xrightarrow{+3}$ | <input type="text"/> |
| $\begin{array}{ c } \hline 14 \\ \hline \end{array}$ | $\xrightarrow{+9}$ | <input type="text"/> | $\xrightarrow{+5}$ | <input type="text"/> |

២. ចូរគូសភ្ជាប់ចម្លើយនឹងបំពេញតារាង

ក


|          |                      |           |
|----------|----------------------|-----------|
| $7 + 5$  | <input type="text"/> | $12 + 2$  |
| $5 + 5$  | <input type="text"/> | $10 + 10$ |
| $13 + 2$ | <input type="text"/> | $5 + 2$   |

ខ

| +  | ១  | ២  | ៣  | ៤  | ៥  |
|----|----|----|----|----|----|
| ១០ | ១១ |    |    |    | ១៥ |
| ១១ |    | ១៣ |    |    | ១៦ |
| ១២ | ១៣ |    | ១៥ |    |    |
| ១៣ |    | ១៥ |    | ១៧ |    |
| ១៤ | ១៥ |    |    |    | ១៩ |
| ១៥ |    | ១៧ |    |    | ២០ |

៣. ចំណោទ

ក



ណារីមានប៉ោងប៉ោង   
 សុខាមានប៉ោងប៉ោង   
 ប៉ោងប៉ោងទាំងអស់មាន

ខ



លើគោកមានទា  ក្បាល  
 ក្នុងទឹកមានទា  ក្បាល  
 ទាទាំងអស់មាន  ក្បាល



# វិធីដកដែលតូចមួយមានក្រឹម២០



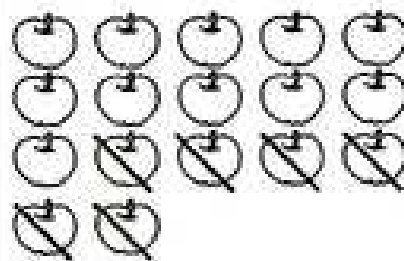
$$១៥ - ៣ = ១២$$



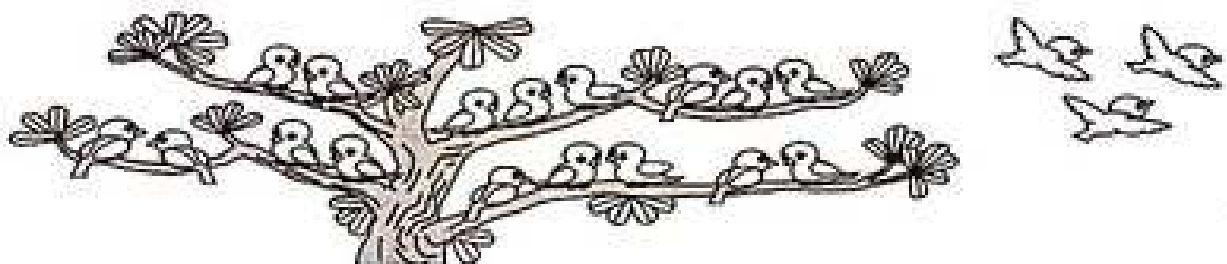
$$\begin{array}{r} ១៦ \\ - ៣ \\ \hline ១៣ \end{array}$$




$$១៧ - ៤ = ១៣$$



$$\begin{array}{r} ១៧ \\ - ៤ \\ \hline ១៣ \end{array}$$



$$២០ - ៣ = ១៧$$

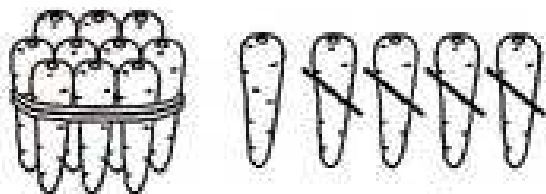


$$២០ - ៣ = ១៧$$



# លំហាត់

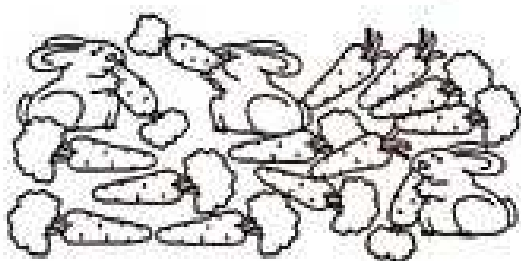
ចូរបំពេញចំនួនក្នុង



$$១៥ - ៤ = \square$$




$$១៣ - ៣ = \square$$



$$១៤ - ៣ = \square$$

$$\begin{aligned} ១៥ - ៤ &= \square \\ ១៧ - ៣ &= \square \\ ១៦ - \square &= ១៣ \end{aligned}$$

| ជាកន្លឹក ៦ |    |
|------------|----|
| ១៧         | ១១ |
| ១៨         |    |
| ១៩         |    |



$$១៨ - ២ = \square$$

$$\begin{array}{r} ១៦ \\ - ២ \\ \hline \square \end{array}$$

$$\begin{array}{r} ១៨ \\ - ៦ \\ \hline \square \end{array}$$

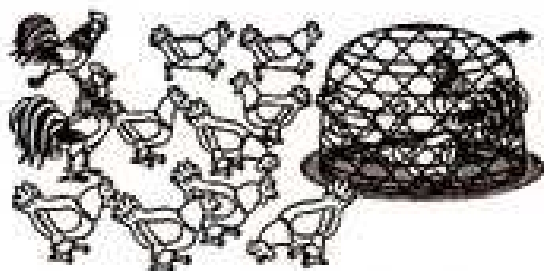
$$\begin{array}{r} ១៧ \\ - ៧ \\ \hline \square \end{array}$$

$$\begin{array}{r} ១៥ \\ - ០ \\ \hline \square \end{array}$$



# លំហាត់សាឡើងវិញ

១. ចូរដករួចបំពេញ



$$១៤ - \square = \square$$

|    |     |                      |     |                      |
|----|-----|----------------------|-----|----------------------|
| ១៥ | - ១ | <input type="text"/> | - ២ | <input type="text"/> |
| ១៤ | - ១ | <input type="text"/> | - ៣ | <input type="text"/> |
| ១៧ | - ២ | <input type="text"/> | - ៣ | <input type="text"/> |
| ១៩ | - ២ | <input type="text"/> | - ៥ | <input type="text"/> |

២. ចូរគូសភ្ជាប់ចម្លើយនិងបំពេញតារាង


ក

|        |    |        |
|--------|----|--------|
| ១៥ - ១ | ១៣ | ១៩ - ៣ |
| ១៨ - ១ | ១៥ | ១៧ - ២ |
| ១៦ - ៣ | ១៤ | ១៤ - ២ |
|        | ១៦ |        |
|        | ១៧ |        |
|        | ១២ |        |

ខ

| -  | ១  | ២  | ៣  | ៤  | ៥  |
|----|----|----|----|----|----|
| ១៥ | ១៤ |    | ១២ |    | ១០ |
| ១៦ |    | ១៤ |    |    |    |
| ១៧ | ១៦ |    |    | ១៣ |    |
| ១៨ |    | ១៦ |    |    | ១៣ |
| ១៩ |    | ១៧ |    | ១៥ |    |

៣. ចំណោទ



ស៊ីថាមានប៉ោងប៉ោងចំនួន   
 ប៉ោងប៉ោងហោះអស់ចំនួន   
 ប៉ោងប៉ោងនៅសល់ចំនួន

$$\square - \square = \square$$


# ប្រវែង




## វែង ខ្លី



វែងជាង



ខ្លីជាង



ក

ខ

គ

ឃ

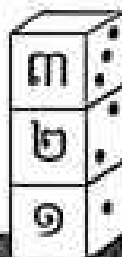
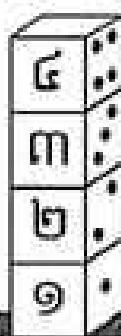


## ខ្ពស់ ទាប



ខ្ពស់ជាង

ទាបជាង



## ប្រៀបធៀប



វែងបំផុត



ខ្លីបំផុត



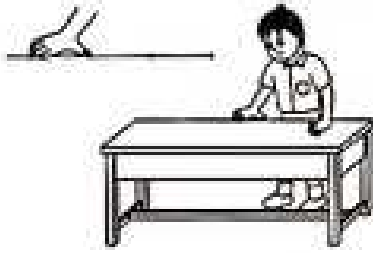
ទាបបំផុត

ខ្ពស់បំផុត






## វាស់ប្រវែង



វាស់ដោយប្រើចំណាម



វាស់ដោយប្រើជំហាន




វាស់ដោយប្រើព្យាម



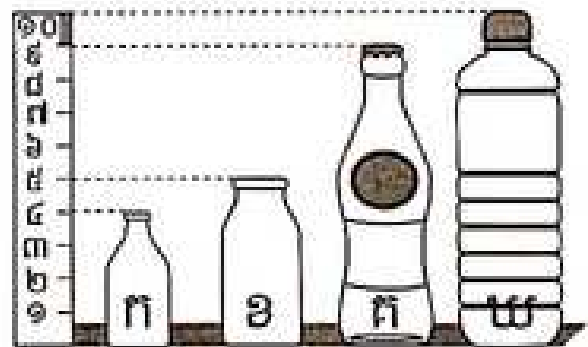
វាស់ដោយប្រើបន្ទាត់ក្រិត



## ប្រៀបធៀបប្រវែង



ខ្មៅដែវែងជាង  
ដីសពាប្បាប




- ឥបកមានប្រវែង៤ក្រិត
- ឥបខមានប្រវែង៥ក្រិត
- ឥបគមានប្រវែង៩ក្រិត
- ឥបឃមានប្រវែង១០ក្រិត




# លំហាត់


ចូរបំពេញលេខក្នុង ☐



☐ ចំអាម



☐ ជំហាន



ខ្មៅដែលមានប្រវែង ☐ ឃ្លាប






ជ័រលុបមានប្រវែង ☐ ឃ្លាប

ខ្មៅដែលវែងជាងជ័រលុប ☐ ឃ្លាប



សៀវភៅមានប្រវែង ☐ ឃ្លាប



ឃ

ក. មាន ☐ ២ ប្រអប់

ខ. មាន ☐ ប្រអប់

គ. មាន ☐ ប្រអប់

ឃ. មាន ☐ ប្រអប់



ធ្ងន់ ស្រាល

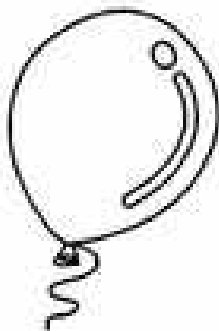


ស្រាលជាង

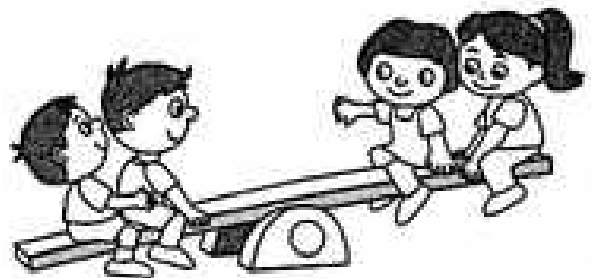
ធ្ងន់ជាង



ធ្ងន់ជាង



ស្រាលជាង

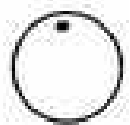



ធ្ងន់ជាង

ស្រាលជាង



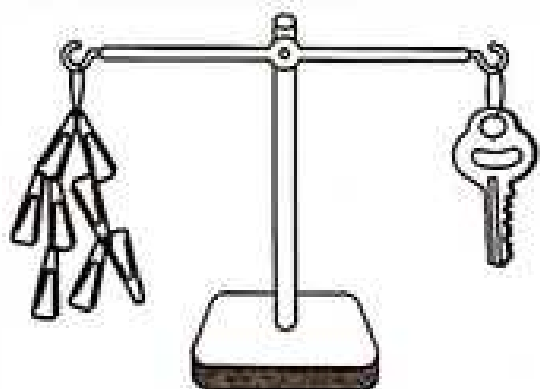
ធ្ងន់ជាងគេ



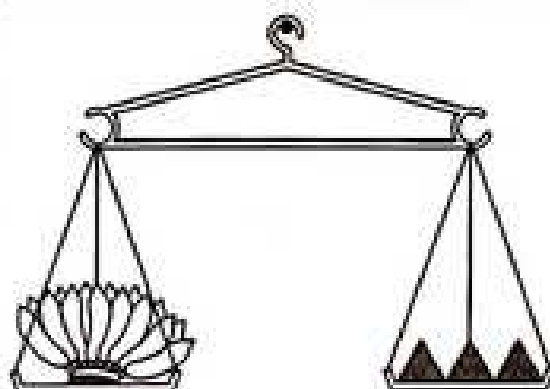
ស្រាល  
ជាងគេ




## ការថ្លឹងទម្ងន់



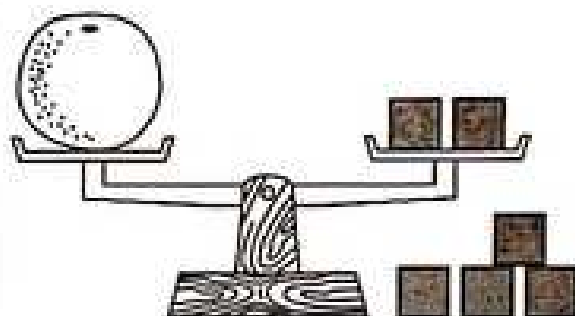
ឃ្លាប្រាំមានទម្ងន់ស្មើនឹងកូនសោ១



ចេកមានទម្ងន់ស្មើនឹង៣ខ្នាត



ស្ពៃមានទម្ងន់ស្មើនឹងប្លឺង៤



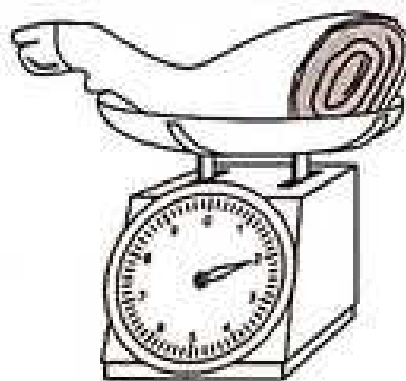
ក្រូចមានទម្ងន់ស្មើនឹង២ខ្នាត



## ការថ្លឹងទំងន់ដោយប្រើជញ្ជីង



១គីឡូក្រាម



២គីឡូក្រាម

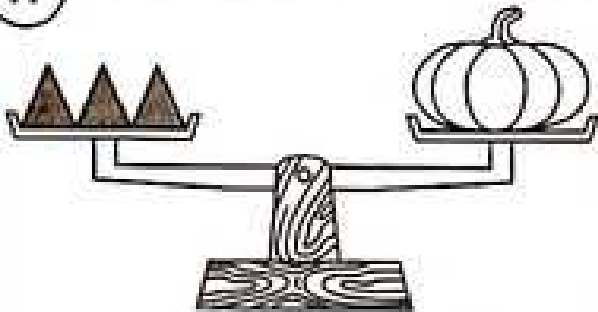


# លំហាត់

១. ចូរបំពេញចំនួនក្នុង

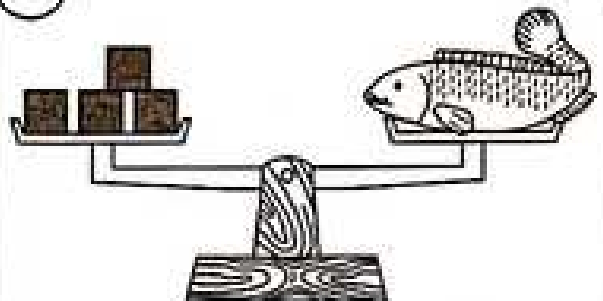
តាងរូបខាងក្រោម

ក



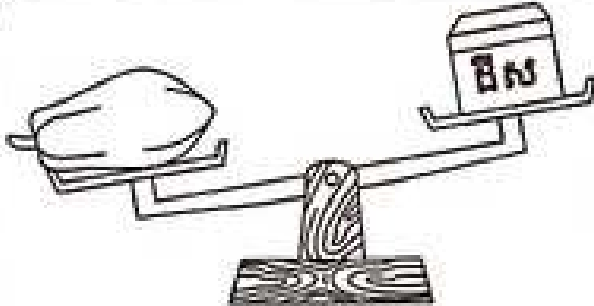
ល្បោមានទម្ងន់ស្មើនឹង  ខ្នាត

ខ

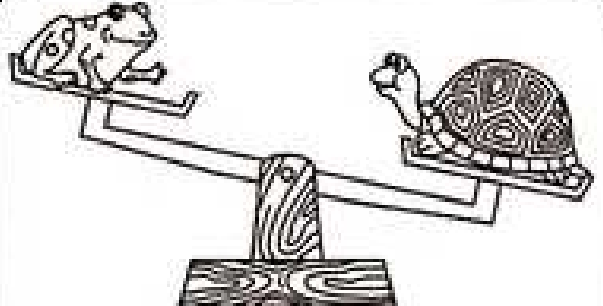


ត្រីមានទម្ងន់ស្មើនឹង  ខ្នាត

២. ចូរប្រៀបធៀបទម្ងន់ដោយប្រើពាក្យ “ធ្ងន់ជាងស្រាលជាង”



ផ្លែល្ងង់.....ប្រអប់ដីស



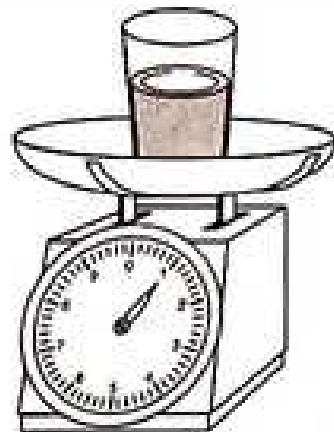
កង្កែប.....អណ្តើក

៣. ចូរពិនិត្យមើលជញ្ជីងរួចប្រាប់ទម្ងន់

ក



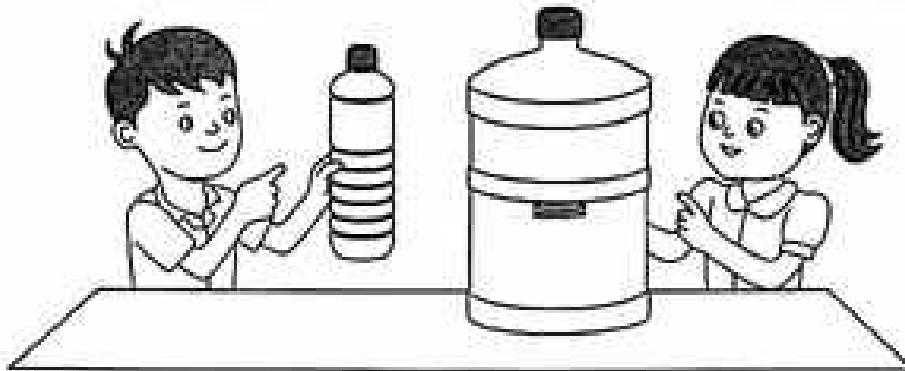
ខ



# ចំណុះ




## ការប្រៀបធៀបចំណុះ





ចំណុះតិចជាង

ចំណុះច្រើនជាង



ចំណុះកែវ ក ស្មើនឹងដប ខ




ចំណុះដប គ ច្រើនជាងកែវ ឃ



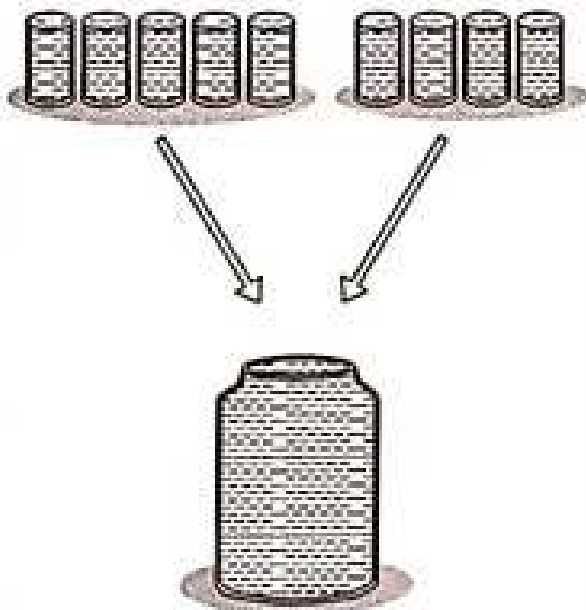
## ការវាស់ចំណុះ



កំសៀវទឹកមានចំណុះស្មើនឹង៥កែវឆ្នាត



ថូទឹកមានចំណុះស្មើនឹង៨កែវឆ្នាត



កែវនេះមានចំណុះស្មើនឹង៤កែវឆ្នាត




ពាងទឹកនេះមានចំណុះស្មើនឹង៤ក្បម



# លំហាត់

## ១. ចូរបំពេញចំនួនតាម ...



មានចំណុះស្មើនឹង...កែវខ្លាត




មានចំណុះស្មើនឹង...កែវខ្លាត

## ២. ចូរបំពេញចំនួនក្នុង



បូណាវាល់បាន⇒   កែវ



នារីវាល់បាន⇒   កែវ

ចំណុះទឹកនារីវាល់បានច្រើនជាងចំណុះទឹកបូណា  កែវ







ថ្ងៃ យប់



ពេលព្រឹក



ពេលថ្ងៃត្រង់




ពេលល្ងាច




ពេលយប់



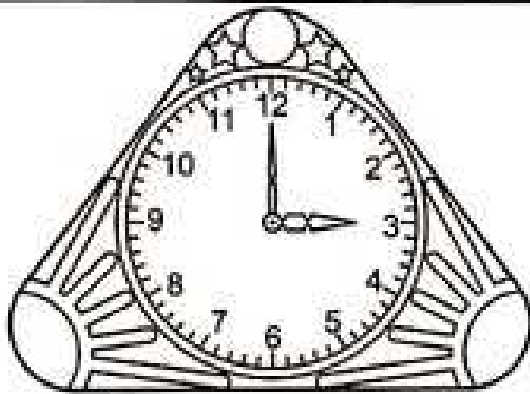
## ការអានម៉ោង



ម៉ោង៤គត់



ម៉ោង៥គត់




ម៉ោង៣គត់



ម៉ោង៩គត់



## ការប្រាប់ពេលវេលា



ម៉ោង៧ព្រឹក  
សិស្សគោរពទង់ជាតិ



នារីឱ្យ បាយជ្រូក  
ម៉ោង១១ថ្ងៃត្រង់



# លំហាត់

## ១. ចូរបំពេញម៉ោងនិងតួសទ្រនិចនាឡិកា

ក



អានថា  
ម៉ោង....




អានថា  
ម៉ោង....

ខ




ម៉ោង៤




ម៉ោង១០

## ២. ចូរពិនិត្យរូបភាពរួចប្រាប់ម៉ោង



លាងហុងធ្វើដំណើរពីភ្នំពេញទៅស្រុកប្រើរយៈពេល  
៥ម៉ោង។ ចូរតួសទ្រនិចនាឡិកាម៉ោងទៅដល់ ។



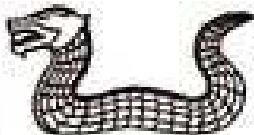













## ថ្ងៃក្នុងមួយសប្តាហ៍

| ខែ មេសា ឆ្នាំ ២០១៥ |        |     |            |       |      |         |
|--------------------|--------|-----|------------|-------|------|---------|
| ចន្ទ               | អង្គារ | ពុធ | ព្រហស្បតិ៍ | សុក្រ | សៅរ៍ | អាទិត្យ |
|                    |        | ១   | ២          | ៣     | ៤    | ៥       |
| ៦                  | ៧      | ៨   | ៩          | ១០    | ១១   | ១២      |
| ១៣                 | ១៤     | ១៥  | ១៦         | ១៧    | ១៨   | ១៩      |
| ២០                 | ២១     | ២២  | ២៣         | ២៤    | ២៥   | ២៦      |
| ២៧                 | ២៨     | ២៩  | ៣០         |       |      |         |
|                    |        |     |            |       |      |         |



## ខែក្នុងមួយឆ្នាំ

|   |  |  |   |
|---|--|--|---|
| <br>១. មករា  | <br>២. កុម្ភៈ | <br>៣. មីនា      | <br>៤. មេសា  |
| <br>៥. ឧសភា  | <br>៦. មិថុនា | <br>៧. កក្កដា    | <br>៨. សីហា  |
| <br>៩. កញ្ញា | <br>១០. តុលា  | <br>១១. វិច្ឆិកា | <br>១២. ធ្នូ |



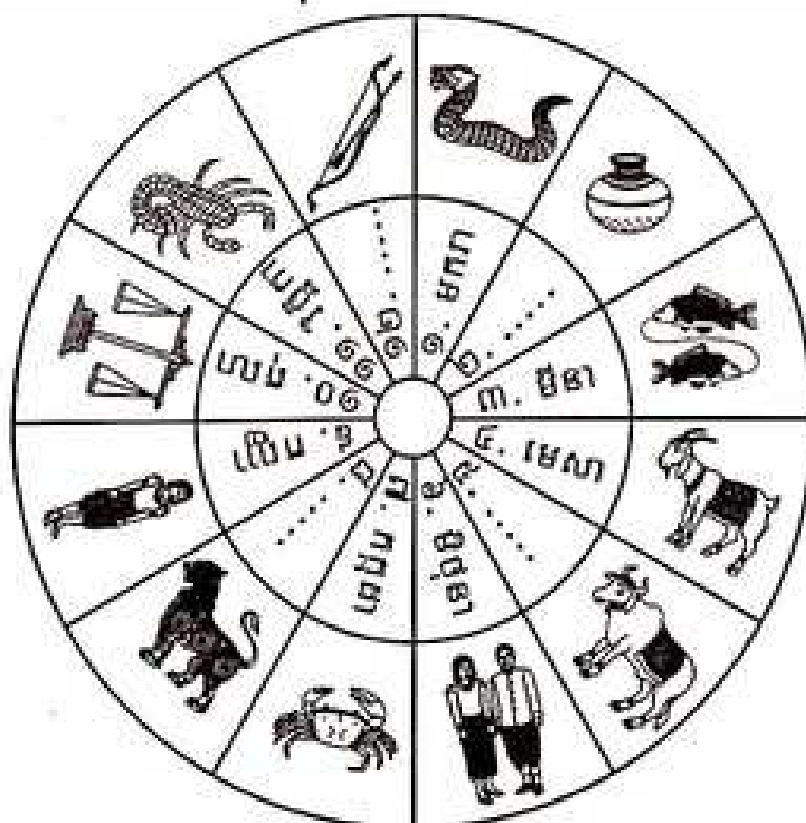
# លំហាត់

## ១. ចូរមើលប្រតិទិនរួចឆ្លើយសំណួរខាងក្រោម

| ខែ មករា ឆ្នាំ ២០១៥ |   |    |    |    |    |
|--------------------|---|----|----|----|----|
| អាទិត្យ            |   | ៤  | ១១ | ១៨ | ២៥ |
| ចន្ទ               |   | ៥  | ១២ | ១៩ | ២៦ |
| អង្គារ             |   | ៦  | ១៣ | ២០ | ២៧ |
| ពុធ                |   | ៧  | ១៤ | ២១ | ២៨ |
| ព្រហស្បតិ៍         | ១ | ៨  | ១៥ | ២២ | ២៩ |
| សុក្រ              | ២ | ៩  | ១៦ | ២៣ | ៣០ |
| សៅរ៍               | ៣ | ១០ | ១៧ | ២៤ | ៣១ |

- ក. មួយសប្តាហ៍មានប៉ុន្មានថ្ងៃ?  
ថ្ងៃអ្វីខ្លះ?
- ខ. ថ្ងៃទី ៧ ខែមករាជាថ្ងៃអ្វី?
- គ. តើខែមករាមានប៉ុន្មានថ្ងៃ?
- ឃ. តើខែនេះថ្ងៃសុក្រមានប៉ុន្មាន  
ថ្ងៃ? ថ្ងៃអ្វីប៉ុន្មានខ្លះ?
- ង. ថ្ងៃទីមួយនៃសប្តាហ៍ជាថ្ងៃអ្វី?
- ច. ថ្ងៃទី ៣១ ខែមករាជា  
ថ្ងៃអ្វី?


## ២. ចូរបំពេញឈ្មោះខែក្នុង.....ខាងក្រោមតាមលំដាប់ខែ





ការផ្ដួចផ្ដើម

ផ្ដួចផ្ដើមប្រដាប់ក្នុងលេងរួចតាងជាក្រាបរូបភាព



បង្កើតក្រាបដូចនេះ

ចំនួនប្រដាប់ក្នុងលេង

|   |  |  |  |
|---|--|--|--|
| ៦ |  |  |  |
| ៥ |  |  |  |
| ៤ |  |  |  |
| ៣ |  |  |  |
| ២ |  |  |  |
| ១ |  |  |  |
|   |  |  |  |

តាមក្រាបរូបភាព:

ក. តើ មានប៉ុន្មាន? ៦

ខ. តើ មានប៉ុន្មាន? \_\_\_\_\_

គ. តើ តិចជាង ប៉ុន្មាន? \_\_\_\_\_

ឃ. តើ ច្រើនជាង ប៉ុន្មាន? \_\_\_\_\_

ង. តើប្រដាប់ក្នុងលេងទាំងអស់មានប៉ុន្មាន? \_\_\_\_\_

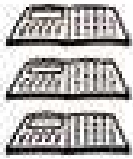




## ការតាងចំនួនដោយរូបភាព

សុខា ផឹតា និងវាសនាចូលចិត្តអានសៀវភៅ ។



ខាងក្រោមនេះជាក្រាបរូបភាពបង្ហាញពីចំនួនសៀវភៅដែលពួកគេបានអាននៅសប្តាហ៍មុន ។

|   |   |  |
|---|---|--|
|  |  |  |
| សុខា  | ផឹតា  | វាសនា  |

- ក. សុខាអានសៀវភៅបានចំនួន ៣ ក្បាល ។
- ខ. ផឹតាអានសៀវភៅបានចំនួន ៧ ក្បាល ។
- គ. វាសនាអានសៀវភៅបានចំនួន ៥ ក្បាល ។
- ឃ. ផឹតាអានសៀវភៅបានច្រើនជាងគេ ។
- ង. វាសនាអានសៀវភៅបានច្រើនជាងសុខា ២ ក្បាល ។
- ច. ពួកគេទាំងបីនាក់អានសៀវភៅបាន ១៥ ក្បាល ។



# លំហាត់

## ១. ខាងក្រោមជាចំណីអាហារសិស្សចូលចិត្ត




ក. ចូរផាត់ពណ៌ក្នុង ☐ តាងចំនួនចំណីអាហារ

|  |  |  |  |  |  |
|--|--|--|--|--|--|
|  |  |  |  |  |  |
|  |  |  |  |  |  |
|  |  |  |  |  |  |
|  |  |  |  |  |  |
|  |  |  |  |  |  |
|  |  |  |  |  |  |

ខ. តើ មានចំនួនប៉ុន្មាន?

គ. តើ ប្រើនជាង ចំនួនប៉ុន្មាន?

## ២. ខាងក្រោមជាចំនួនសត្វក្នុងសួនមួយ



ក. ចូរផាត់ពណ៌ក្នុង ☐ តាងចំនួនសត្វនីមួយៗ

|  |  |  |  |
|--|--|--|--|
|  |  |  |  |
|  |  |  |  |
|  |  |  |  |
|  |  |  |  |
|  |  |  |  |
|  |  |  |  |
|  |  |  |  |

ខ. តើសត្វ មានចំនួនប៉ុន្មាន?

គ. តើសត្វ ប្រើនជាងសត្វ ចំនួនប៉ុន្មាន?



## បំនួននិងតម្លៃ




## លេខតាមខ្ទង់







បំនួន ២១ ដល់ ៣០

|  | បំនួន | ពាក្យ        |
|--|-------|--------------|
|  | ២១    | ម្ភៃមួយ      |
|  | ២២    | ម្ភៃពីរ      |
|  | ២៣    | ម្ភៃបី       |
|  | ២៤    | ម្ភៃបួន      |
|  | ២៥    | ម្ភៃប្រាំ    |
|  | ២៦    | ម្ភៃប្រាំមួយ |
|  | ២៧    | ម្ភៃប្រាំពីរ |
|  | ២៨    | ម្ភៃប្រាំបី  |
|  | ២៩    | ម្ភៃប្រាំបួន |
|  | ៣០    | សាមសិប       |



|   | បំនួន | ពាក្យ  |
|---|-------|--------|
|  | ៤០    | សែសិប  |
|  | ៥០    | ហាសិប  |
|  | ៦០    | ហុកសិប |

|   |    |                |
|---|----|----------------|
|  | ៤៤ | សែសិបបួន       |
|  | ៥៦ | ហាសិបប្រាំមួយ  |
|  | ៦៣ | ហុកសិបបី       |
|  | ៦៧ | ហុកសិបប្រាំពីរ |



# ចំនួន ៦០ ដល់ ១០០


|  | ចំនួន | ពាក្យ   |
|--|-------|---------|
|  | ៧០    | ចិតសិប  |
|  | ៨០    | ប៉ែតសិប |
|  | ៩០    | កៅសិប   |
|  | ១០០   | មួយរយ   |

|  |    |               |
|--|----|---------------|
|  | ៦៥ | ហុកសិបប្រាំ   |
|  | ៧៣ | ចិតសិបបី      |
|  | ៨៤ | ប៉ែតសិបបួន    |
|  | ៩៦ | កៅសិបប្រាំបួន |




# លំហាត់

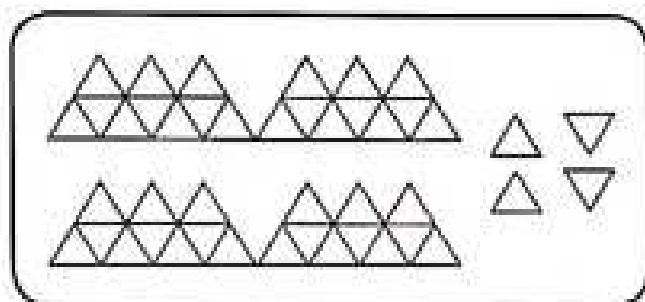
## ១. ចូររង់ចំនួនតាមរូប



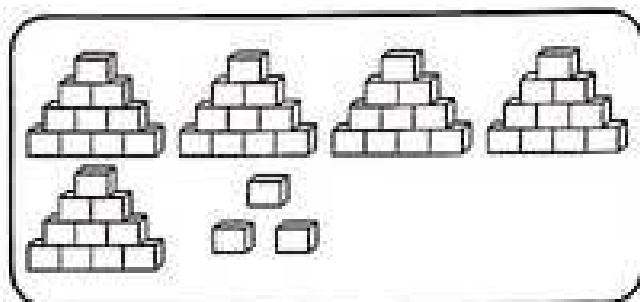
២៣ ២៤ ២៥



២៨ ៣៣ ៤៣

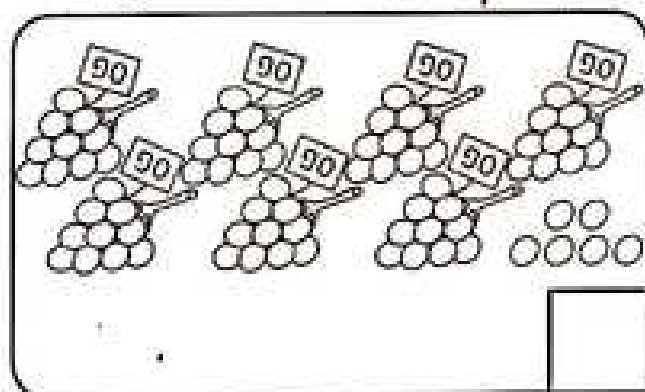


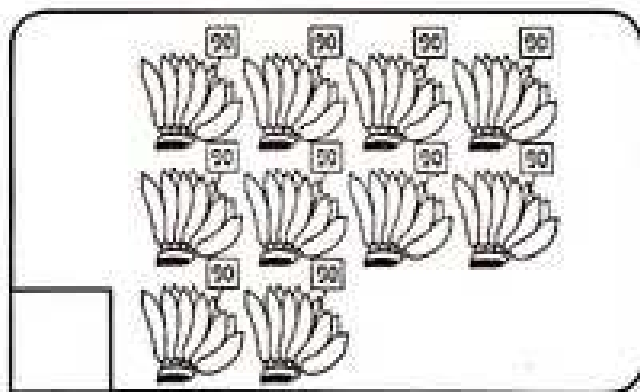
៤៣ ៤៤ ៥៤



៣៣ ៤៣ ៥៣

## ២. ចូរសរសេរចំនួនក្នុង






## ៣. ចូរប្រៀបធៀបចំនួនដោយប្រើសញ្ញា < > និង =

ក. ២៤  ៣៥    ខ. ៥៨  ៤៨    គ. ៦០  ៤៣

ឃ. ៦៧  ៦៧    ង. ៧៣  ៨៧    ច. ៨៩  ៩៩



## ខ្ទង់រាយ ខ្ទង់ដប់

ក. ៣៤

| ខ្ទង់ដប់ | ខ្ទង់រាយ |
|----------|----------|
|          |          |
| ៣        | ៤        |

ខ. ៦៧

| ខ្ទង់ដប់ | ខ្ទង់រាយ |
|----------|----------|
|          |          |
| ៦        | ៧        |



## លំហាត់

ចូរបំពេញចំនួនក្នុងតារាងខាងក្រោម

ក. ៥៦

| ខ្ទង់ដប់ | ខ្ទង់រាយ |
|----------|----------|
| ៥        | ៦        |

ខ. ៨៤

| ខ្ទង់ដប់ | ខ្ទង់រាយ |
|----------|----------|
|          |          |

គ. ៩៤

| ខ្ទង់ដប់ | ខ្ទង់រាយ |
|----------|----------|
|          |          |

ឃ. ៧៨

| ខ្ទង់ដប់ | ខ្ទង់រាយ |
|----------|----------|
|          |          |

ង. ៤៧








| ខ្ទង់ដប់ | ខ្ទង់រាយ |
|----------|----------|
|          |          |

ច. ៦៩

| ខ្ទង់ដប់ | ខ្ទង់រាយ |
|----------|----------|
|          |          |



# តម្លៃលេខតាមខ្ទង់

| ខ្ទង់ដប់   | ខ្ទង់រាយ   | សំគាល់   |
|--|--|--|
|  <p>៤</p>   |  <p>៤</p>   | <p>លេខ ៤ នៅខ្ទង់ដប់មានតម្លៃ ៤០</p> <p>លេខ ៤ នៅខ្ទង់រាយមានតម្លៃ ៤</p> |
|  <p>៥</p>  |  <p>៨</p>  | <p>លេខ ៥ នៅខ្ទង់ដប់មានតម្លៃ ៥០</p> <p>លេខ ៨ នៅខ្ទង់រាយមានតម្លៃ ៨</p> |
|  <p>៦</p> |  <p>៤</p> | <p>លេខ ៦ នៅខ្ទង់ដប់មានតម្លៃ ៦០</p> <p>លេខ ៤ នៅខ្ទង់រាយមានតម្លៃ ៤</p> |
|  <p>៧</p> | <p>០</p>   | <p>លេខ ៧ នៅខ្ទង់ដប់មានតម្លៃ ៧០</p> <p>លេខ ០ នៅខ្ទង់រាយមានតម្លៃ ០</p> |



# លំហាត់

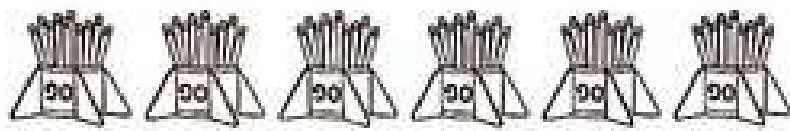
ចូរសរសេរចំនួនក្នុងតារាងរួចបំពេញចន្លោះ

ក.  ..... ៥៥.

| ខ្ទង់ដប់ | ខ្ទង់រាយ |
|----------|----------|
| ៥        | ៥        |

លេខ ៥ នៅខ្ទង់រាយមានតម្លៃ ..៥..


លេខ ៥ នៅខ្ទង់ដប់មានតម្លៃ ..៥០..

ខ.  .....

| ខ្ទង់ដប់ | ខ្ទង់រាយ |
|----------|----------|
|          |          |

លេខ ០ នៅខ្ទង់រាយមានតម្លៃ .....

លេខ ៦ នៅខ្ទង់ដប់មានតម្លៃ .....

គ.  .....

| ខ្ទង់ដប់ | ខ្ទង់រាយ |
|----------|----------|
|          |          |

លេខ ៣ នៅខ្ទង់រាយមានតម្លៃ .....

លេខ ៥ នៅខ្ទង់ដប់មានតម្លៃ .....

ឃ.  .....

| ខ្ទង់ដប់ | ខ្ទង់រាយ |
|----------|----------|
|          |          |

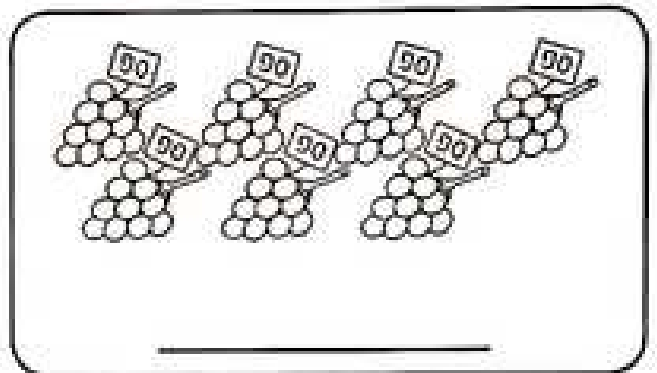

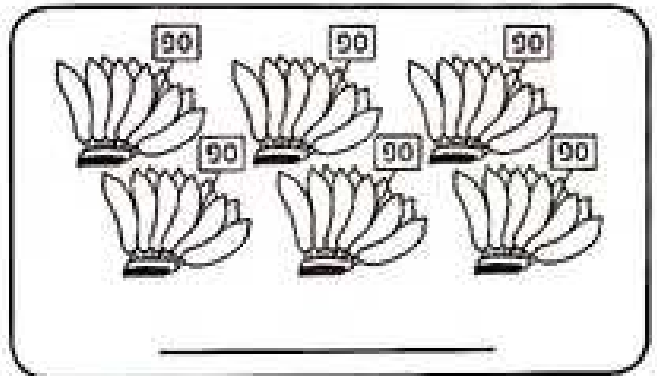
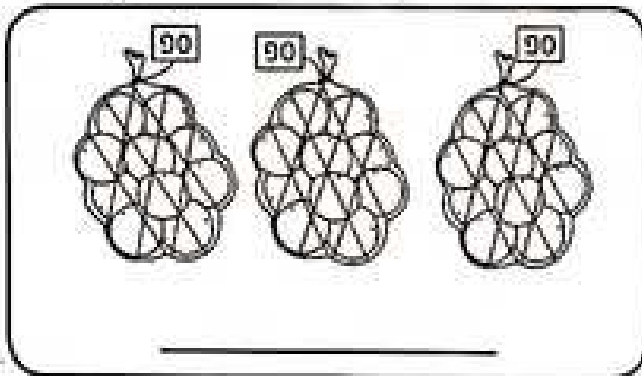
លេខ ៣ នៅខ្ទង់រាយមានតម្លៃ .....

លេខ ៧ នៅខ្ទង់ដប់មានតម្លៃ .....



# លំហាត់សាឡើងវិញ

## ១. ចូរសរសេរចំនួន



## ២. ចូរសរសេរចំនួនក្នុងតារាងរួចបំពេញចន្លោះ

ក

| ខ្ទង់ដប់ | ខ្ទង់រាយ |
|----------|----------|
| ២        | ៣        |

..... ២៣ .....

ខ

| ខ្ទង់ដប់ | ខ្ទង់រាយ |
|----------|----------|
|          |          |

.....

គ

| ខ្ទង់ដប់ | ខ្ទង់រាយ |
|----------|----------|
|          |          |

.....

ឃ

| ខ្ទង់ដប់ | ខ្ទង់រាយ |
|----------|----------|
|          |          |

.....




មេរៀនទី

១៨

# រូបិយវត្ថុ



ប្រភេទក្រដាសច្រក់រៀល





# លំហាត់

## ១. ចូររង់លើអក្សរតាងក្រដាសប្រាក់

ហាសិបរៀល



ក



ខ

មួយរយរៀល



ក



ខ

## ២. ចូររង់វត្ថុណាដែលអាចទិញបាន



១០០៛

ក

៥០៛

ខ




១០០៛

ក

១០០៛

ខ

## ៣. ចំណោទ




តើសុខទិញក្រូចបានប៉ុន្មាន?



តើនារីត្រូវអាប់លុយឱ្យផលប៉ុន្មាន?

លំនាំ គំរូ


លំនាំតាមលេខ




୧୯୧୯୧୯୧୯୧୯୧୯  
୧୯୩୧୯୩୧୯୩୧୯୩  
୧୯୫୯୦୧୯୬୯

୧ ୨ ୩ ୪ ୫ ୬ ୭ ୮ ୯ ୦

**លំនាំតាមរូប**



លំនាំតាមលេខស្លូត





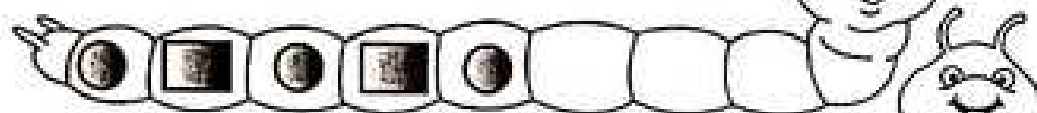
# លំហាត់

## ១. ចូរបំពេញលំនាំគំរូខាងក្រោម៖

ក. ១២៣ ; ១២៣ ; ១□□ ; □□□។

ខ. ៣៣៥ ; ៣៣៥ ; ៣□៥ ; □៣□។

គ.



ឃ.



## ២. ចូររង់លំនាំគំរូដែលត្រូវ


១.



២.



៣.



## ៣. ចូរសរសេរលេខតាមលំនាំគំរូដែលឱ្យ

