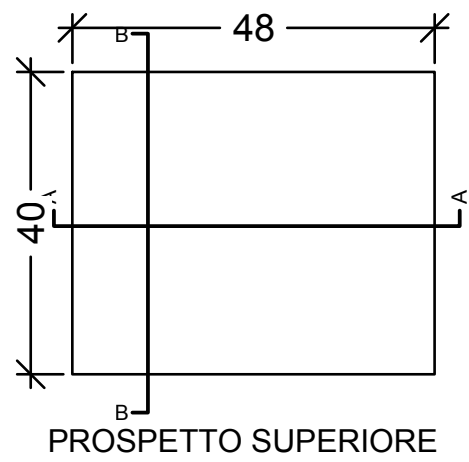
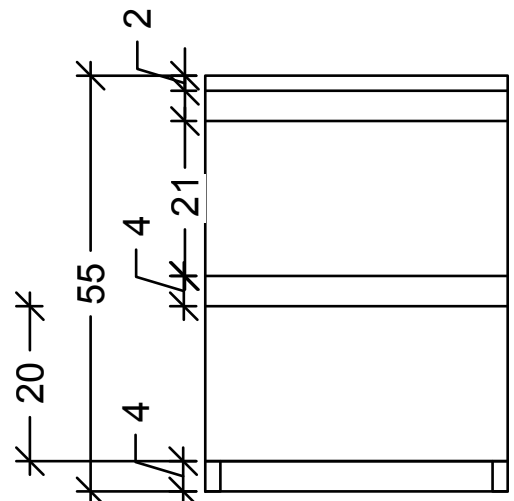


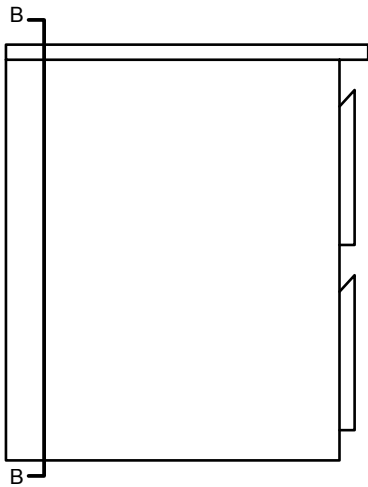
DIRECTORY: /USERS/VALERIOBSTEIN/V/D_4_CAMERA/MALM_101-786-01.DWG | PLOTTED ON: 5/22/2017 11:20:31 PM | BY USER: VALERIA ROSSI



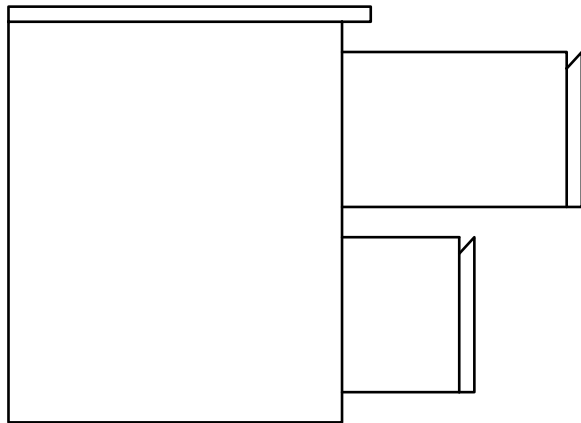
PROSPETTO SUPERIORE



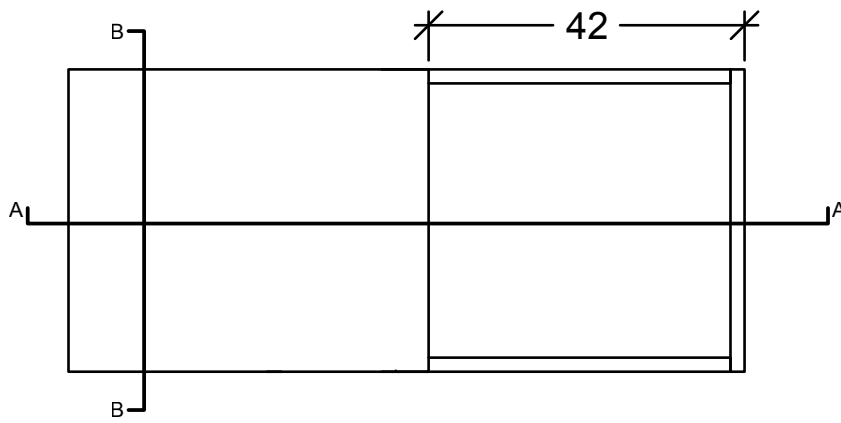
PROSPETTO FRONTALE



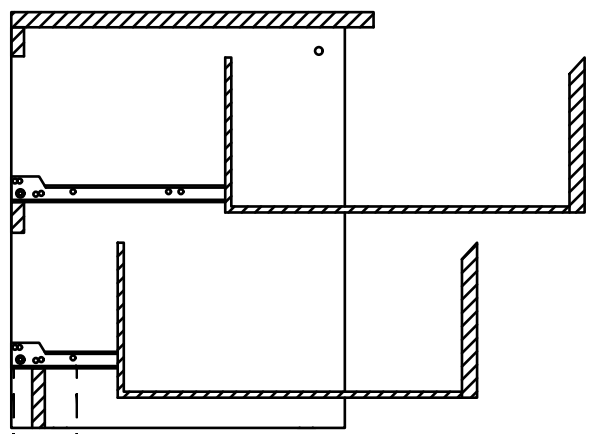
PROSPETTO LATERALE



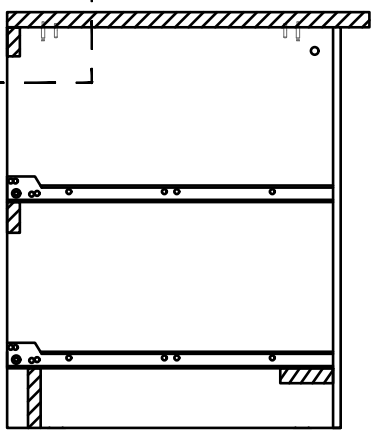
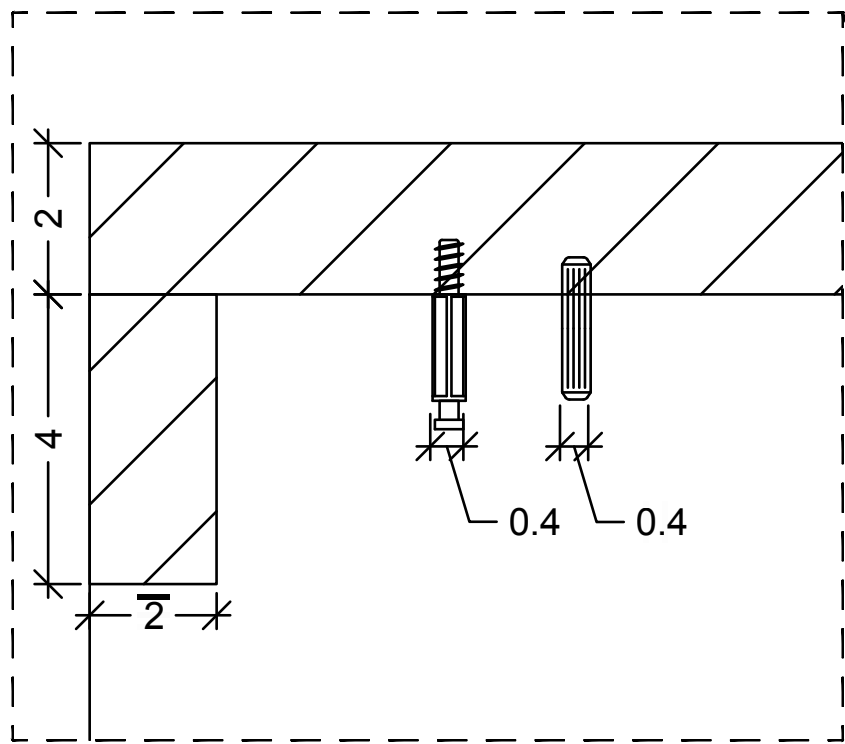
PROSPETTO LATERALE



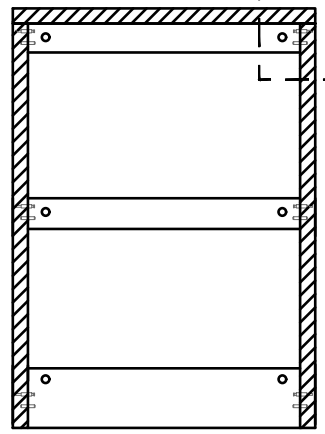
PROSPETTO SUPERIORE



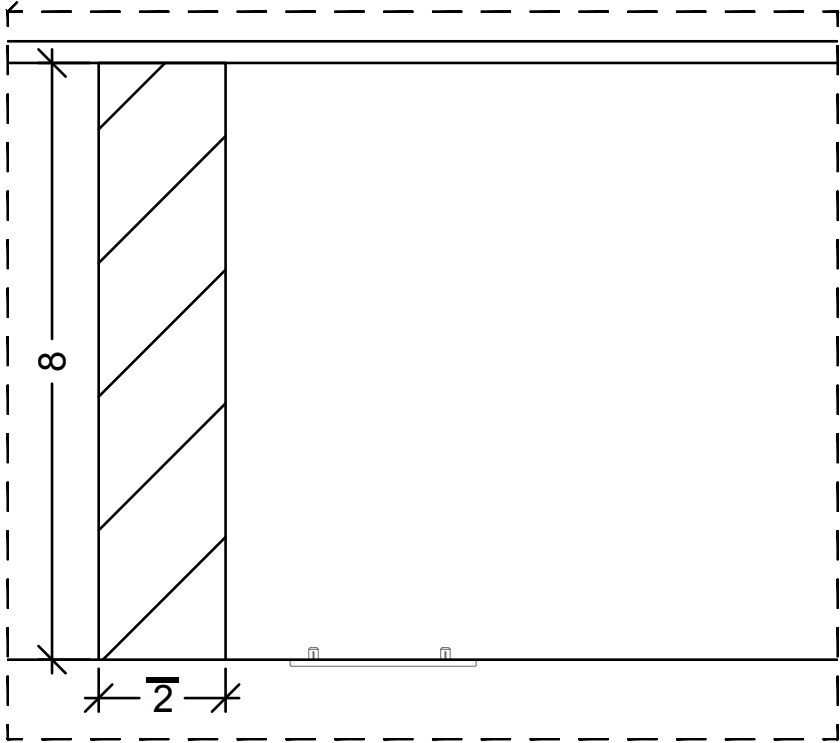
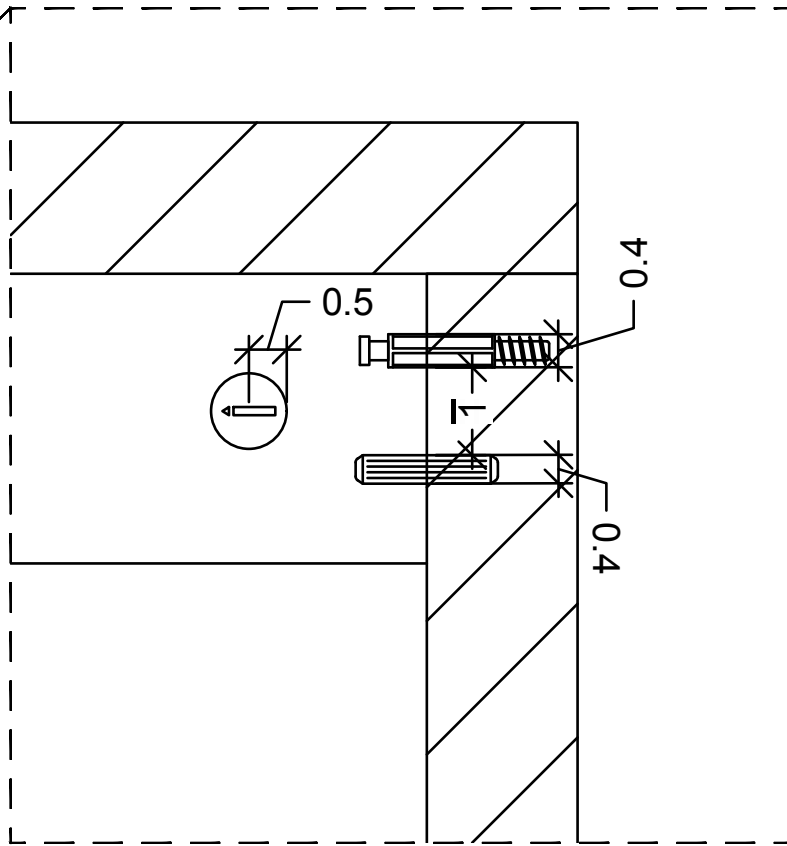
SEZIONE AA




SEZIONE AA



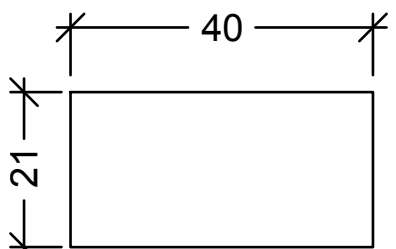
SEZIONE BB



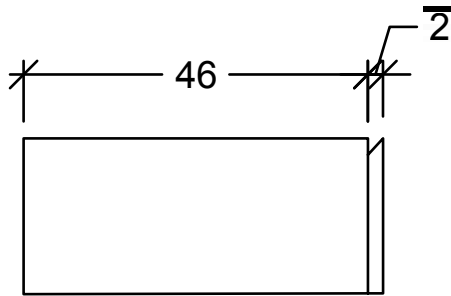
CASSETTO




PROSPETTO SUPERIORE



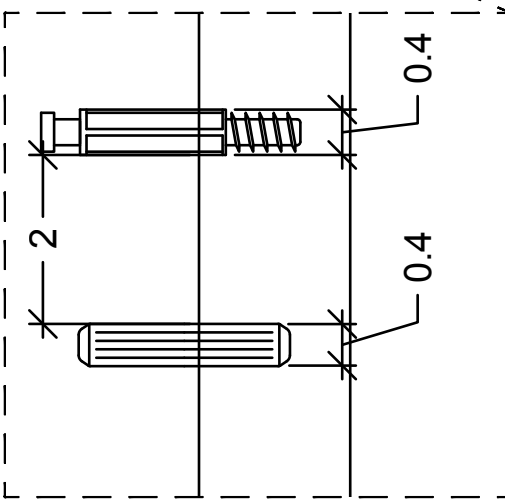
PROSPETTO FRONTALE



PROSPETTO LATERALE



SEZIONE CC



POLITECNICO DI MILANO
SCUOLA DEL DESIGN
C.L. DESIGN DEGLI INTERNI
PROGETTO:



VILLA VERDE CAMERA

CORSO: STRUMENTI E METODI
DEL PROGETTO

DOCENTE:
MARCO FERRARA

STUDENTI: VALERIA ROSSI

OGGETTO:
COMODINO MALM

NOTE:
-

NOME FILE:
MALM_101-786-01.dwg

VERS DATA

A 2017.05.23
TAVOLA NO.: 01 DI 08

A701

DATA: 2017/05/22 SCALA: 1:10
REV: FORMATO: A2

DIRECTORY:/USERS/VALEROBSTEN/VV-D_4_CAMERA/MALM_101-786-01.DWG| PLOTTED ON: 5/22/2017 11:20:32 PM | BY USER: VALERIA ROSSI

VILLA VERDE
CAMERA

CORSO:

STRUMENTI E METODI
DEL PROGETTO

DOCENTE:

MARCO FERRARA

STUDENTI:

VALERIA ROSSI

OGGETTO:

ABACO ELEMENTI
COMODINO MALM

NOTE:

-

NOME FILE:

MALM_101-786-01.dwg

VERS

DATA

A

2017.05.23

TAVOLA NO.:

02 DI 08


A702

DATA: 2017/05/22


SCALA: 1:10

REV: A


FORMATO: A3




PEZZO FRONTALE




2x PEZZO LATERALE



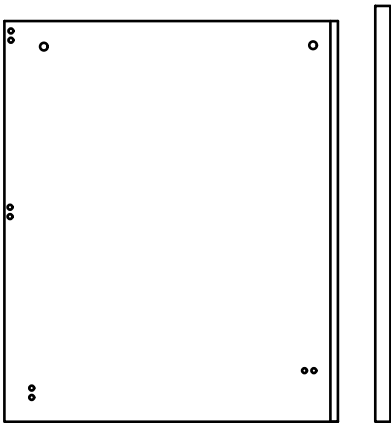
PEZZO DIETRO




BASE




PIANO D'APPOGGIO




2x LATI




COPERTURA DIETRO



2x ASSE (piccola)



ASSE (grande)



ASSE (davanti)