


# Prototype: Ceiling Fan Control

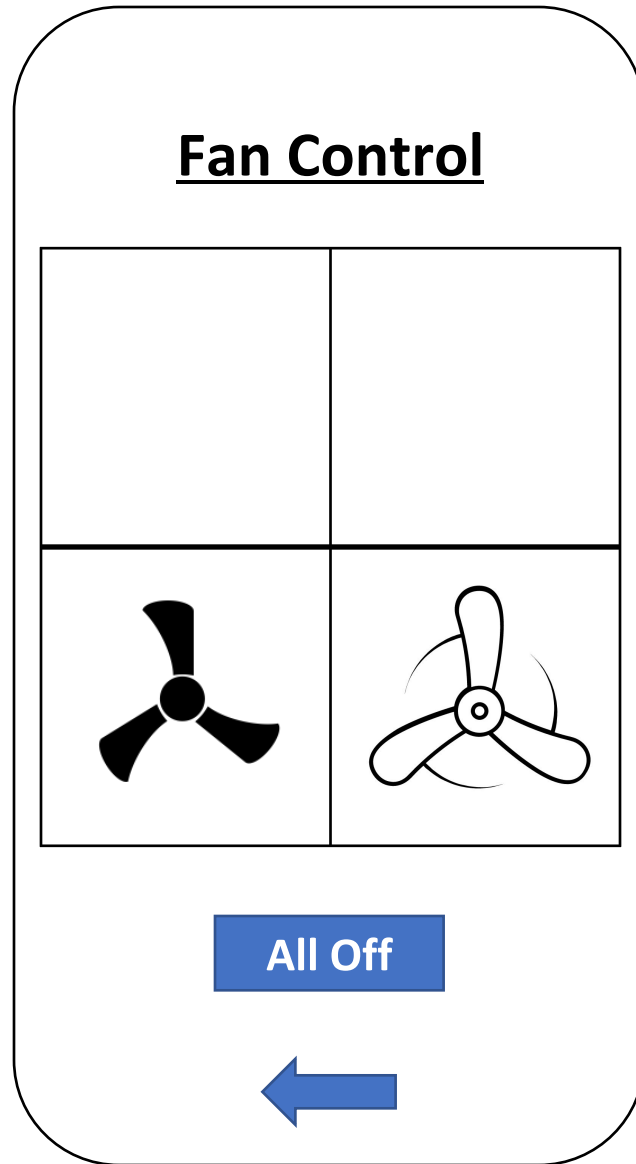
# Background

- This is a feature that allows users to remotely operate ceiling fans throughout the home/office.
- Fan icons are in motion on-screen when fans are currently on. Fans which are not move on-screen.
- Fans could be simply listed or appear in a blueprint/floorplan view of the home/office.
- The back button  returns to previous screen unless otherwise specified.

# Main Screen

(blueprint view)

User selects a fan to modify its properties or may choose 'All Off. Back button returns to home screen.




# Main Screen

(blueprint view)

The screen presents a floorplan of the space with all fans visible.

User selects a fan to modify its properties or may choose 'All Off' to shut down all fans in space.

Back button returns to home screen.



# Modify Fan

User can view the status of the selected fan and change its properties. Each of the three properties is a drop-down menu.

To assist, the user is notified of the current temperature in the home as indicated by the thermostat.

## Modify Fan

Current temp: 81

Location: Living Room

Status: On

Speed: Low

**Apply Changes**

**Cancel**

# Credits

- Fan images created by Yi Chen and Dave Soderberg and licensed via [Creative Commons 3.0](#)