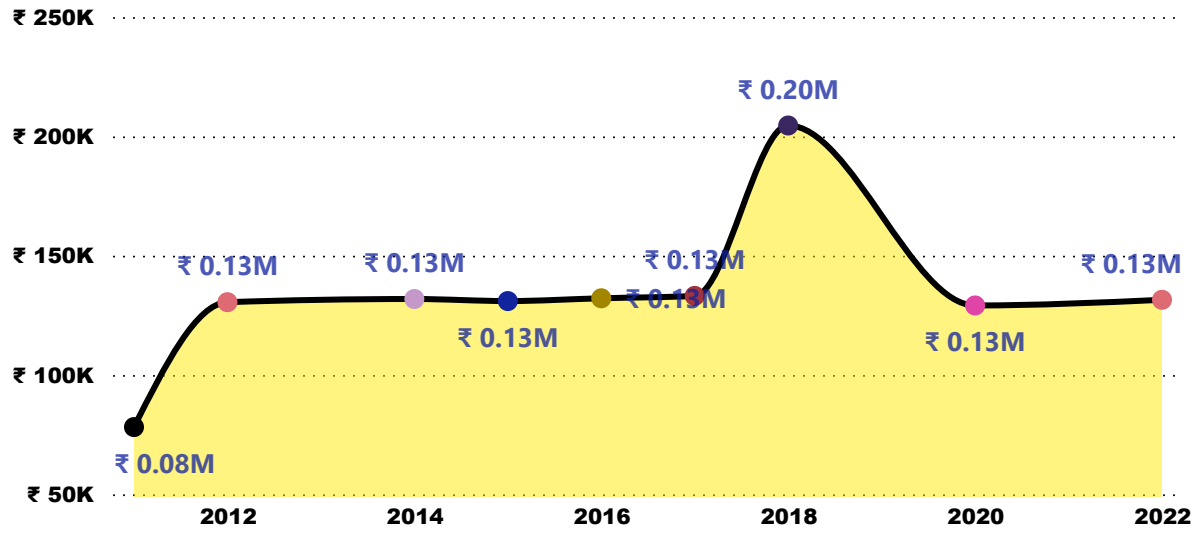
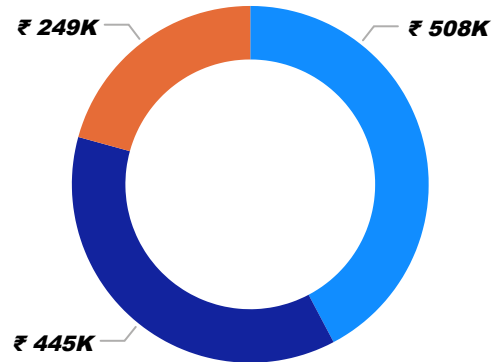


Outlet Establishment Year

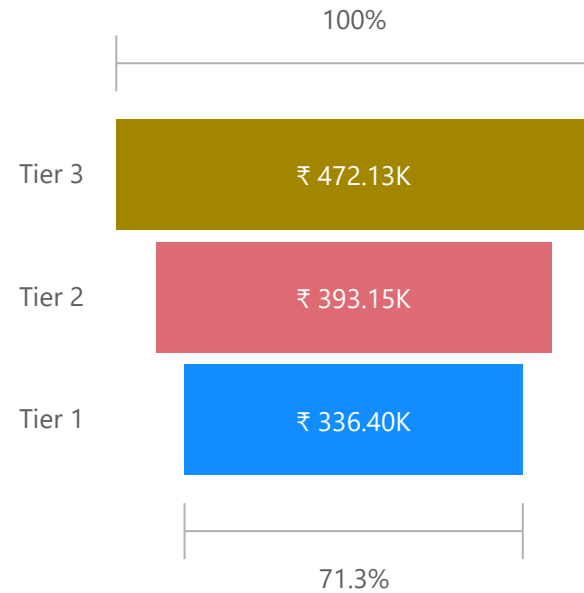


Outlet Size

● Medium ● Small ● High



Outlet Location



Outlet Type	Total Sales	Total Item	Average Rating	Average Sales
Grocery Store	₹ 1,51,939.15	1083	4	₹ 140.29
Supermarket Type1	₹ 7,87,549.89	5577	4	₹ 141.21
Supermarket Type2	₹ 1,31,477.78	928	4	₹ 141.68
Supermarket Type3	₹ 1,30,714.67	935	4	₹ 139.80

BLINKIT

India's Last Minute App

FILTER PANEL

Outlet Location Type

- ☒ Tier 1
- ☒ Tier 2
- ☒ Tier 3

Outlet Size

- ☐ High
- ☐ Medium
- ☐ Small

Outlet Type

- ☐ Grocery Store
- ☐ Supermarket Ty...
- ☐ Supermarket Ty...
- ☐ Supermarket Ty...

Rating

- ☐ 1
- ☐ 2
- ☐ 3

₹ 1.20M

TOTAL SALES

₹ 141.0

AVERAGE SALES

4

AVERAGE RATING

9K

TOTAL ITEM

Average Rating

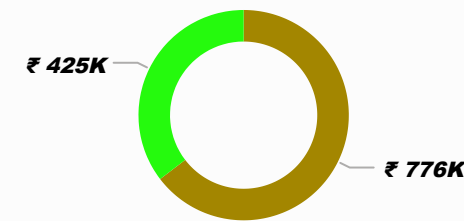
Average Sales

Total Item

Total Sales

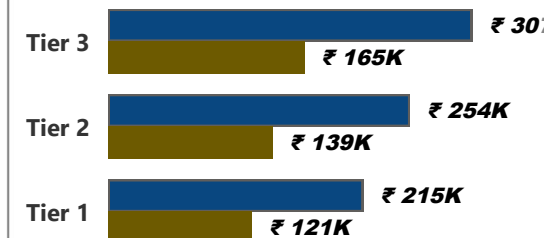
Fat Content

● Low Fat ● Regular



Fat Outlet

● Low Fat ● Regular



Item Type

