

On initial load the top ten for either the default top ten or the last loaded query are displayed

Top Ten will differ on different websites, this dropdown will give users a choice of which ones to use

Top 10 Music and Lyrics

Favourites

1

Song title

Artist

Extra info

2

Song title

Artist

3

Song title

Artist

4

Song title

Artist

5

Song title

Artist

6

Song title

Artist

7

Song title

Artist

8

Song title

Artist

Youtube

Spotify

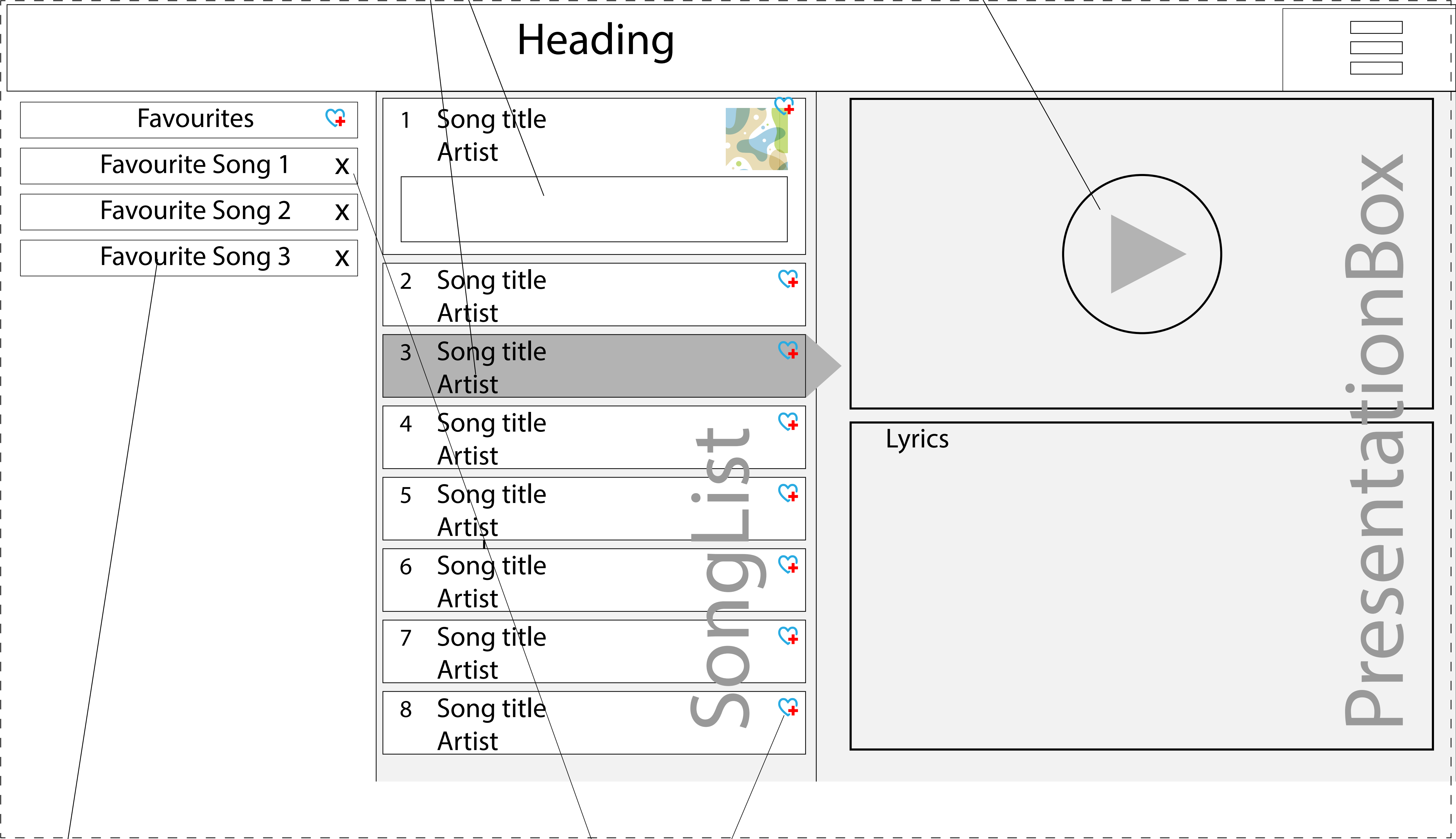
Shazam

Initial hero graphic showing

SONG CHOICE MADE

When a song boxis pressed, extra info is displayed bekow and the presenta-tion box is filled with a video/audio frame and a lyrics frame


Our first choice is to display a video, but youTube requires copyrighted material to only play on their website, so box will be black. In this case we will display an audio player





Pressing on a favourite song in the box will make it's presenta-tion box display the relevant information

The favourite icon in the song box will allow user to curate their favour-ite songs on the side (to be saved locally). The x in favourites will allow users to delete the song


Heading


1Song titleArtist


2Song titleArtist


3Song titleArtist

Lyrics

4Song titleArtist

5Song titleArtist


6Song titleArtist

7Song titleArtist

Service 1

Service 2

Service 3

Favourites

Favourite Song 1X

Favourite Song 2X

Favourite Song 3X

The hamburger will display the services and the favourites as a div on top

Favouriting this item should draw a modal to the screen to indicate "[Song] by [Artist] has been saved to your favourites"

Pressing the song will toggle display of the presentation box below the button. The song title should slide up to the top of the screen to give presentation box the maximum area