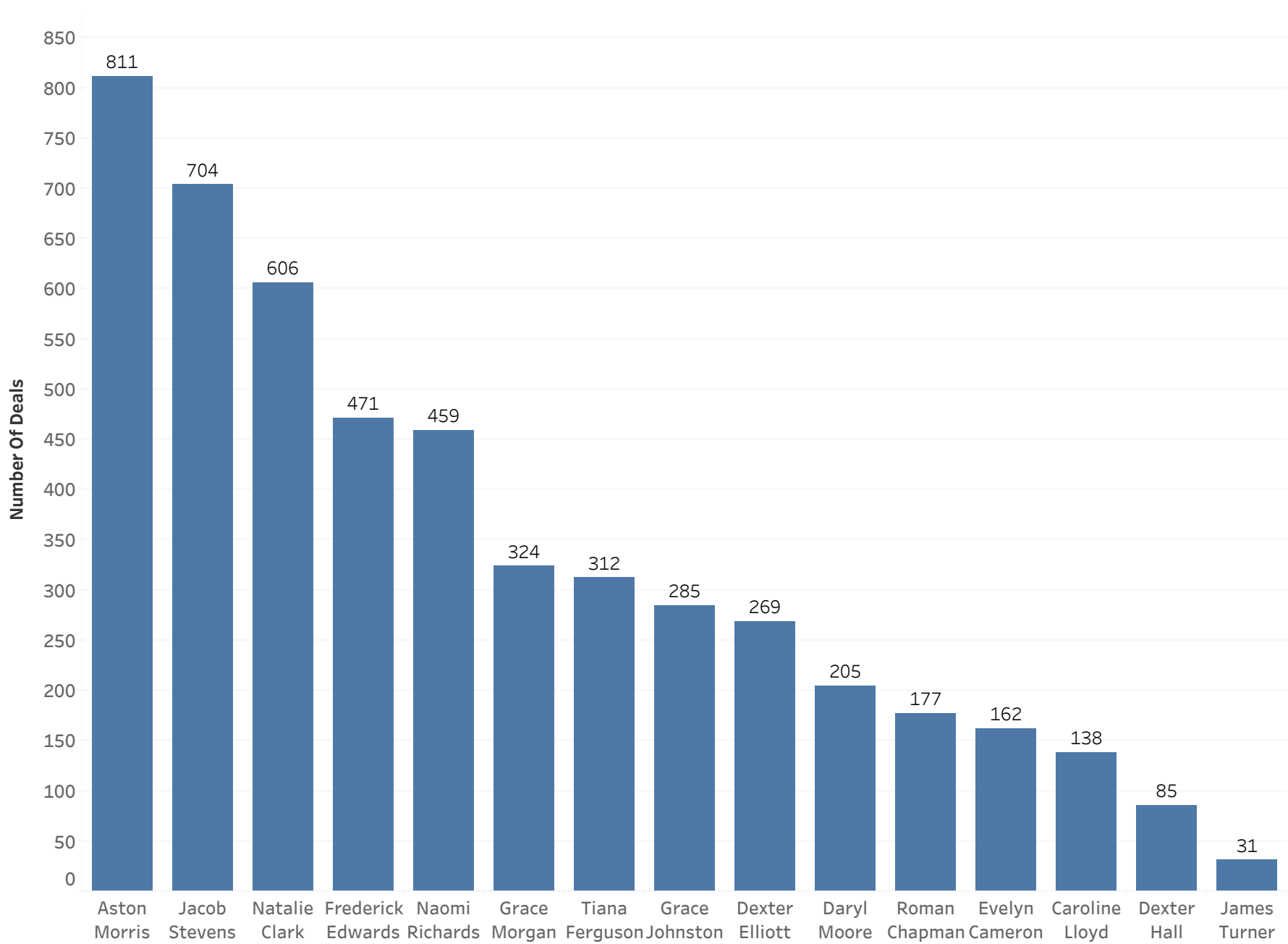


Sales Development Representative Sales Metrics

SDR Full Name	Number Of Deals	Revenue Per Deal	Total Revenue
Aston Morris	811	\$225.21	\$182,649.36
Jacob Stevens	704	\$95.39	\$67,151.73
Natalie Clark	606	\$108.76	\$65,908.79
Frederick Edw..	471	\$140.69	\$66,264.94
Naomi Richards	459	\$105.14	\$48,261.39
Grace Morgan	324	\$105.97	\$34,333.65
Tiana Ferguson	312	\$177.43	\$55,356.61
Grace Johnston	285	\$97.55	\$27,801.67
Dexter Elliott	269	\$128.00	\$34,430.66
Daryl Moore	205	\$174.96	\$35,865.96
Roman Chapm..	177	\$104.50	\$18,497.35
Evelyn Cameron	162	\$64.15	\$10,392.83
Caroline Lloyd	138	\$109.91	\$15,167.59
Dexter Hall	85	\$141.93	\$12,064.29
James Turner	31	\$52.86	\$1,638.66

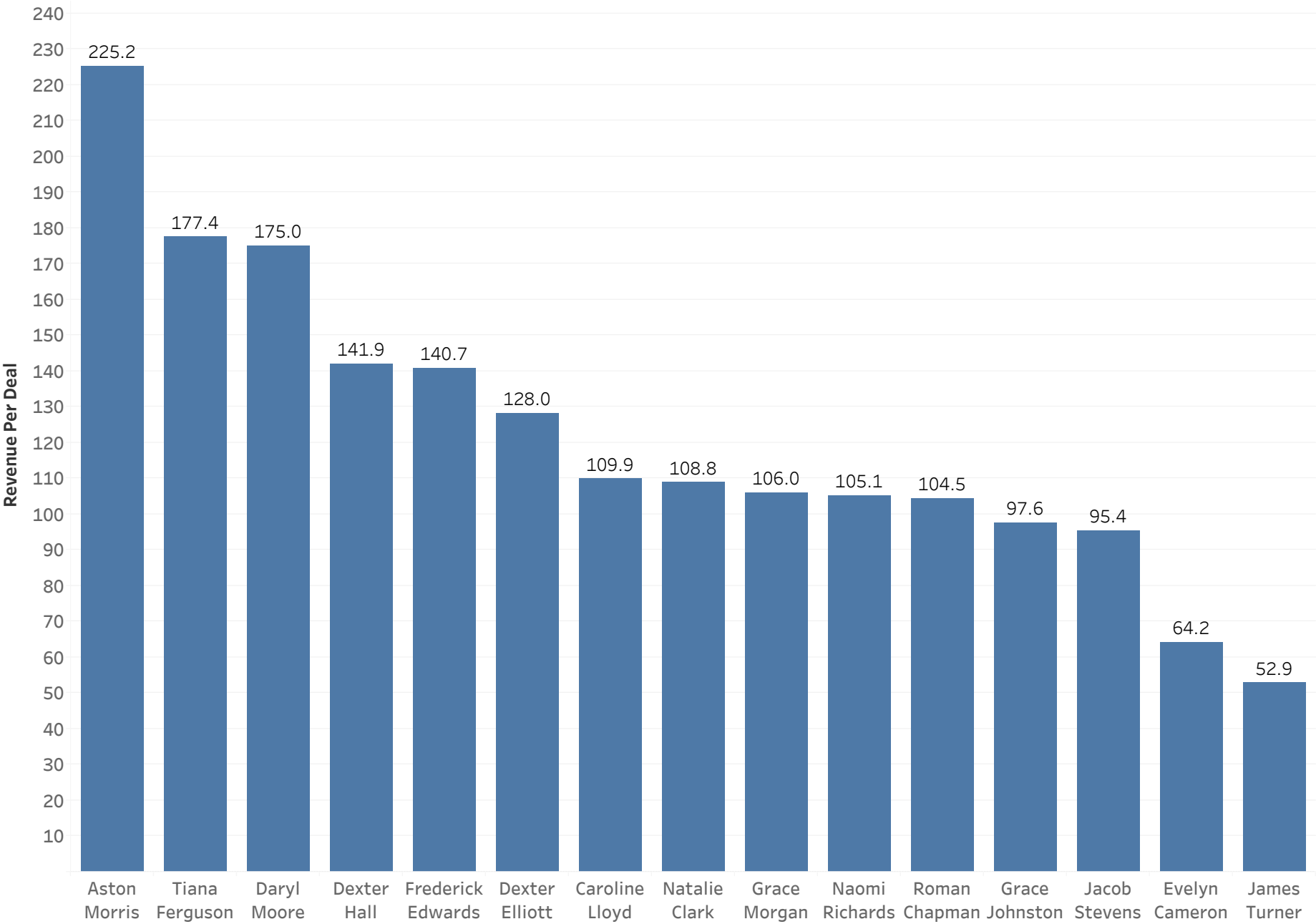
Number Of Deals, Revenue Per Deal and Total Revenue broken down by SDR Full Name. The view is filtered on sum of Number Of Deals, which includes values greater than or equal to 5.

Number of Deals by Sales Development Representative



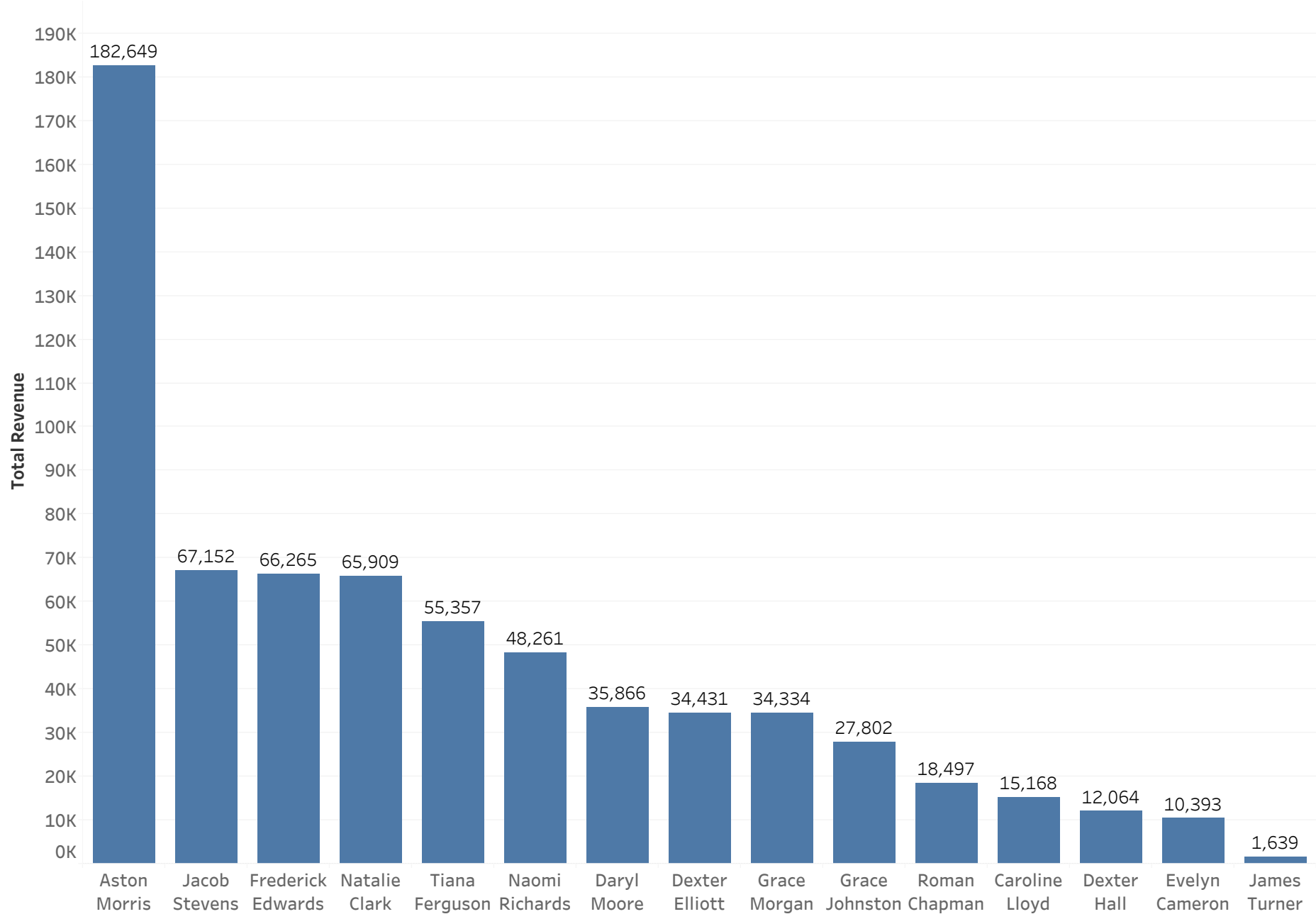
Sum of Number Of Deals for each SDR Full Name. The view is filtered on sum of Number Of Deals, which ranges from 5 to 811.

Revenue Per Deal by Sales Development Representative



Sum of Revenue Per Deal for each SDR Full Name. The data is filtered on sum of Number Of Deals, which ranges from 5 to 811.

Total Revenue by Sales Development Representative



Sum of Total Revenue for each SDR Full Name. The data is filtered on sum of Number Of Deals, which ranges from 5 to 811.