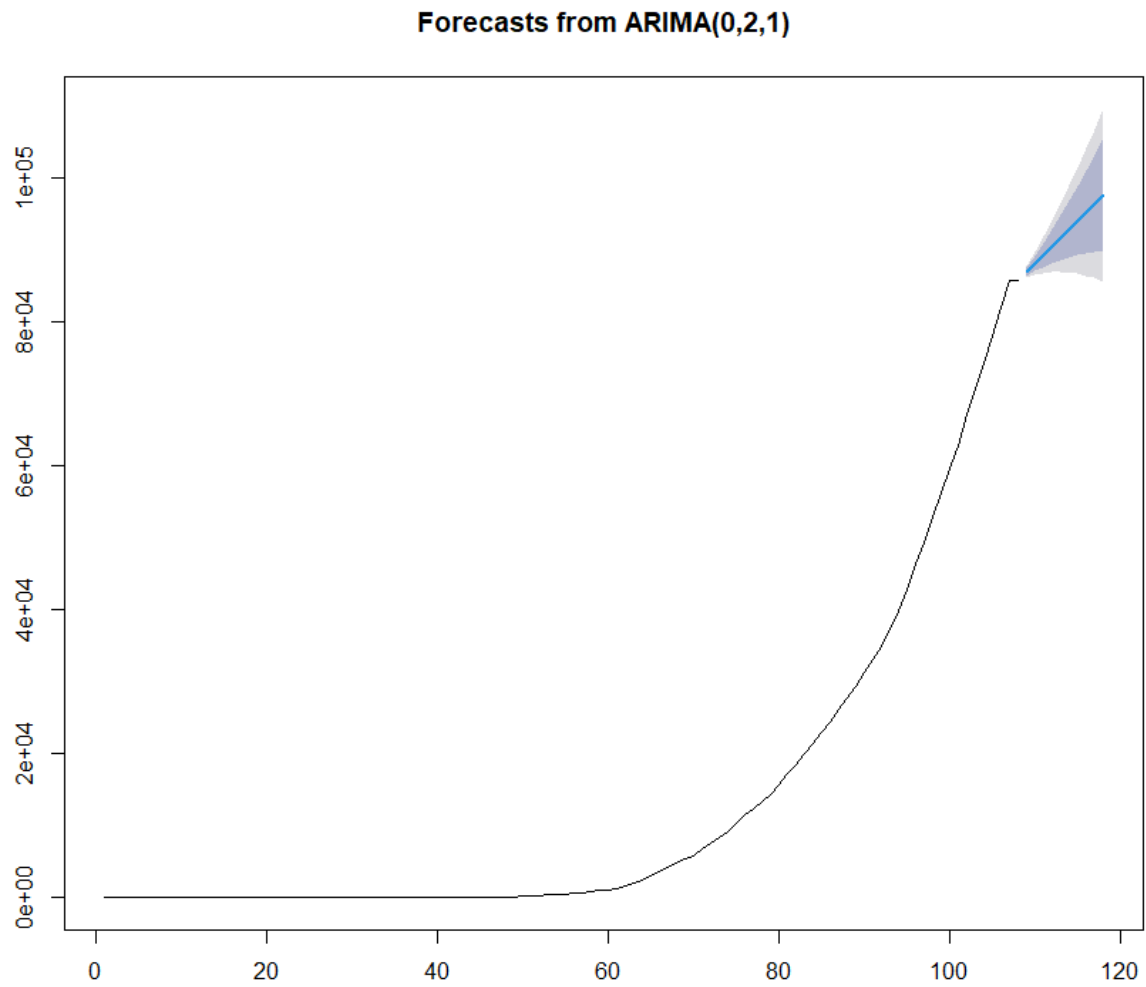


PREDICTION OF COVID 19 CASES FOR THE UPCOMING 30 DAYS IN INDIA

Point Forecast
86978.06
88167.11
89356.17
90545.23
91734.29
92923.34
94112.40
95301.46
96490.51
97679.57
98868.63
100057.69
101246.74
102435.80
103624.86
104813.92
106002.97
107192.03
108381.09
109570.14
110759.20
111948.26
113137.32
114326.37
115515.43
116704.49
117893.54
119082.60
120271.66
121460.72

PLOT OF PREDICTED RESULTS



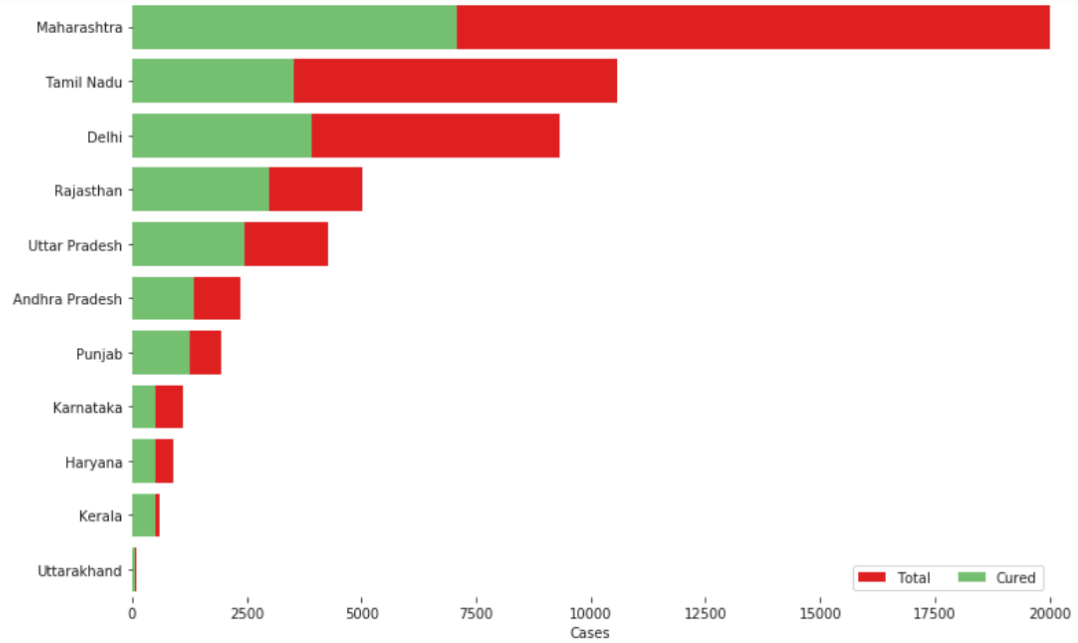
STATEWISE INFORMATION REGARDING COVID 19(YELLOW REPRESENTS MORE CASES WHILE GREEN REPRESENTS LESS CASES)

	state	confirmed	recovered	deaths	Total Active
0	Maharashtra	30706	7088	1135	22483
1	Tamil Nadu	10585	3538	74	6973
2	Gujarat	10989	4308	625	6056
3	Delhi	9333	3926	129	5278
4	Madhya Pradesh	4790	2315	243	2232
5	Rajasthan	5030	2991	128	1911
6	Uttar Pradesh	4258	2441	104	1713
7	West Bengal	2576	892	232	1452
8	Andhra Pradesh	2355	1353	49	953
9	Punjab	1946	1257	32	657
10	Telangana	1509	971	34	504
11	Bihar	1178	440	7	731
12	Karnataka	1092	496	36	560
13	Jammu and Kashmir	1121	542	12	567
14	Haryana	887	514	13	360
15	Odisha	828	196	5	627
16	Kerala	588	497	4	87
17	Chandigarh	191	51	3	137
18	Jharkhand	217	113	3	101
19	Tripura	167	64	0	103
20	Assam	96	41	2	53
21	Uttarakhand	91	51	1	39
22	Himachal Pradesh	78	39	3	36
23	Chhattisgarh	67	58	0	9
24	Ladakh	43	24	0	19
25	Andaman and Nicobar Islands	33	33	0	0
26	Goa	20	7	0	13
27	Meghalaya	13	11	1	1
28	Puducherry	16	9	0	7
29	Manipur	7	2	0	5
30	Mizoram	1	1	0	0
31	Arunachal Pradesh	1	1	0	0
32	Dadra and Nagar Haveli and Daman and Diu	1	1	0	0
33	Nagaland	0	0	0	0

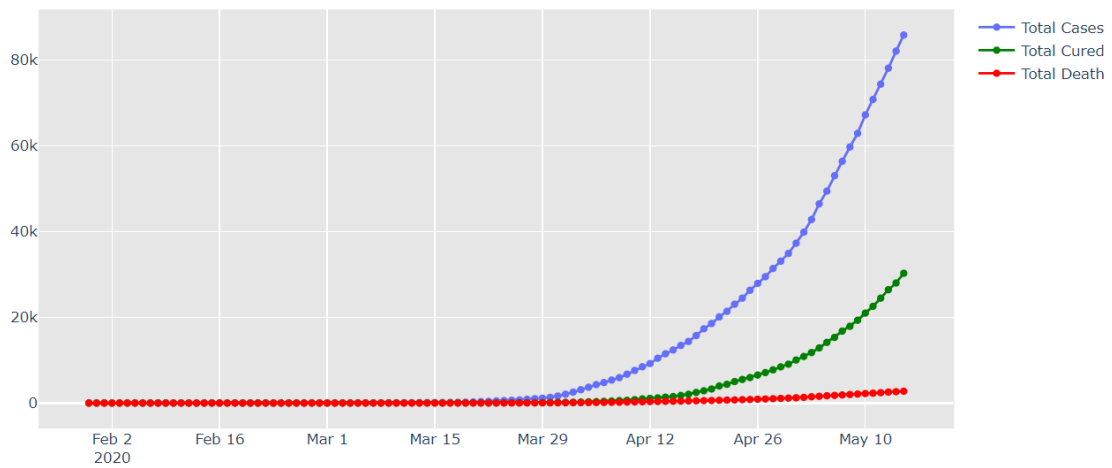
STATEWISE ACTIVE CASES INFORMATION REGARDING COVID 19(YELLOW REPRESENTS MORE CASES WHILE GREEN REPRESENTS LESS CASES)

Total Active	
state	
Maharashtra	22483
Tamil Nadu	6973
Gujarat	6056
Delhi	5278
Madhya Pradesh	2232
Rajasthan	1911
Uttar Pradesh	1713
West Bengal	1452
Andhra Pradesh	953
Bihar	731
Punjab	657
Odisha	627
Jammu and Kashmir	567
Karnataka	560
Telangana	504
Haryana	360
Chandigarh	137
Tripura	103
Jharkhand	101
Kerala	87
Assam	53
Uttarakhand	39
Himachal Pradesh	36
Ladakh	19
Goa	13
Chhattisgarh	9
Puducherry	7
Manipur	5
Meghalaya	1
Lakshadweep	0
Daman and Diu	0
Dadra and Nagar Haveli and Daman and Diu	0
Mizoram	0
Nagaland	0

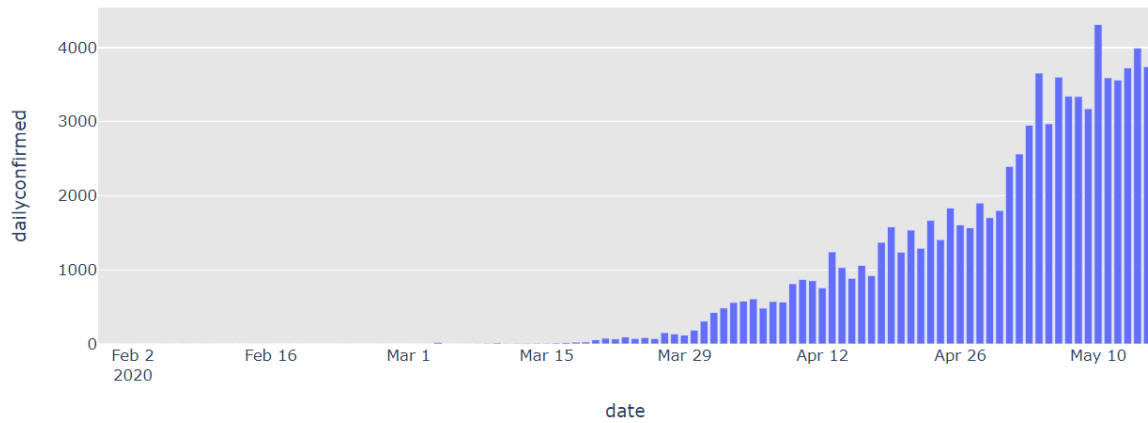
BAR GRAPH VISUALISATION



Trend of Coronavirus Cases in India (Cumulative cases)

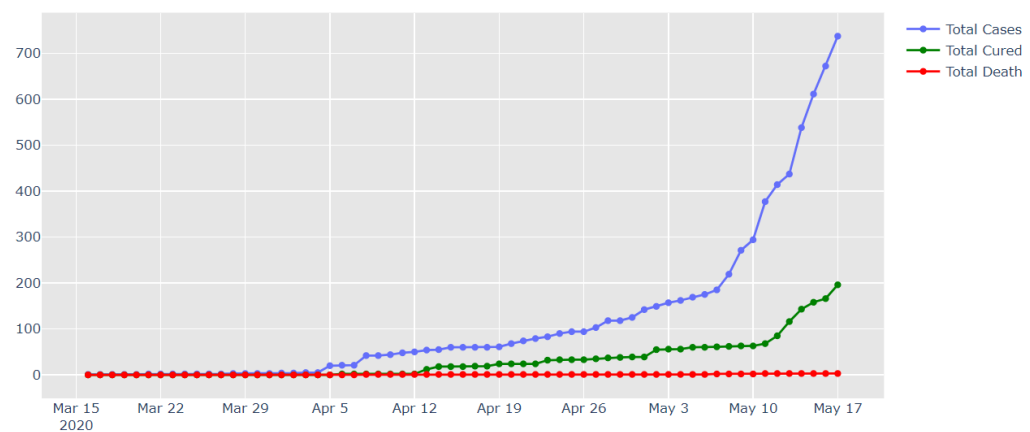


Coronavirus Cases in India on daily basis



STATEWISE PLOTS OF TOTAL CASES,RECOVERED AND DEAD(THIS IS AN EXAMPLE FOR ODISHA STATE,USER CAN ENTER THE STATE AND RESPECTIVE PLOTS WILL BE DISPLAYED)

Trend of Coronavirus Cases in Odisha (Cumulative cases)



Coronavirus Cases in Odisha on daily basis

