

PROJECT-1 (SUNDAR R)

\$2.26M

Total Sales

9802

Total Quantity

\$280.29K

Total Profit

Category

All

Order Date

03-01-2014

15-12-2017

Sub-Category

All

Region

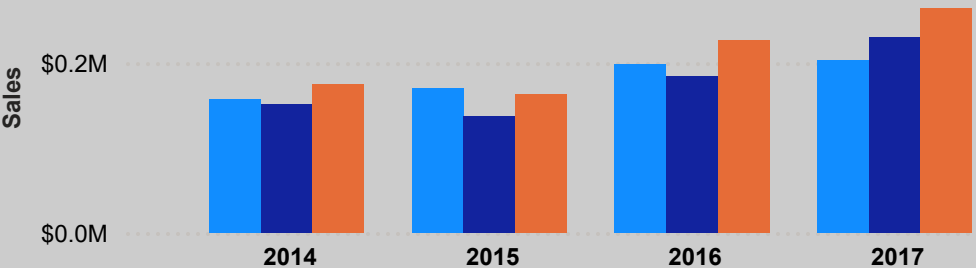
All

State

All

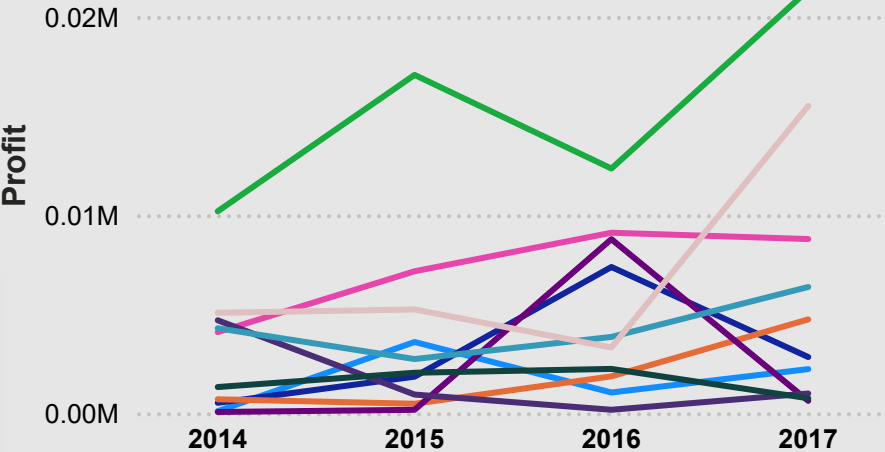
Sales by Category

Furniture Office Supplies Technology



Profit by Year and City

City Atlanta Detroit Jackson Lafayette Los Angeles



City

Sum of
Quantity

Sum of
Discount

Total Profit

Total
Sales

Yuma	22	1.80	(\$465.99)	\$840.87
Yucaipa	5	0.00	\$13.21	\$50.80
York	19	2.10	(\$102.17)	\$817.98
Yonkers	57	1.00	\$2,767.76	\$7,657.67
Woonsocket	15	0.00	\$78.68	\$195.55
Woodstock	31	1.30	\$79.99	\$1,143.90
Woodland	7	0.40	\$33.38	\$264.66
Woodbury	11	0.00	\$196.10	\$607.65
Wilson	20	2.20	(\$14.34)	\$368.73
Wilmington	157	2.90	\$1,947.70	\$7,297.06
Wichita	26	0.00	\$323.93	\$825.27
Total	37183	1,533.52	\$2,80,289.79	\$22,61,674.20

Order Date

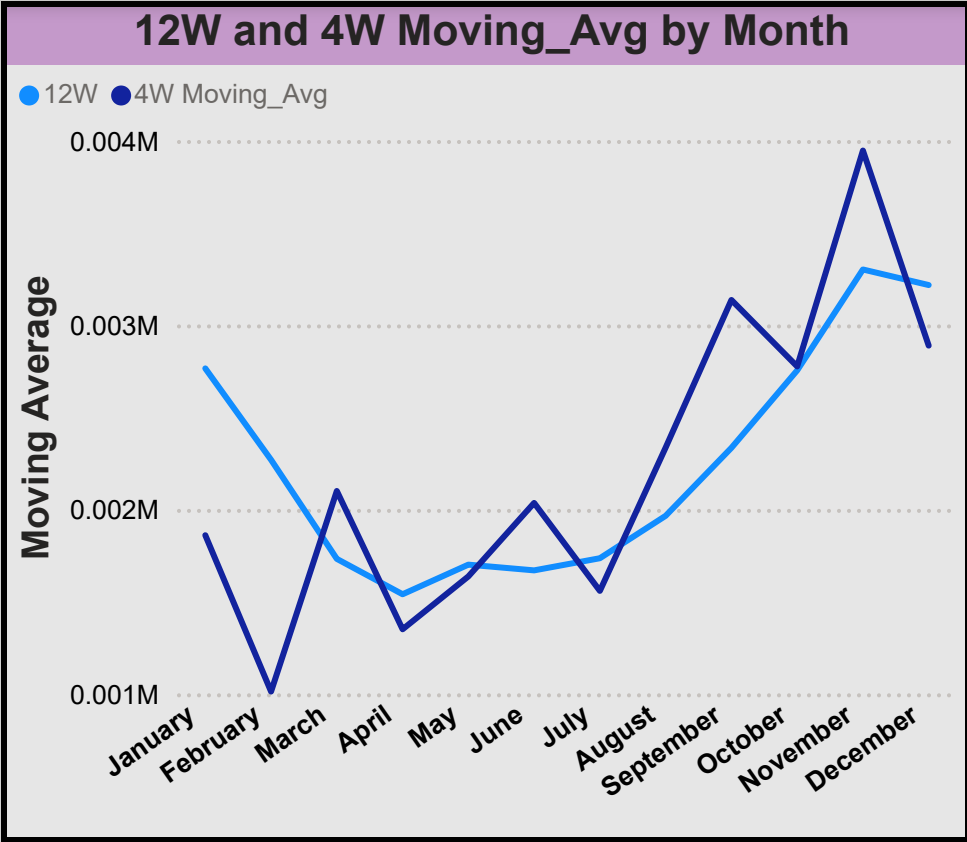

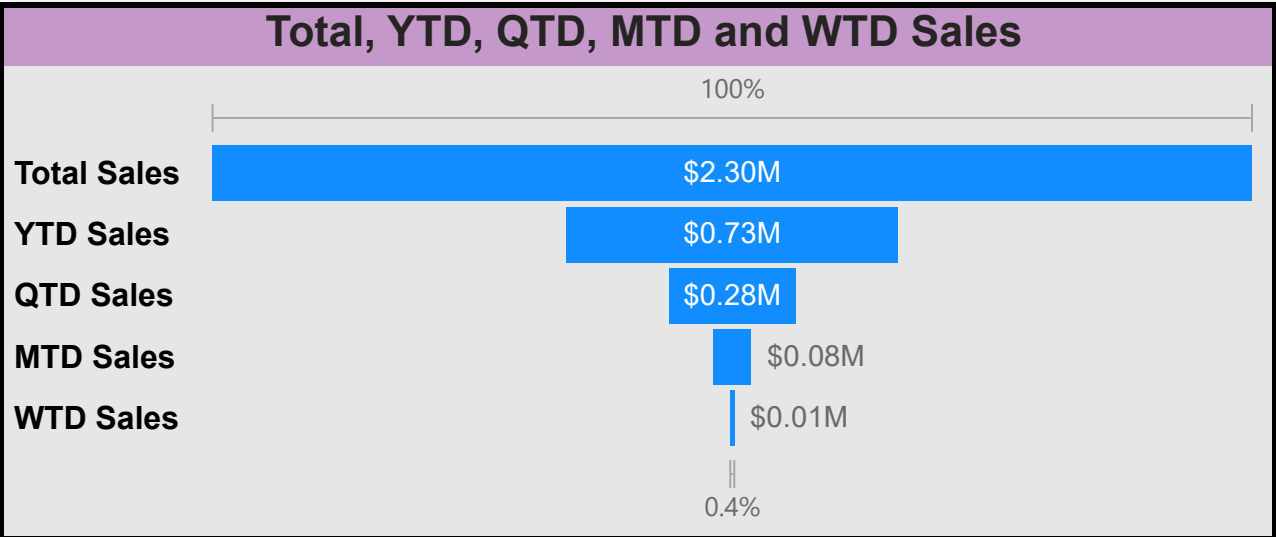
03-01-2014

30-12-2017

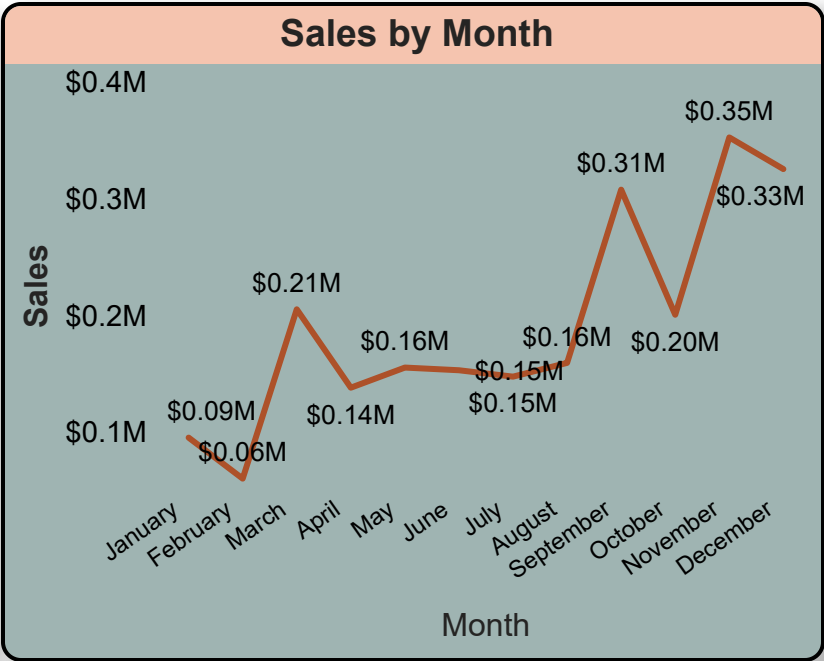
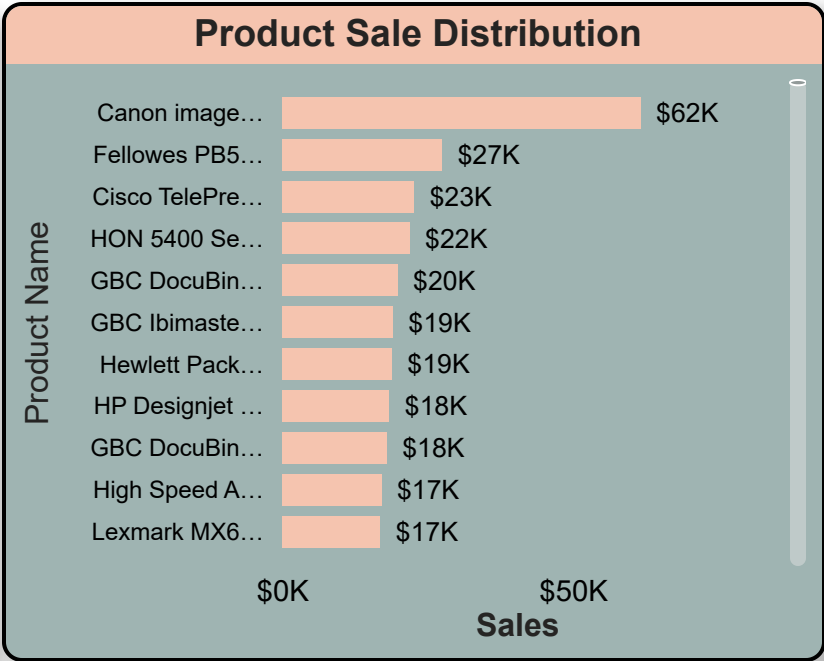
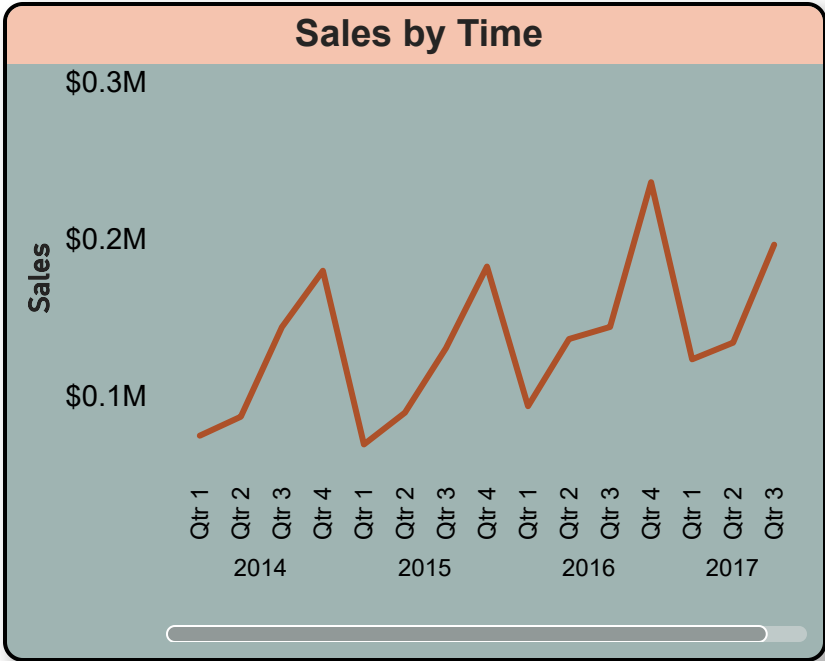
Ship Date

07-01-2014

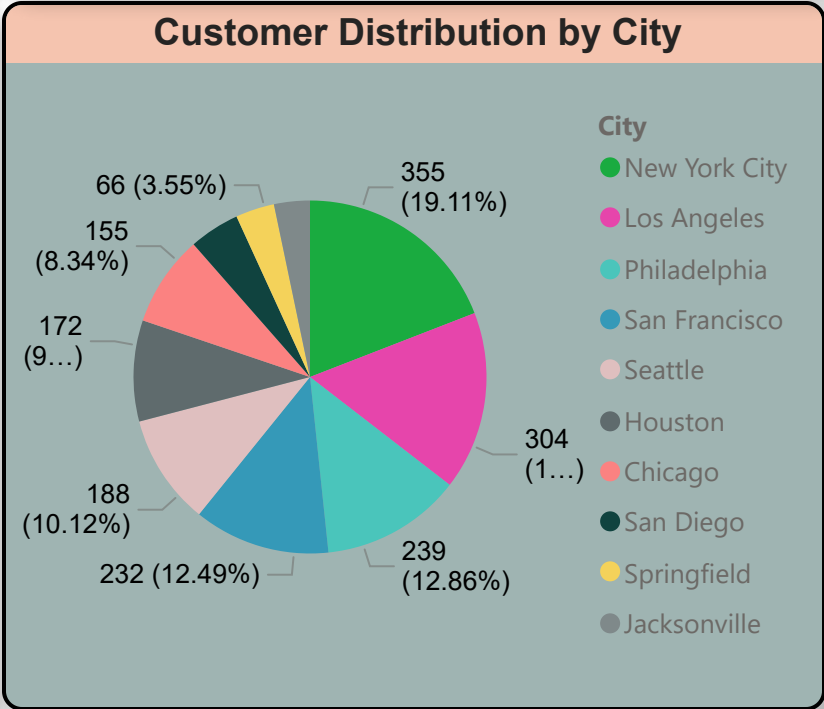
05-01-2018



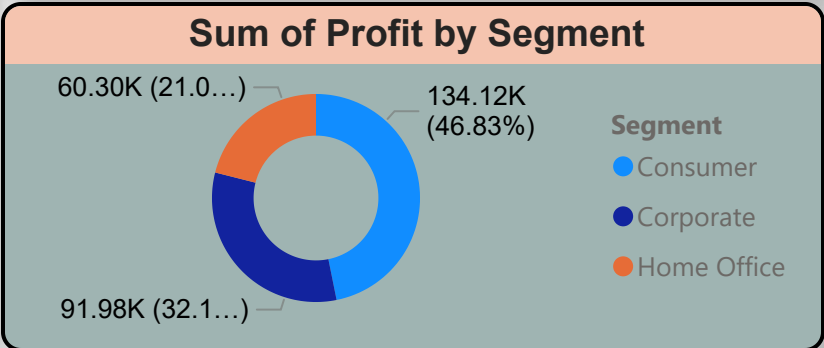
City	Sum of Profit
Yuma	-515.87
York	-125.94
Yonkers	-264.92
Woodstock	-25.80
Wilson	-38.19
Wilmington	-88.52
Wheeling	-385.46
Waco	-523.21
Vineland	-31.37
Tyler	-448.23
Tucson	-704.03
Troy	-902.42
Toledo	-636.38
Tinley Park	-8.92
Tigard	-261.89
Thomasville	-2.46
Texas City	-21.71
Tempe	-51.15
Tampa	-622.48
Tamarac	-376.21
Tallahassee	-137.77
Sunnyvale	-2.70
Springfield	-3168.22
Spokane	56.01

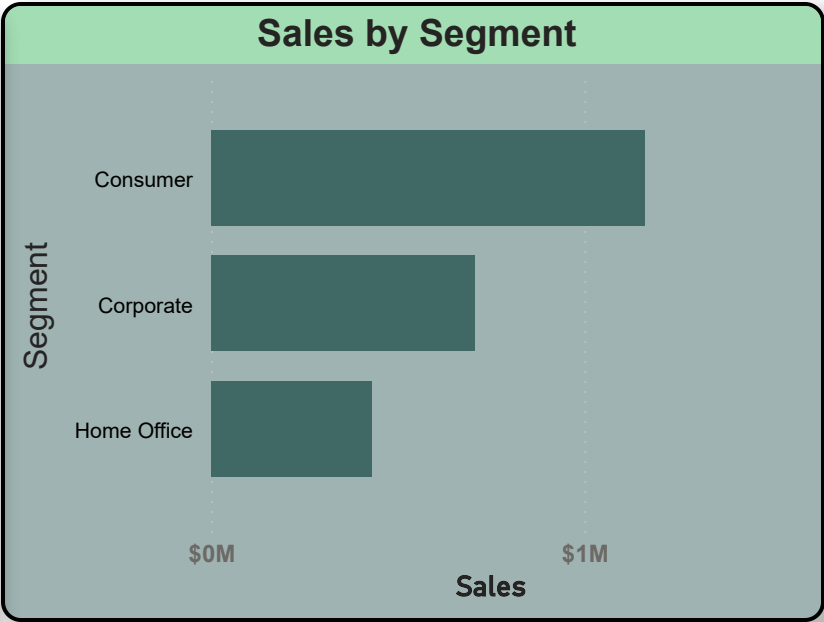
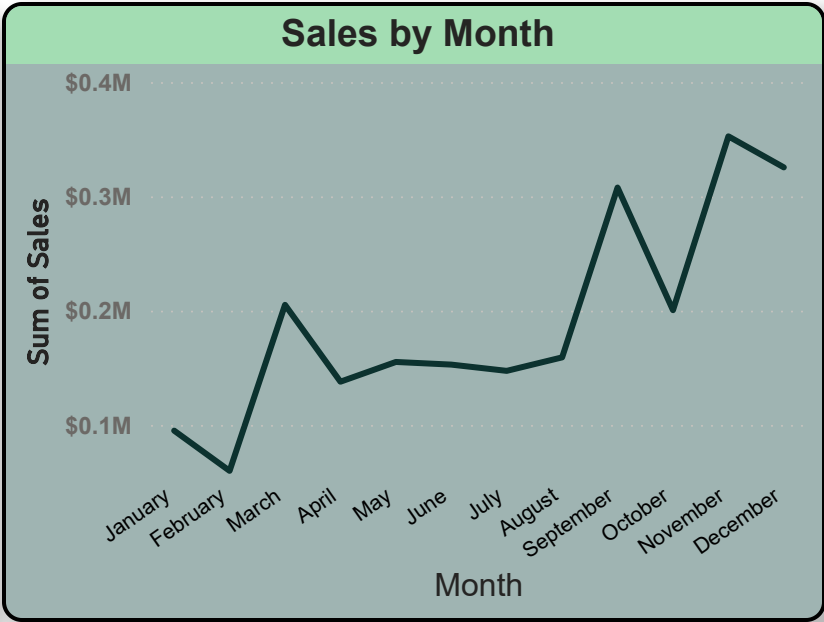
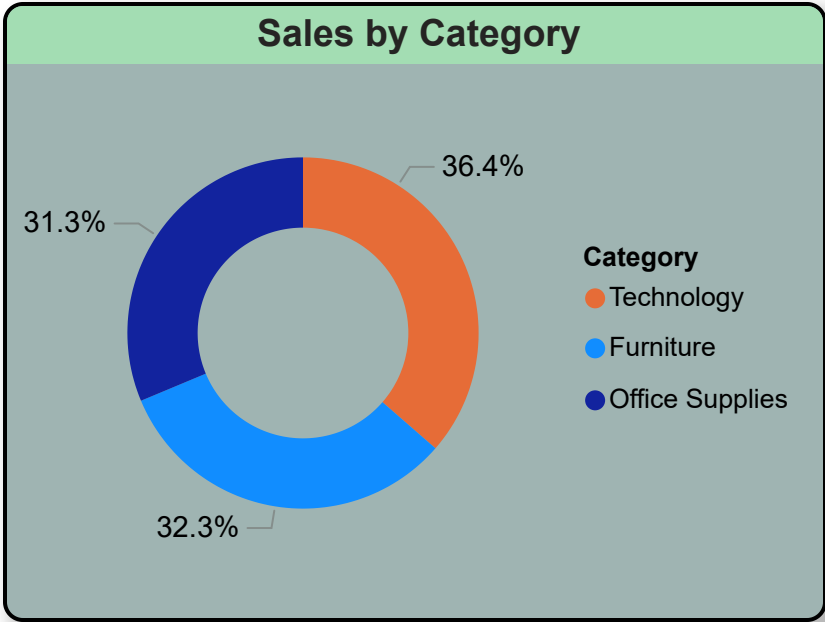


Product Name	Sum of Sales
HP Designjet T520 Inkjet Large Format Printer - 24" Color	\$18,374.90
HON 5400 Series Task Chairs for Big and Tall	\$21,870.58
High Speed Automatic Electric Letter Opener	\$17,030.31
Hewlett Packard LaserJet 3310 Copier	\$18,839.69
GBC Ibimaster 500 Manual ProClick Binding System	\$19,024.50
GBC DocuBind TL300 Electric Binding System	\$19,823.48
GBC DocuBind P400 Electric Binding System	\$17,965.07
Fellowes PB500 Electric Punch Plastic Comb Binding Machine with	\$27,453.38



Customer Name	Total Sales	Sales Rank
Sean Miller	\$25,043.05	1
Tamara Chand	\$19,052.22	2
Raymond Buch	\$15,117.34	3
Tom Ashbrook	\$14,595.62	4
Adrian Barton	\$14,473.57	5





City	Furniture	Office Supplies	Technology	Total
New York City	\$75,691.05	\$71,361.01	\$1,09,316.11	\$2,56,368.16
Los Angeles	\$54,000.04	\$48,821.51	\$73,029.79	\$1,75,851.34
Seattle	\$40,995.88	\$36,038.49	\$42,506.37	\$1,19,540.74
San Francisco...	\$36,357.31	\$42,253.15	\$34,058.63	\$1,12,669.09
Philadelphia	\$36,495.54	\$30,658.15	\$41,923.32	\$1,09,077.01
Houston	\$23,183.21	\$16,369.56	\$24,951.98	\$64,504.76
Chicago	\$12,495.22	\$13,860.22	\$22,184.10	\$48,539.54
San Diego	\$20,031.24	\$7,735.52	\$19,754.28	\$47,521.03
Jacksonville	\$8,821.40	\$6,703.44	\$29,188.35	\$44,713.18
Springfield	\$12,046.20	\$13,887.15	\$17,120.99	\$43,054.34
Detroit	\$16,364.01	\$18,431.45	\$7,651.48	\$42,446.94
Columbus	\$9,730.38	\$13,733.42	\$15,242.44	\$38,706.24
Newark	\$3,115.07	\$6,975.36	\$18,485.69	\$28,576.12
Total	\$7,41,999.80	\$7,19,047.03	\$8,36,154.03	\$22,97,200.86

