

HR Analysis Dashboard

Department

All

Job Role

All

Education Field

All

Attrition By Gender

Male
150

Female
87

Total Employees
1470

Average Monthly Income
6.50K

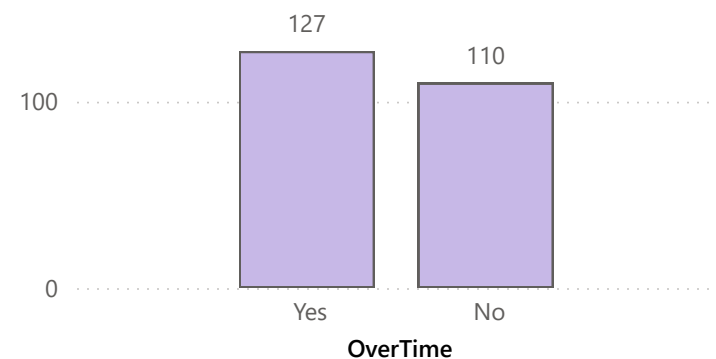
Attrition Rate
16.12%

Average Age
37

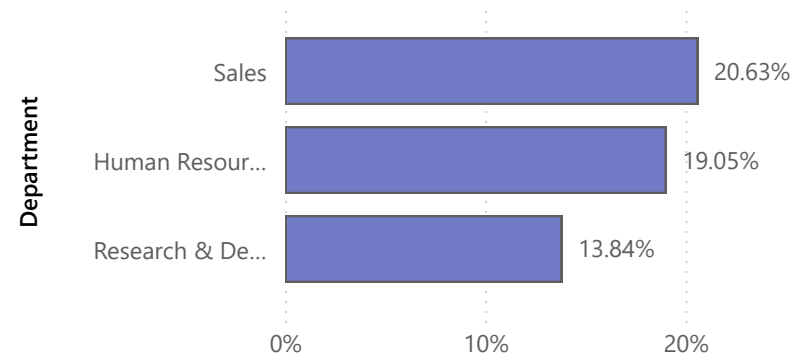
Attrition Count
237

Satisfaction Score
6.36

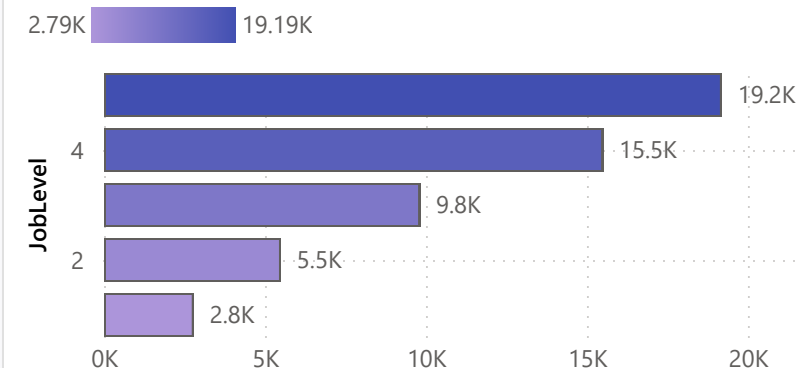
Overtime V/S Attrition



Attrition By Department



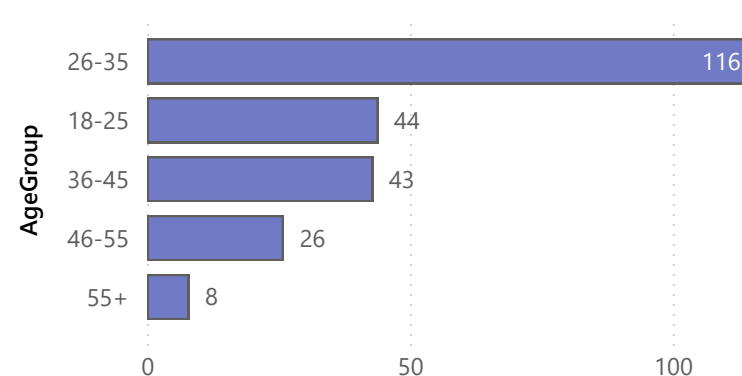
Average Monthly Income By JobLevel



Job Level vs Satisfaction vs Attrition

JobRole	1	2	3	4	Total
Healthcare Representative	2	2	1	4	9
Human Resources	5	2	3	2	12
Laboratory Technician	20	8	21	13	62
Manager	1	2	1	1	5
Manufacturing Director	2	2	4	2	10
Research Director	0	1	1	0	2
Research Scientist	13	10	15	9	47
Sales Executive	16	9	18	14	57
Total	66	46	73	52	237

Attrition By Age Group



Salary Slab Distribution

