



Event Planner

The Event Planner app allows users to sign up for an account to plan and manage events. User information is stored on the device using Core Data while event data is stored and synced using kinvey.com.

A screenshot of the app's login screen. At the top, the status bar shows 'Carrier', signal strength, '4:28 PM', and battery level. Below the status bar is a dark gray header with a white calendar icon. The main content area has a dark gray background. It features a white 'Username' input field, a white 'Password' input field, a purple 'LOGIN' button, and a 'Sign up' link at the bottom.

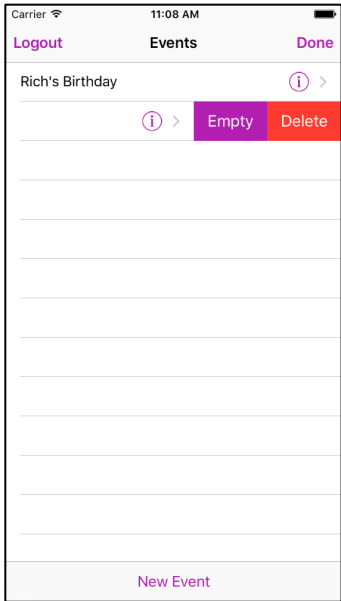
Login View

Registered users can login using a username and password.

A screenshot of the app's sign up screen. At the top, the status bar shows 'Carrier', signal strength, '4:28 PM', and battery level. Below the status bar is a dark gray header with a white user profile icon. The main content area has a dark gray background. It features a white 'Username' input field, a white 'Password' input field, a purple 'SIGN UP' button, and a 'Back to Login' link at the bottom.

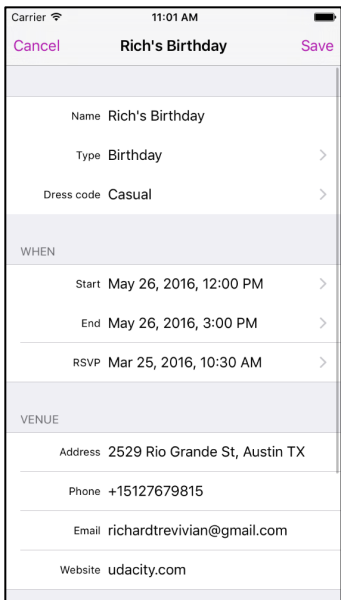
Sign Up View

New users can sign up using a username and password.



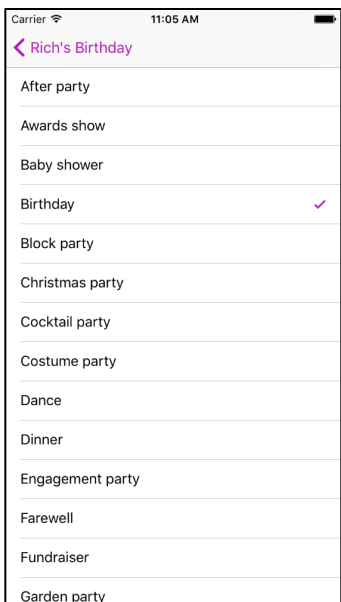
Events View

Displays a list of user created events that can be managed using swipe gestures or by switching the list into edit mode.



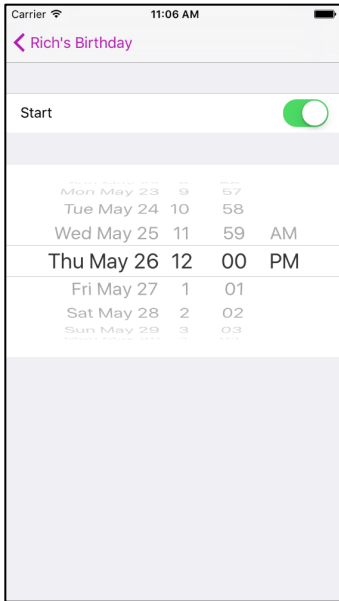
Event View

This view is used to create and edit events.



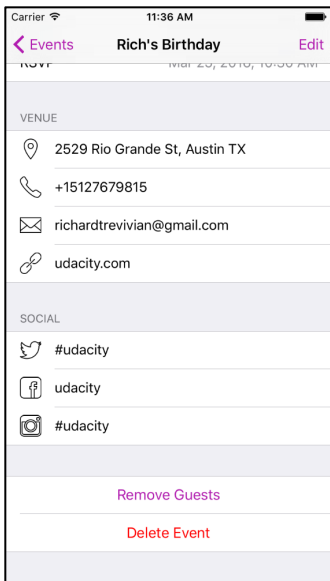
Select View

This view is used to set a events' **Type** and **Dress Code**.



Date View


This view is used to set events' **Start**, **End** and **RSVP** dates/times.



Event View

Displays a event summary based on it's completed fields.

- Tapping **Address** opens Maps
- Tapping **Phone** opens Phone
- Tapping **Email** opens Email
- Tapping **Website** opens Safari
- Tapping **Twitter** opens Twitter (if installed) or Safari
- Tapping **Facebook** opens Facebook (if installed) or Safari
- Tapping **Instagram** opens Instagram (if installed) or Safari
- Tapping **Remove Guests** removes all guests
- Tapping **Delete Event** deletes the event



Guests View

Displays a list of guests based on selected events that can be managed using swipe gestures or by switching the list into edit mode.

Carrier 11:01 AM

< Rich's Birthday Richard Trevivian Edit

RSVP Attending

CONTACT

2529 Rio Grande St, Austin TX

+15127679815

richardtrevivian@gmail.com

udacity.com

SOCIAL

#udacity

udacity

#udacity

Delete Guest

Guest View

Displays a guest summary based on it's completed fields.

- Tapping **Address** opens Maps
- Tapping **Phone** opens Phone
- Tapping **Email** opens Email
- Tapping **Website** opens Safari
- Tapping **Twitter** opens Twitter (if installed) or Safari
- Tapping **Facebook** opens Facebook (if installed) or Safari
- Tapping **Instagram** opens Instagram (if installed) or Safari
- Tapping **Delete Guest** deletes the guest

Carrier 11:01 AM

Cancel Richard Trevivian Save

Name Richard Trevivian

RSVP Attending >

CONTACT

Address 2529 Rio Grande St, Austin TX

Email richardtrevivian@gmail.com

Phone +15127679815

Website udacity.com

SOCIAL

Twitter #udacity

Facebook udacity

Instagram #udacity

Guest Edit View

This view is used to create and edit guests.