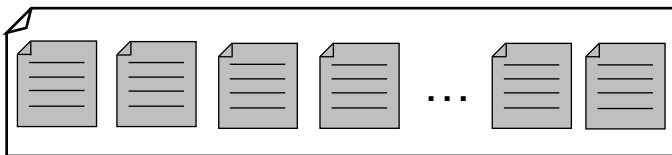
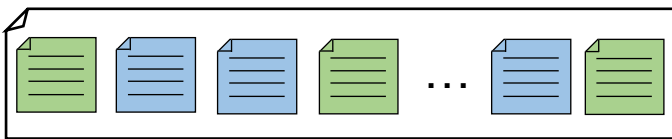


User historical reading records



Detected by
Bias Detector



Bias Articles n: 15
Total Articles N: 40
Bias Proportion: $n/N=37.5\%$

0 % ~ 10 %

10 % ~ 20 %

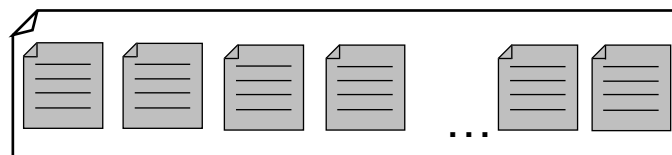
20 % ~ 30 %

30 % ~ 40 %

40 % ~ 100 %

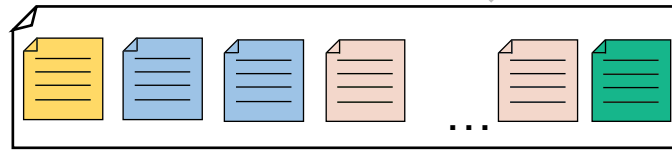


User historical reading records



Finance: 5, Tourism: 4, News: 10, Others: 0

Tag by Category



Vectorize

[5, 4, 0, 0, 0, ..., 10]

Normalize

[0.5, 0.4, 0, 0, 0, ..., 1.0]

