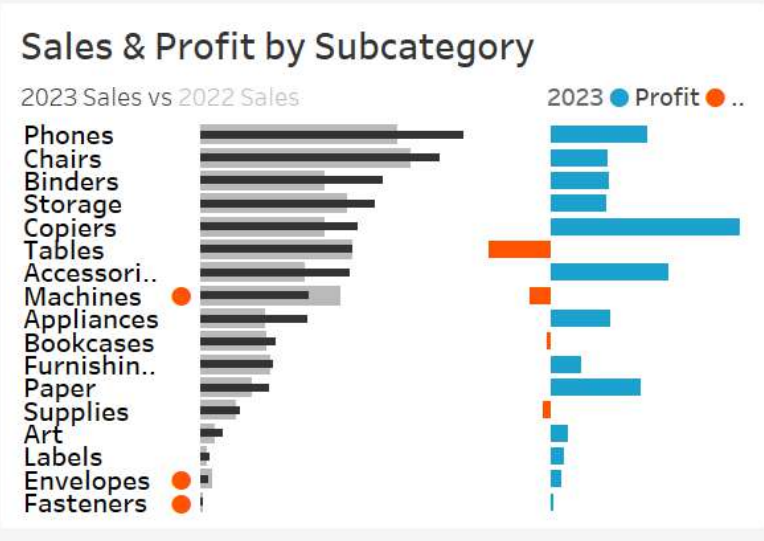
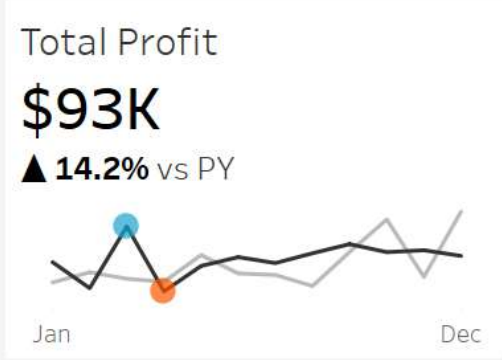


# Sales Dashboard | 2023

2023 Sales vs 2022 ● Highest Month ● Lowest Month





## Customer Dashboard | 2023



2023 Sales vs 2022 ● Highest Month ● Lowest Month

### Total Customers

**693**

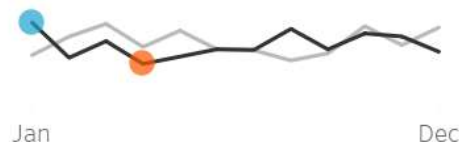
▲ 8.6% vs PY



### Total Sales Per Customer

**\$1,058**

▲ 10.8% vs PY



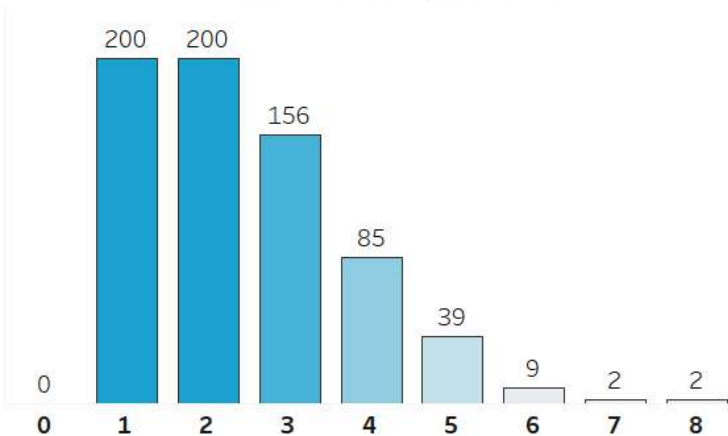
### Total Orders

**1,687**

▲ 28.3% vs PY



### Customer Distribution by No. of Orders



### Top 10 Customers by Profit

Rank	Customers	Last Order	2023 Profit	2023 Sales	Or- ders
#1	Raymond Buch	25-09-2023	\$6,781	\$14,203	3
#2	Hunter Lopez	17-11-2023	\$5,046	\$10,523	2
#3	Tom Ashbrook	22-10-2023	\$4,599	\$13,723	2
#4	Andy Reiter	24-12-2023	\$2,608	\$5,821	2
#5	Jane Waco	18-11-2023	\$1,953	\$5,385	4
#6	Helen Wasser..	04-09-2023	\$1,947	\$8,166	5
#7	Brian Moss	27-11-2023	\$1,938	\$5,683	5
#8	Alan Domingu..	01-12-2023	\$1,867	\$5,434	4
#9	Jim Epp	12-11-2023	\$1,704	\$4,074	4
#10	Steven Roelle	17-06-2023	\$1,676	\$3,506	1