


UBER DATA ANALYSIS

146K

Sum of passenger_count

passenger_count	Sum of trip_distance	Sum of fare_amount
1	2,75,644.98	10,65,571.45
2	43,375.23	1,66,878.00
3	10,543.66	40,847.50
4	4,036.73	15,224.50
5	8,021.92	31,590.00
6	7,311.29	28,180.00
Total	3,48,933.81	13,48,291.45

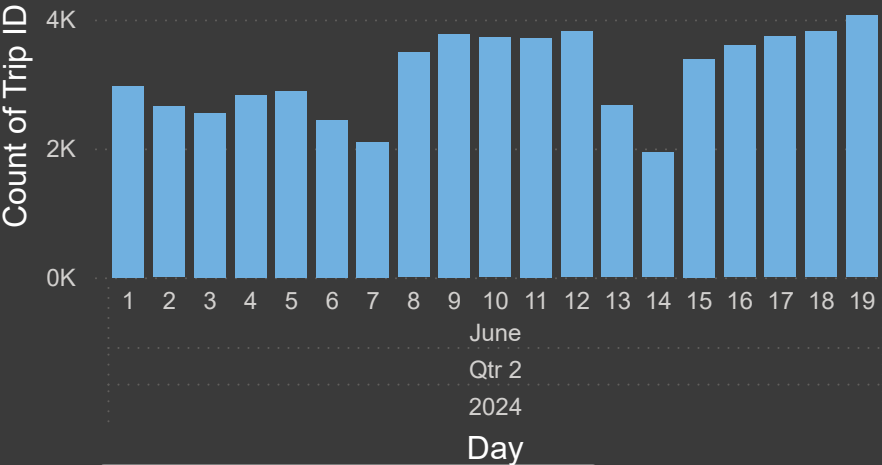
Average of trip_distance



205.38K

Sum of Surge Fee

Count of Trip ID by Year, Quarter, Month and Day



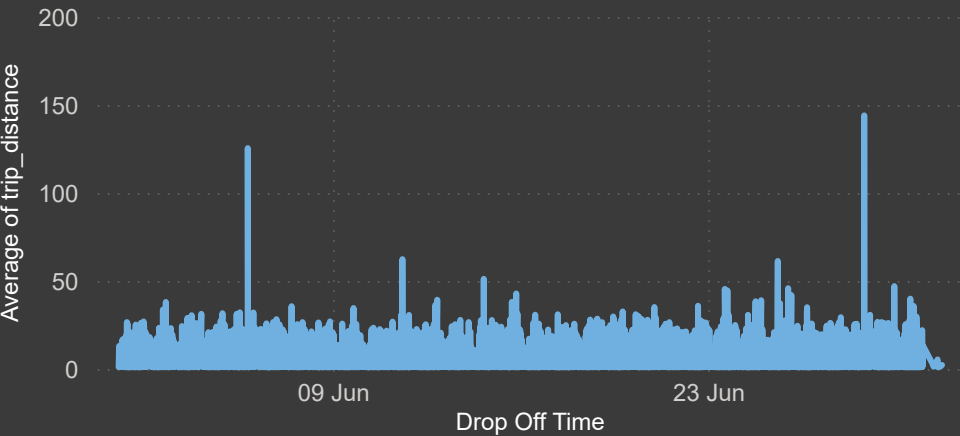
Year, Quarter, Month, D...

All

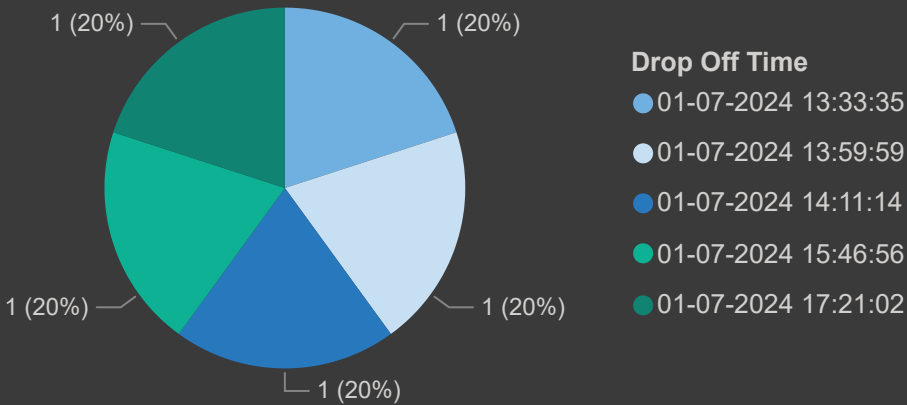
City

All

Average of trip_distance by Drop Off Time



Count of Pickup Time by Drop Off Time



1.35M

Sum of fare_amount