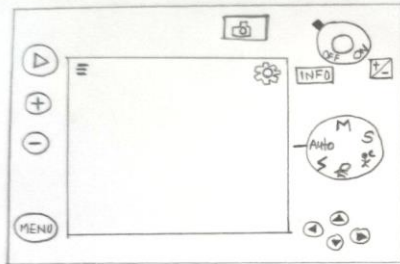


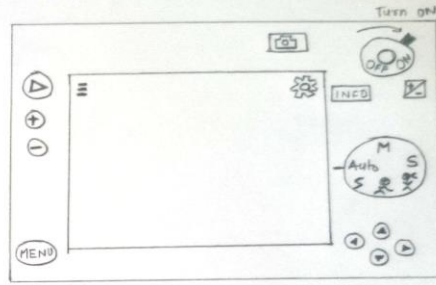
STORYBOARDING

STORYBOARD

TASK-1: SWITCH ON CANON EOS GOOD DSLR CAMERA




1. Main screen of the camera.




2. Turn on the camera by sliding the on/off button.


TASK-2: TAKE A PICTURE



1. Switch on the camera.




2. Press the camera click button to take the picture.




3. Displaying the clicked picture.

STORYBOARD:

TASK-3: TAKING A PICTURE IN NIGHT WITHOUT FLASH (NO FLASH MODE)

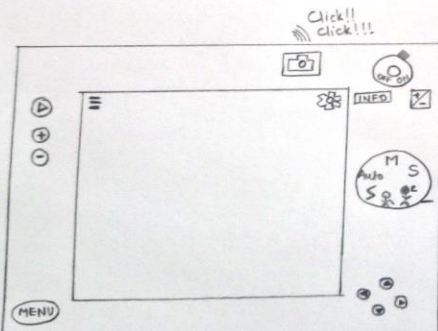


1. Click on no flash mode button and press the click button to take picture.




2. Displaying the clicked picture (no flash mode).

TASK-4: TAKING A PICTURE IN NIGHT USING NIGHT MODE



1. Click on the night mode button and press the click button to take picture.

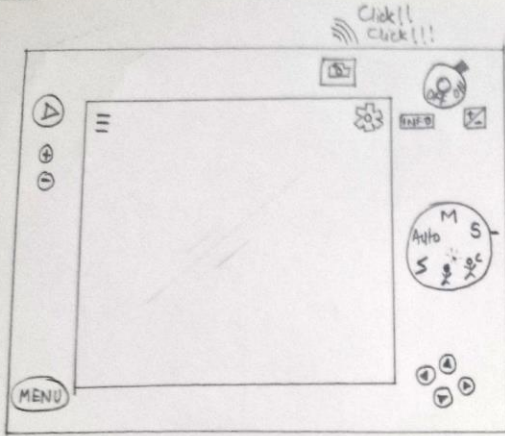


2. Displaying the picture clicked in night mode.

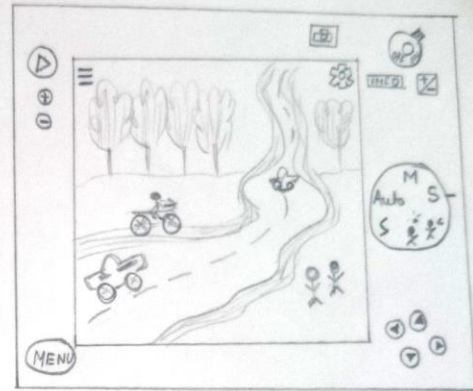
STORYBOARDING

STORYBOARD

TASK-5: TAKING A PICTURE IN MOTION (SPORTS MODE)

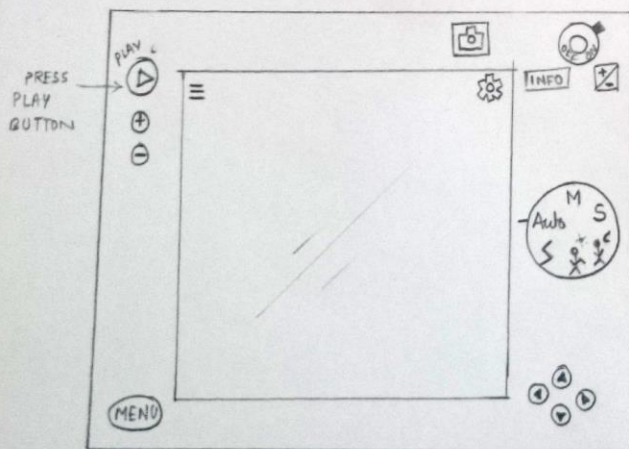


1. Click on sports mode button and press the click button to take picture.




2. Displaying the picture clicked in the sports mode.

TASK-6: VIEW THE PICTURE CLICKED (PLAY BUTTON)



1. Click on the play button to view the clicked pictures.



2. Displaying the picture clicked.