

Cucumber Report

07-Jun-2023, 9:30:20 PM

Start : Jun 07, 9:29:50.019 PM

End : Jun 07, 9:30:14.982 PM

Duration : 24.963 s

Features

Scenarios

Steps

PASSED - 0
FAILED - 1
SKIPPED - 0

PASSED - 0
FAILED - 1
SKIPPED - 0

PASSED - 5
FAILED - 1
SKIPPED - 0



Feature		Scenario				Step			
Name	Duration	T	P	F	S	T	P	F	S
<u>To test EggTimer Site</u>	24.963 s	1	0	1	0	6	5	1	0

#	Feature Name	Scenario Name
1	<u>To test EggTimer Site</u>	<u>To verify time expired message shown on finish of timelapse when a timer is selected</u>

TAG	Scenario				Feature			
Name	T	P	F	S	T	P	F	S
@regression	1	0	1	0	1	0	1	0





#	Feature Name	T	P	F	S	Duration
1	<u>To test EggTimer Site</u>	1	0	1	0	24.963 s

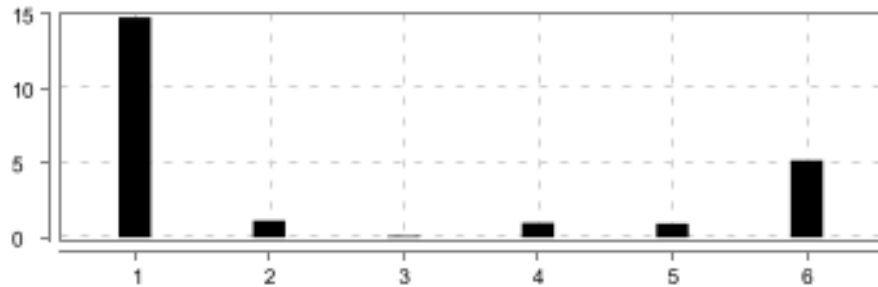



#	Feature Name	Scenario Name	T	P	F	S	Duration
1	<u>To test EggTimer Site</u>	<u>To verify time expired message shown on finish of timelapse when a timer is selected</u>	6	5	1	0	24.944 s

To test EggTimer Site

FAILED	DURATION - 24.963 s	Scenarios Total - 1 Pass - 0 Fail - 1 Skip - 0		Steps Total - 6 Pass - 5 Fail - 1 Skip - 0	
/ 9:29:50.019 PM // 9:30:14.982 PM /					

To verify time expired message shown on finish of timelapse when a timer is selected

<div>FAILED</div> <div>DURATION - 24.944 s</div>		<div></div>	<div>Steps</div> <div>Total - 6</div> <div>Pass - 5</div> <div>Fail - 1</div> <div>Skip - 0</div>	<div></div>
<div>/ 9:29:50.038 PM // 9:30:14.982 PM /</div>				
<div>To test EggTimer Site</div>				
<div>@regression</div>				

#	Step / Hook Details	Status	Duration
1	Given read the browser from properties file	PASSED	14.782 s
2	And read the url from properties file and navigates	PASSED	1.120 s
3	Then verify that the page gets loaded	PASSED	0.078 s
4	When user enters "5" in the textbox	PASSED	0.969 s
5	And clicks on start button	PASSED	0.933 s
6	Then verify user is able to see the alert when "5" is reached	FAILED	5.178 s
	org.openqa.selenium.TimeoutException: Expected condition failed: waiting for alert to be present (tried for 5 second(s) with 500 milliseconds interval) Build info: version: '4.9.1', revision: 'eb2032df7f' System info: os.name: 'Windows 11', os.arch: 'amd64', os.version: '10.0', java.version: '11.0.18' Driver info: org.openqa.selenium.chrome.ChromeDriver Capabilities {acceptInsecureCerts: false, browserName: chrome, browserVersion: 114.0.5735.90, chrome: {chromedriverVersion: 114.0.5735.90 (386bc09e8f4f..., userDataDir: C:\Users\chitr\AppData\Loca...}, goog:chromeOptions: {debuggerAddress: localhost:57913}, networkConnectionEnabled: false, pageLoadStrategy: normal, platformName: windows, proxy: Proxy(), se:cdp: ws://localhost:57913/devtoo..., se:cdpVersion: 114.0.5735.90, setWindowRect: true, strictFileInteractability: false, timeouts: {implicit: 0, pageLoad: 300000, script: 30000}, unhandledPromptBehavior: dismiss and notify, webauthn:extension:credBlob: true, webauthn:extension:largeBlob: true, webauthn:extension:minPinLength: true, webauthn:extension:prf: true, webauthn:virtualAuthenticators: true} Session ID: 4751a5f8d65d9288a300b12bc4ebc048 at org.openqa.selenium.support.ui.WebDriverWait.timeoutException(WebDriverWait.java:87) at org.openqa.selenium.support.ui.FluentWait.until(FluentWait.java:231)		

#	Step / Hook Details	Status	Duration
	<div>at eggTimer.util.WebDriverUtil.waitForAlertPresent(WebDriverUtil.java:35)</div> <div>at pages.EggTimerPage.verifyAlertPopUp(EggTimerPage.java:47)</div> <div>at eggTimer.stepDef.EggTimerStepDef.verify_user_is_able_to_see_the_alert_when_is_reached(EggTimerStepDef.java:45)</div> <div>at ?.verify user is able to see the alert when "5" is reached(file:///D:/Automation/Framework/src/test/resources/features/eggTimer.feature:10)</div> <div>* Not displayable characters are replaced by '?'. </div>		