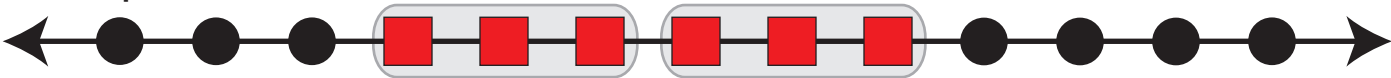



Exemplar: Class A



$$\text{dist}(\bullet, \blacksquare) - \Delta \approx -\Delta$$

Exemplar: Class A




$$\text{dist}(\bullet, \bullet) - \Delta \approx \Delta$$

$$\text{dist}(\bullet, \blacksquare) - \Delta \approx \Delta$$

$$\text{dist}(\bullet, \bullet) - \Delta \approx \Delta$$

Exemplar: Class B



$$\text{dist}(\bullet, \bullet) - \Delta \approx \Delta$$

$$\text{dist}(\blacksquare, \bullet) - \Delta \approx \Delta$$