

Superstores Orders Dashboard

Filter by Year

Year

2021

734.36K

Sum of Sales

12K


Sum of Quantity

93.62K

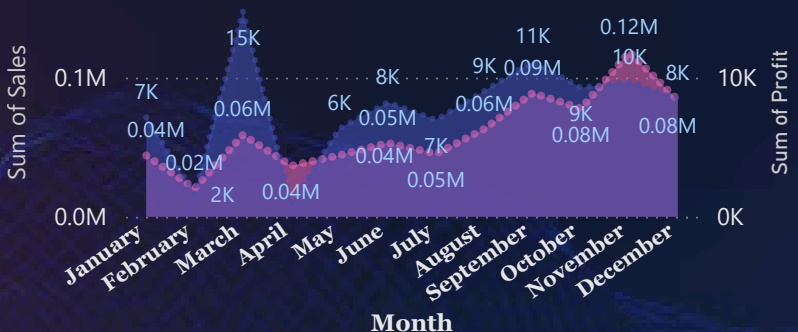
Sum of Profit

Total Sales by Sub-Category and Region

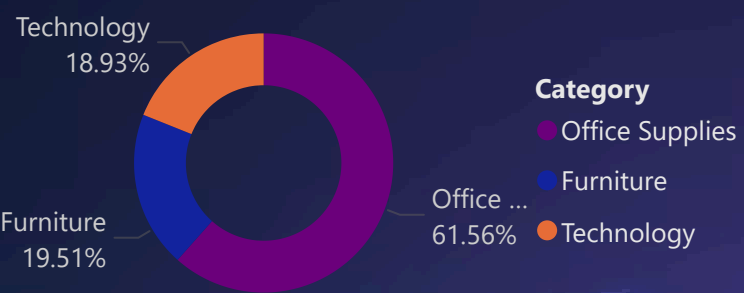
Region ● Central ● East ● South ● West



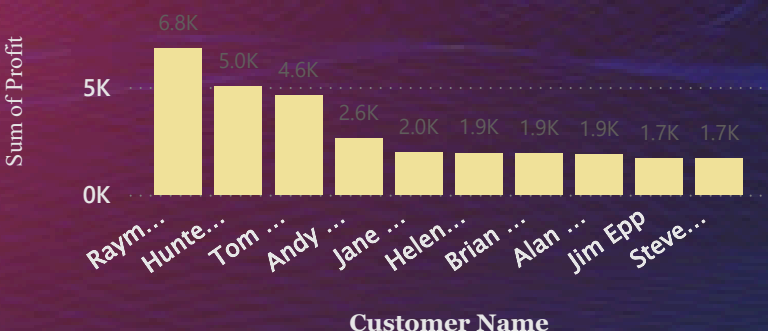
Monthly Sales vs Profit



% of Quantity by Category



Top 10 Customers



Product-Level Correlation



Top 5 State-wise Profit

