

# Credit Card Transaction Report

Week\_Start\_Date

☐ Select all

Q2

Q3

Q1

Q4

Gender

☐ F

☐ M

Revenue :

55M

Trans Amount :

45M

Total interest :

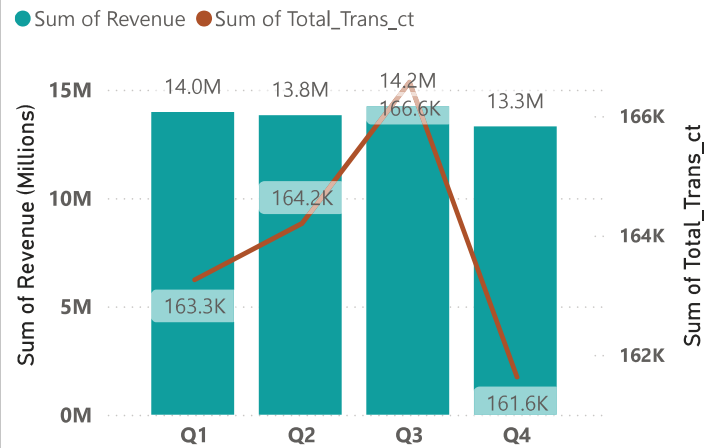
8M

Trans count :

656K

Card_Category	Sum of Revenue	Sum of Total_Trans_Amt	Sum of Interest_Earned
Platinum	1,135,608	953314	161,629
Gold	2,454,072	2024078	373,784
Silver	5,586,332	4586746	812,081
Blue	46,139,398	36957875	6,495,888
Total	55,315,410	44522013	7,843,382

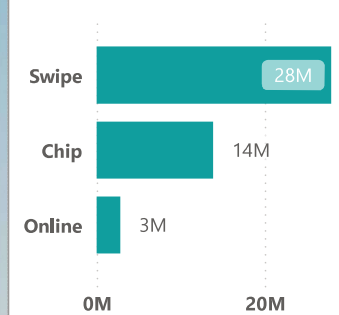
QTR Revenue and Total Trans Count



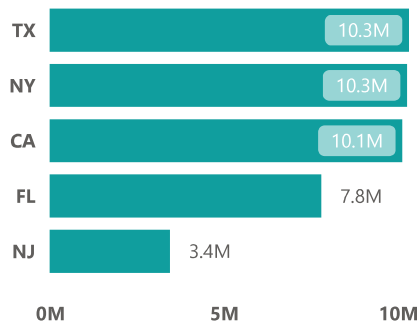
Card Category



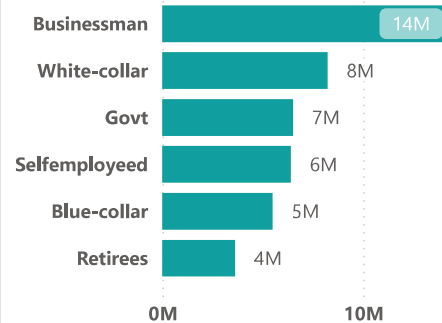
Transaction values of Mode



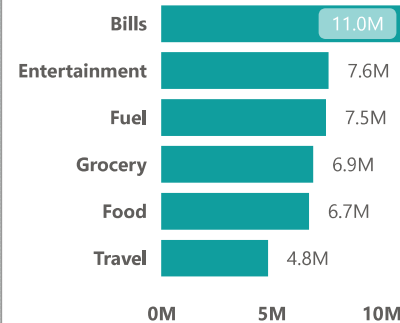
Top 5 State by Transaction



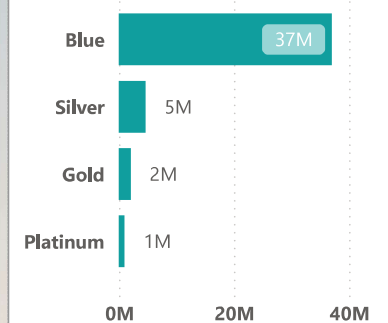
Transaction by Customer Category



Transaction by Expenditure type



Transaction of Card Category



# Credit Card Customer Report

Week\_Start\_Date

☐ Select all

Q2

Q3

Q1

Q4

Avg Income :

57K

Avg cc trans :

4.4K

CSS :

3.19

Gender

M

F

Transaction Mode

Swipe

Online

Chip

Card Category

Silver

Blue

Gold

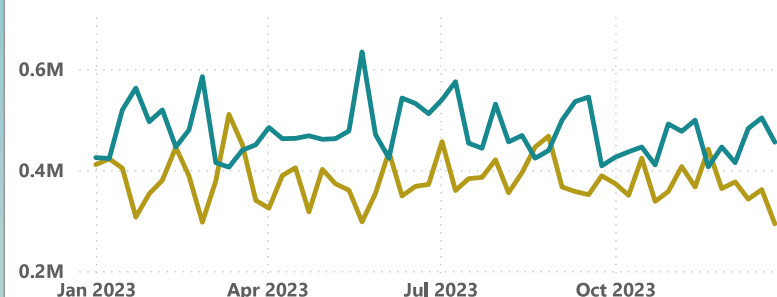
Platinum

Customer_Job	Average of Income	Average of Total_Trans_Amt
Businessman	98348	7515
White-collar	67400	5332
Govt	58212	4267
Retirees	49366	3675
Blue-collar	45765	3476
Selfemployed	29248	2484

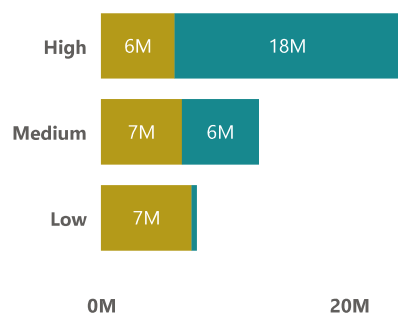
## Delinquent Account

Customer_Job	0	1
Blue-collar	94.49%	5.51%
Businessman	94.69%	5.31%
Govt	92.59%	7.41%
Retirees	93.81%	6.19%
Selfemployed	93.51%	6.49%
White-collar	94.49%	5.51%
Total	93.93%	6.07%

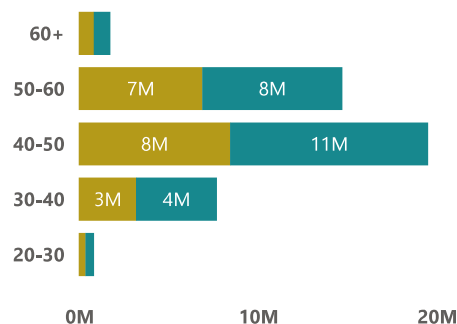
## Transaction by Week



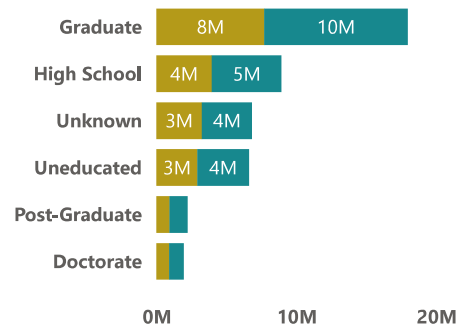
## Transaction values by Income-group



## Transaction by Age-group



## Transaction by Education-level



## Transaction by Status

