

**Nama** : Rusdi Abdul Gani

**NIM** : I.2111736

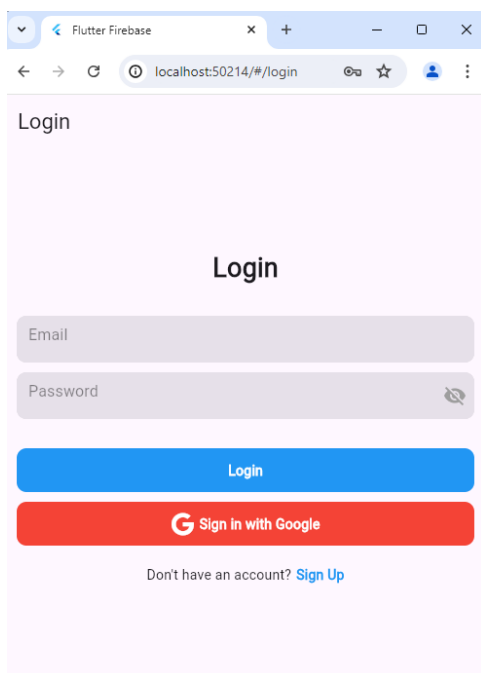
**Prodi** : Ilmu Komputer

**Matkul** : Mobile Programming (UAS)

---

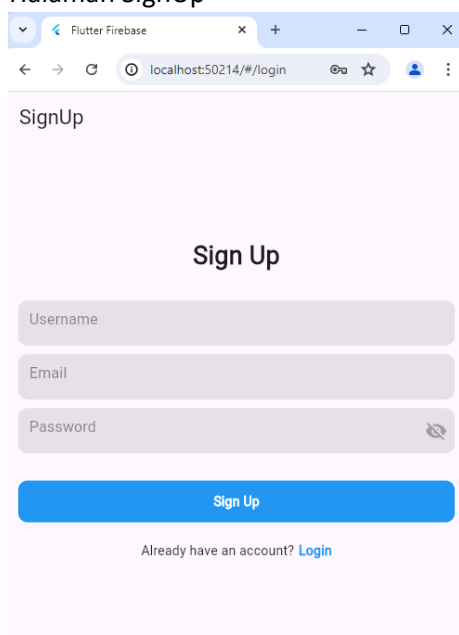
## Bukti Screenshot :

### 1. Halaman Login



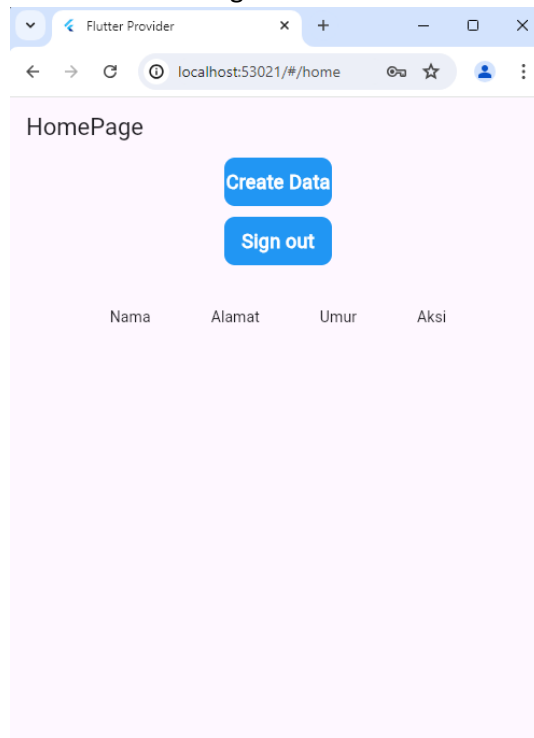
The screenshot shows a web browser window with the title "Flutter Firebase". The address bar displays "localhost:50214/#/login". The page content is a login form with a light pink background. At the top, the word "Login" is displayed. Below it, the title "Login" is centered. There are two input fields: "Email" and "Password". The "Password" field has a toggle icon for visibility. Below the input fields is a blue "Login" button. Underneath the button is a red button with the Google logo and the text "Sign in with Google". At the bottom, there is a link that says "Don't have an account? Sign Up".

### 2. Halaman SignUp

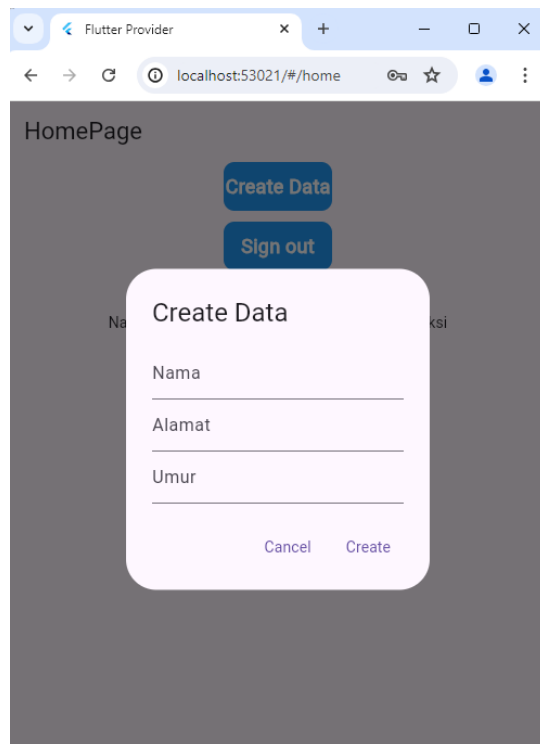


The screenshot shows a web browser window with the title "Flutter Firebase". The address bar displays "localhost:50214/#/login". The page content is a sign-up form with a light pink background. At the top, the word "SignUp" is displayed. Below it, the title "Sign Up" is centered. There are three input fields: "Username", "Email", and "Password". The "Password" field has a toggle icon for visibility. Below the input fields is a blue "Sign Up" button. At the bottom, there is a link that says "Already have an account? Login".

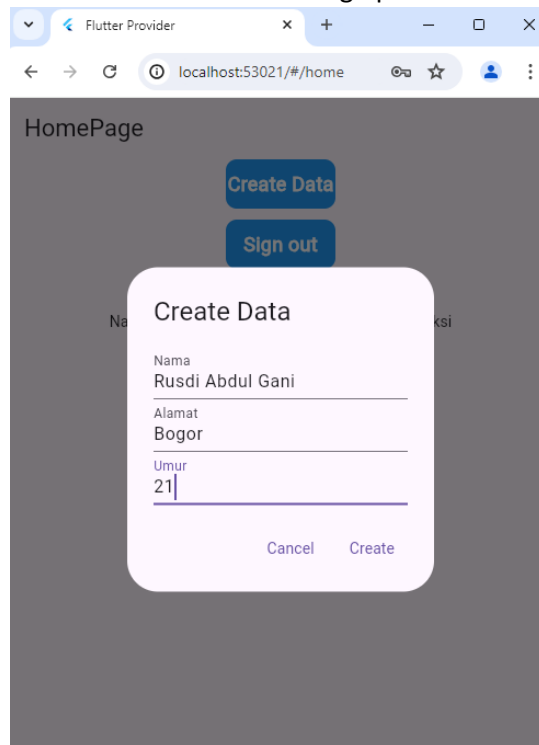
### 3. Halaman Home Page



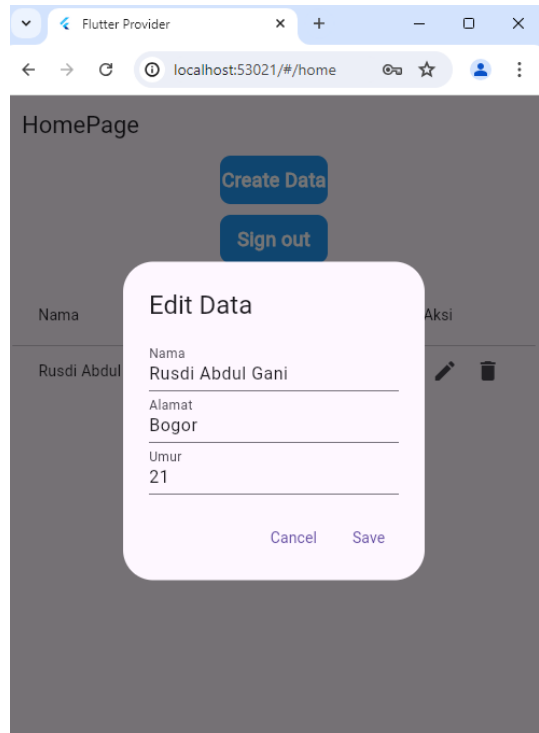
### 4. Halaman Create Data



## 5. Halaman Create Ketika menginput data



## 6. Halaman Edit Data



7. Halaman Delete Data

Untuk Delete data saya setting Ketika saya klik tombol delete (icon trash) maka langsung terhapus tanpa memunculkan halaman form delete data.

8. Halaman Home Page setelah melakukan Proses CRUD

