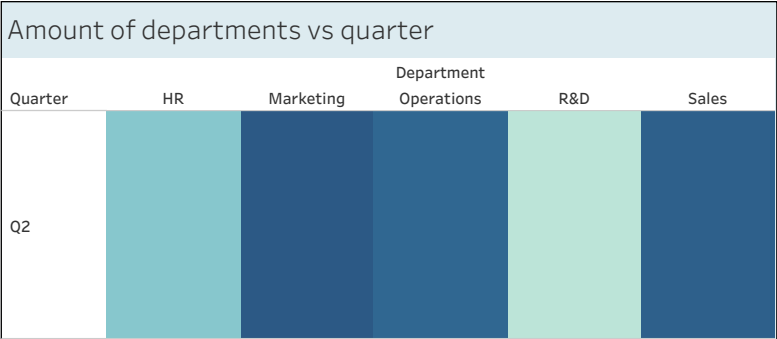
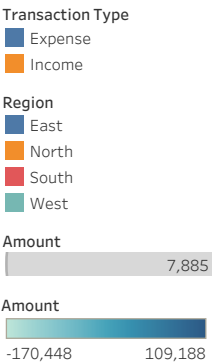
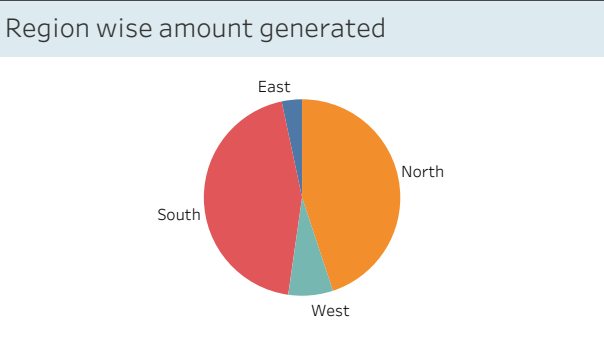
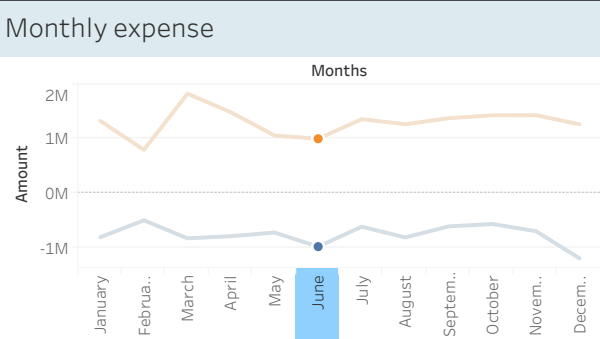
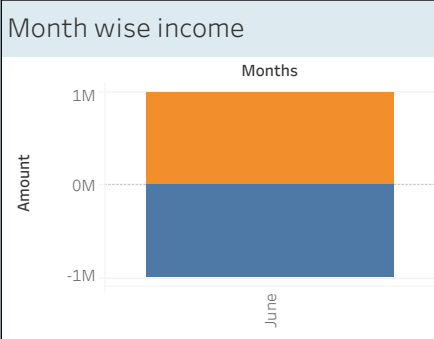


Finance Dashboard



Amount distributed across account and sub account

Account Ty..	Sub Account	Currency		
		EUR	INR	USD
Asset	Accounts R..		81.488	43.512
	Cash			
	Inventory	65.290	53.266	95.244
	Investments	25.483		166.030
Equity	Common St..	184.913	84.739	
	Retained E..			
Expense	Marketing ..	-3.571		
	R&D Expense	-23.250		-116.137
	Rent	-88.613		
	Salaries			-19.914
	Utilities	-99.083	53.236	
Liability	Accounts P..		67.308	
	Accrued Ex..		52.896	-94.540
	Loans	-89.304	-86.000	-196.132
Revenue	Investment ..		92.855	57.912
	Product Sal..		47.134	
	Service Inco			