

Filter By City

All

Filter By Room Type

All

May 22Jun 22Jul 22

W 19W 20W 21W 22W 23W 24W 25W 26W 27W 28W 29W 30W 31W 32

Revenue

1709M

↓ -0.95

RevPar

7347

↓ -0.68

DSRN

2,528

↑ 0.00

Occupandy %

58%

↑ 0.28

ADR

12.7K

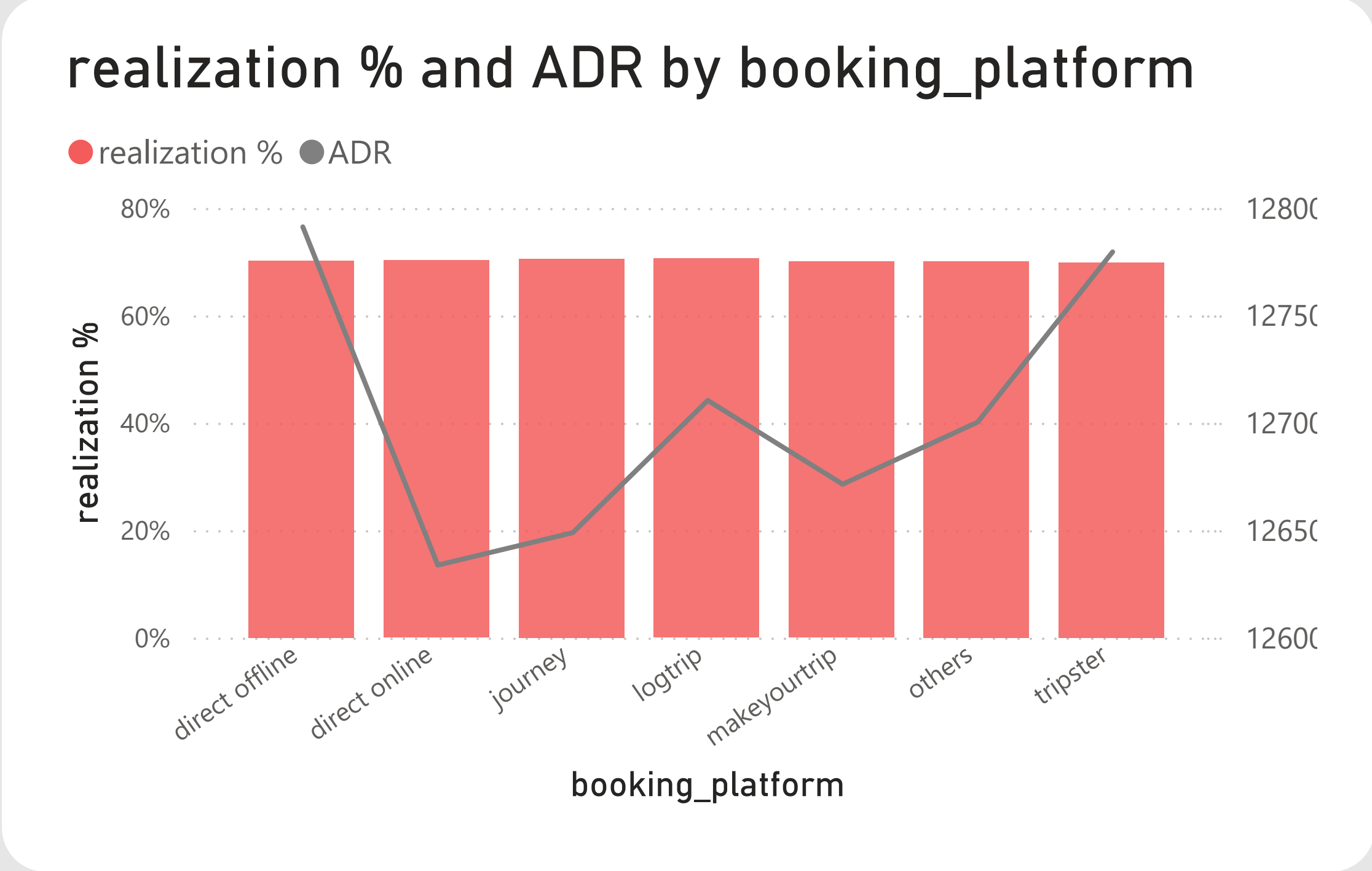
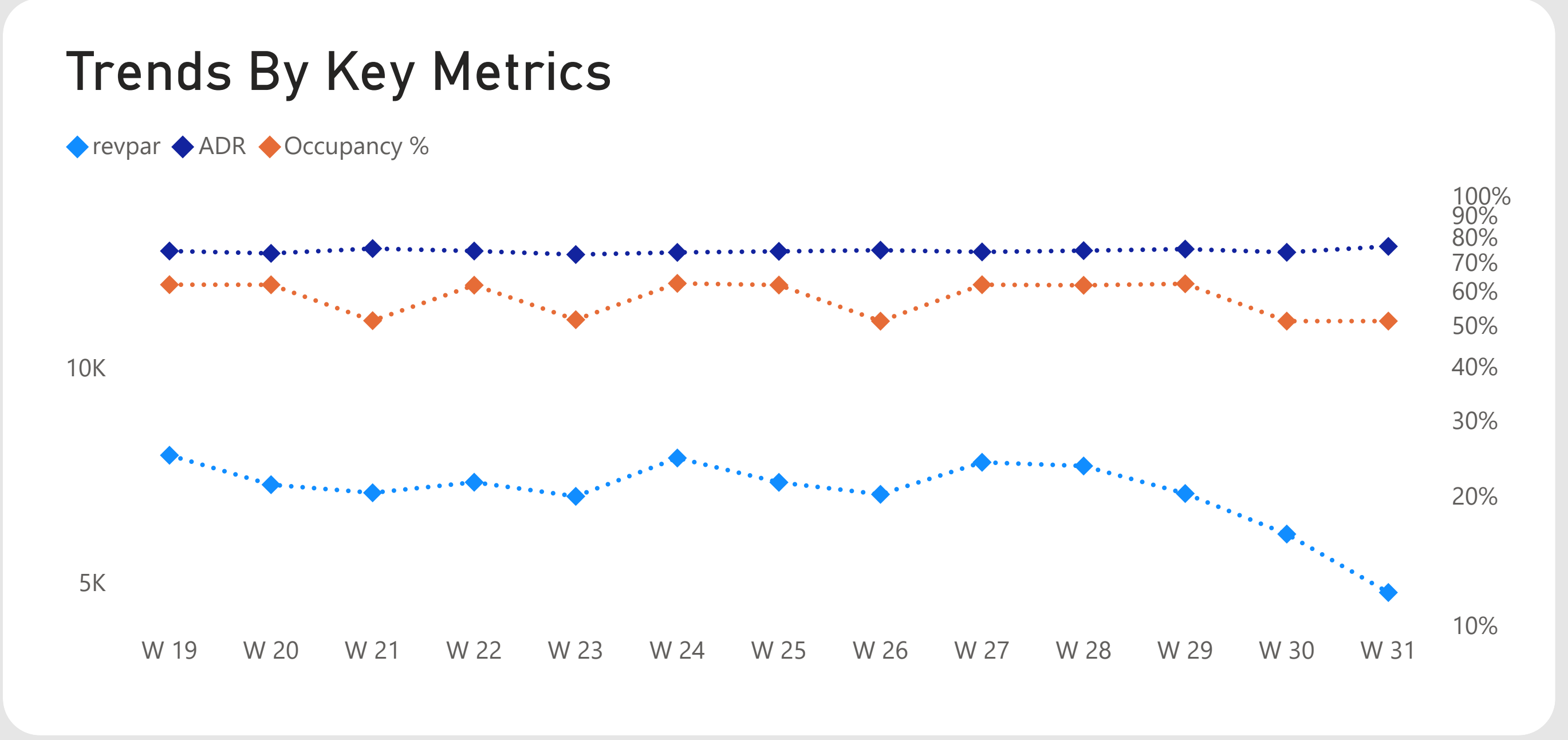
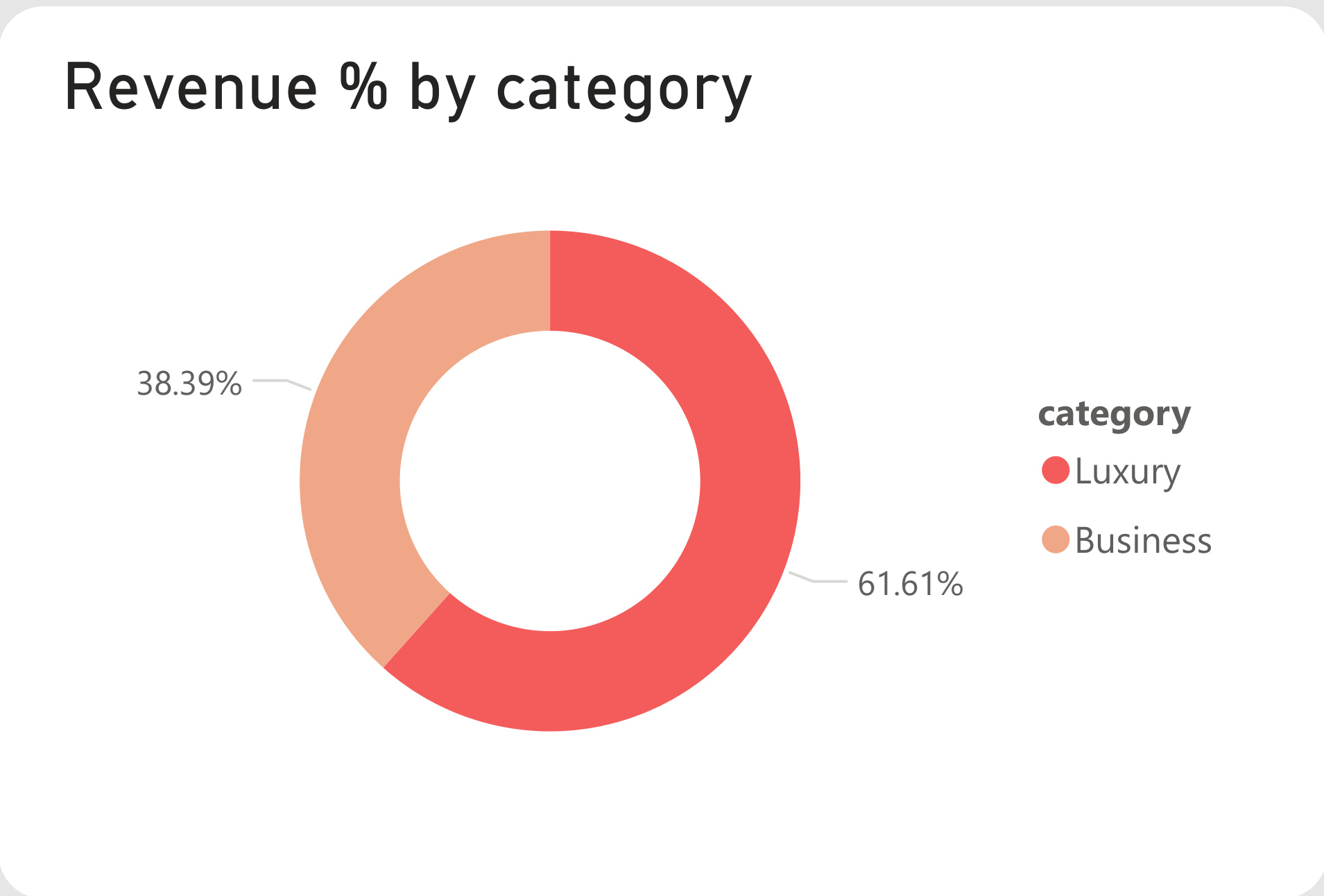
↑ 0.04

Realization %

70%

↑ 0.02

	revpar	Occupancy %	realization %	ADR
weekend	7086.65	63%	70%	12732.11
weekday	7020.56	56%	70%	12692.24
Total	7039.24	58%	70%	12703.55



property_id	property_name	city	Revenue	revpar	Occupancy %	ADR	DSRN	DBRN	DURN	realization %	cancellation %	avg ratings
16559	Atliq Exotica	Mumbai	118M	10640	66%	16142	121	80	56	70%	24.61%	4.32
17559	Atliq Exotica	Mumbai	94M	10116	66%	15304	101	67	47	71%	24.01%	4.32
18562	Atliq Bay	Hyderabad	69M	6221	66%	9444	121	80	56	70%	24.70%	4.30
17561	Atliq Blu	Mumbai	74M	9452	66%	14262	85	56	39	70%	24.52%	4.30
17563	Atliq Palace	Mumbai	102M	10609	66%	16019	104	69	49	71%	24.38%	4.29
19560	Atliq City	Bangalore	82M	8989	66%	13694	99	65	45	69%	26.38%	4.28
19562	Atliq Bay	Bangalore	82M	9335	66%	14185	96	63	45	70%	24.33%	4.28
16561	Atliq Blu	Delhi	58M	8626	66%	13113	73	48	34	70%	25.51%	4.28
16563	Atliq Palace	Delhi	89M	8281	66%	12472	117	78	54	70%	25.26%	4.27
18560	Atliq City	Hyderabad	61M	6084	66%	9191	109	72	51	71%	24.03%	4.26
16558	Atliq Grands	Delhi	36M	7538	66%	11437	52	34	24	70%	25.06%	4.25
18561	Atliq Blu	Hyderabad	56M	5693	66%	8678	107	70	49	70%	24.17%	4.25
19561	Atliq Blu	Bangalore	73M	6778	53%	12720	117	62	44	70%	24.65%	3.08
18563	Atliq Palace	Hyderabad	45M	5025	53%	9484	97	51	36	70%	25.95%	3.07
Total			1709M	7347	58%	12696	2,528	1,463	1,026	70%	24.83%	3.62