

AtliqO Telecom Service

3.19K

total_revenue

200.74

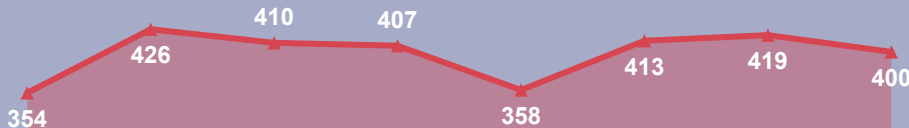
ARPU

1.62K

Total active users

0.13K

Total Unsubscribe users



plan

All

month_name

All

city_name

All

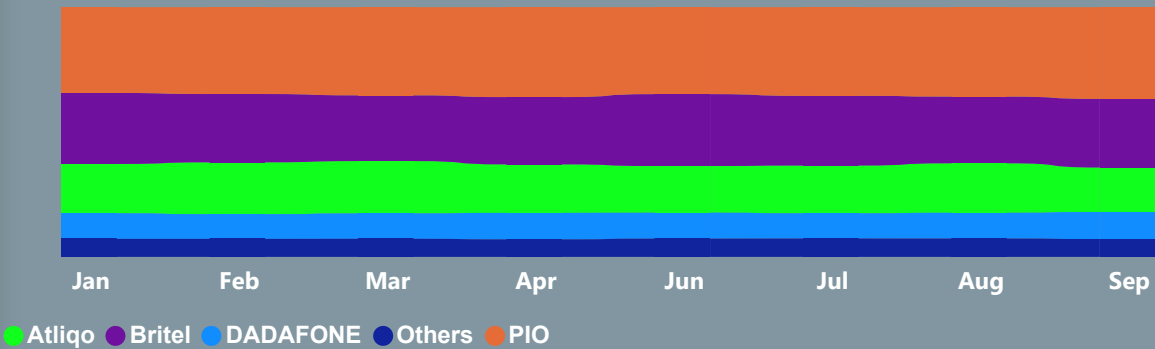
plan_description

All

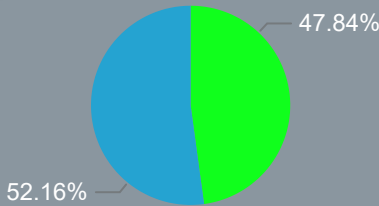
City with Total Active Users and Unsubscribe Users

Mumbai	92.84%	7.16%
Kolkata	92.81%	7.19%
Delhi	92.20%	7.80%
Bangalore	93.45%	6.55%
Chennai	92.36%	7.64%
Pune	92.70%	7.30%
Hyderabad	92.70%	7.30%
Ahmedabad	93.10%	6.90%
Jaipur	92.58%	7.42%
Lucknow	93.08%	6.92%
Patna	92.86%	7.14%

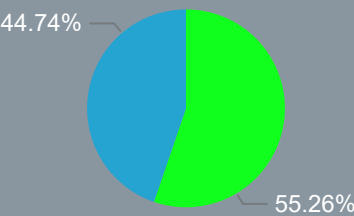
Market Share % of AtliqO



Active users Before and After 5G



Unsubscribe users Before and After 5G



Revenue Before and After 5G



Total Revenue By Plans

