

Shape

Baguette

Cushion Brilliant

Marquise

Cushion Modified

Oval

Cushion Modifie...

Pear

Emerald

Princess

Heart

ROUND

Diamond : Inventory Vs Sales Analysis Dashboard

19.87K

Total Inventory

22.79M

Inventory Amount

7560

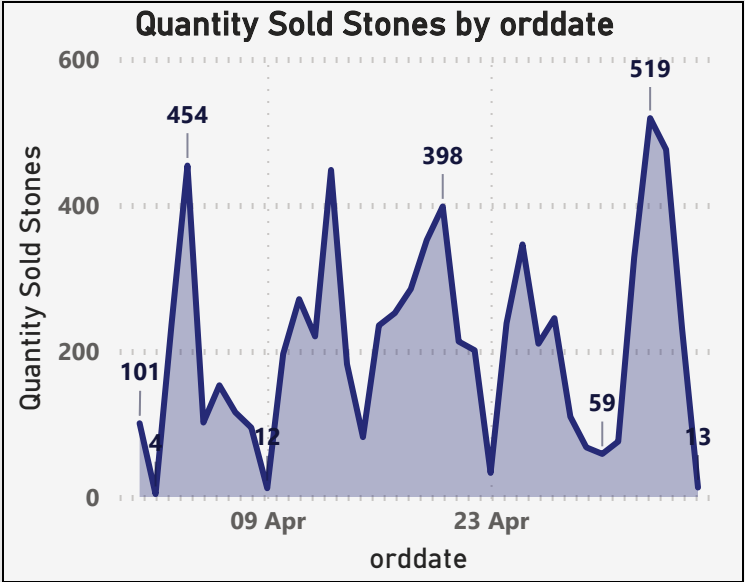
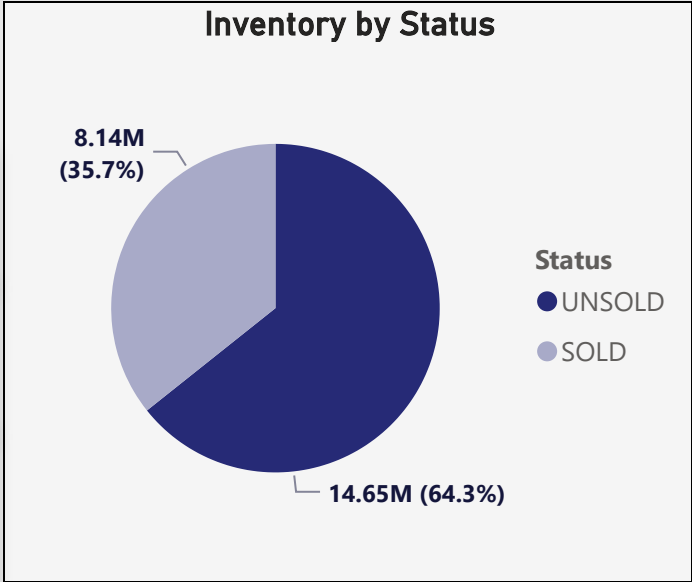
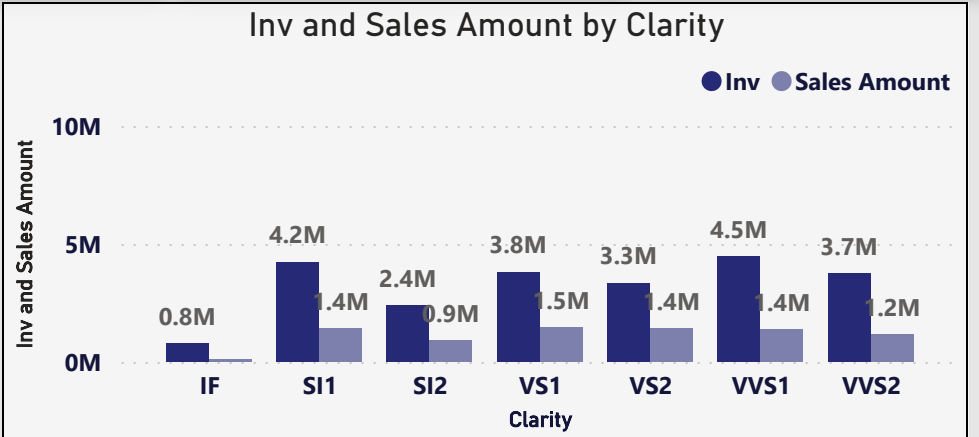
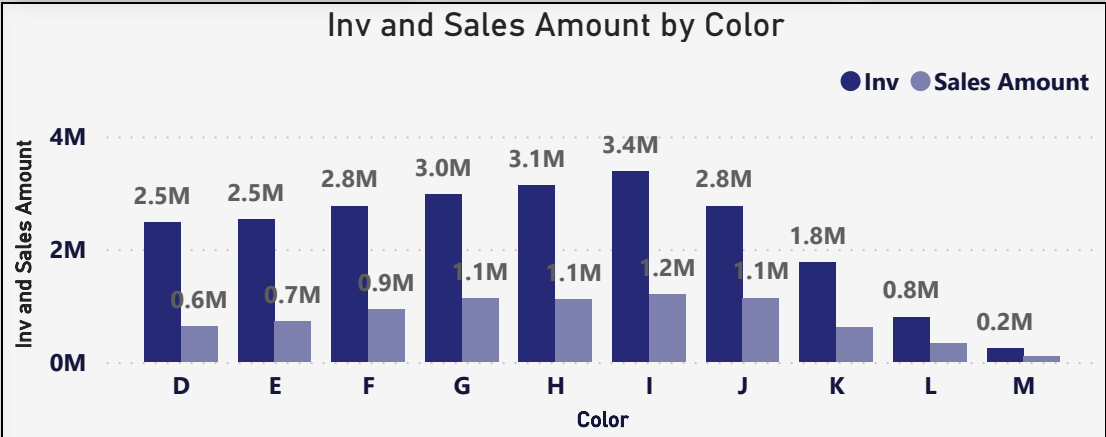
Sale Stones

7.88M

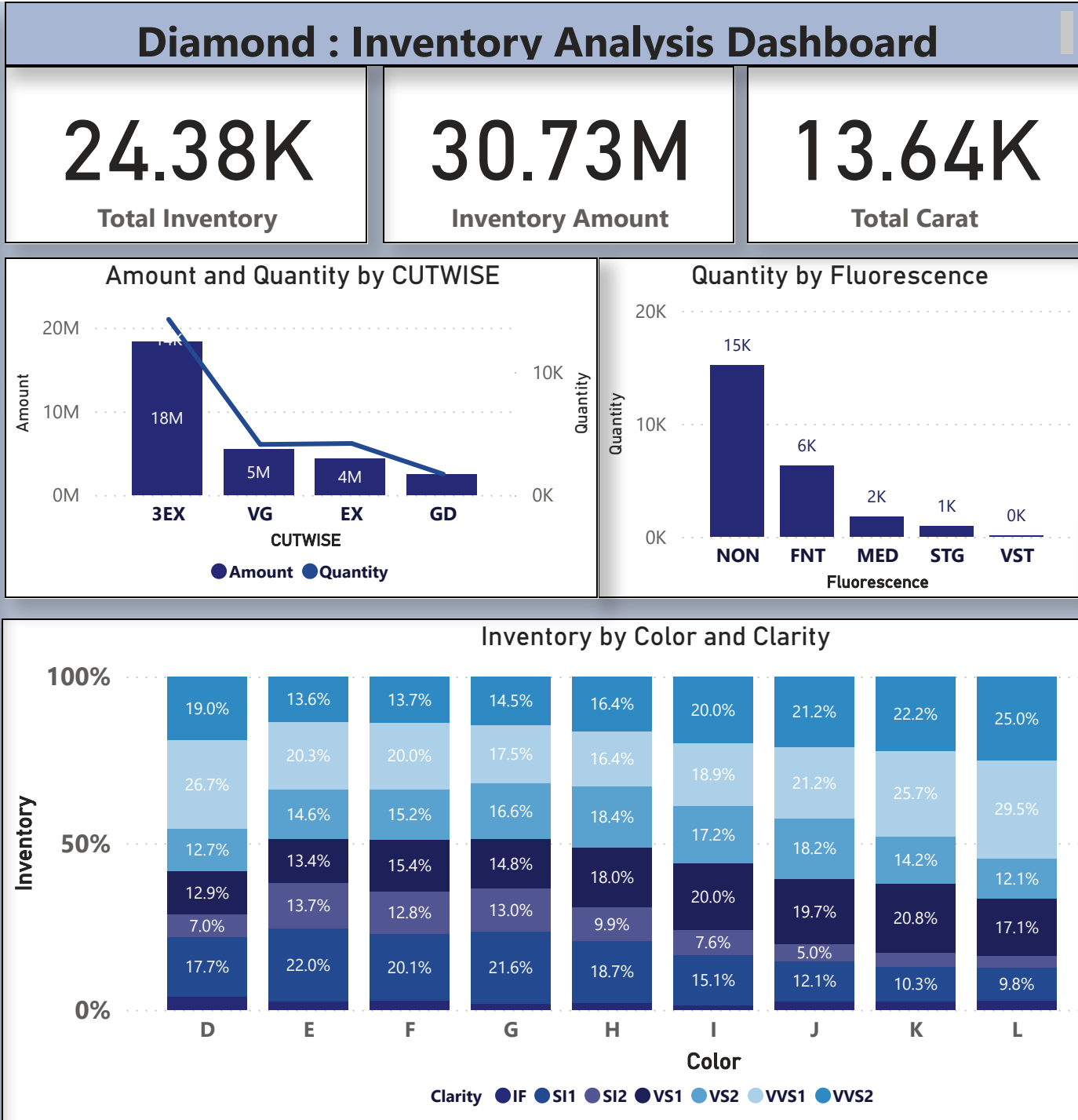
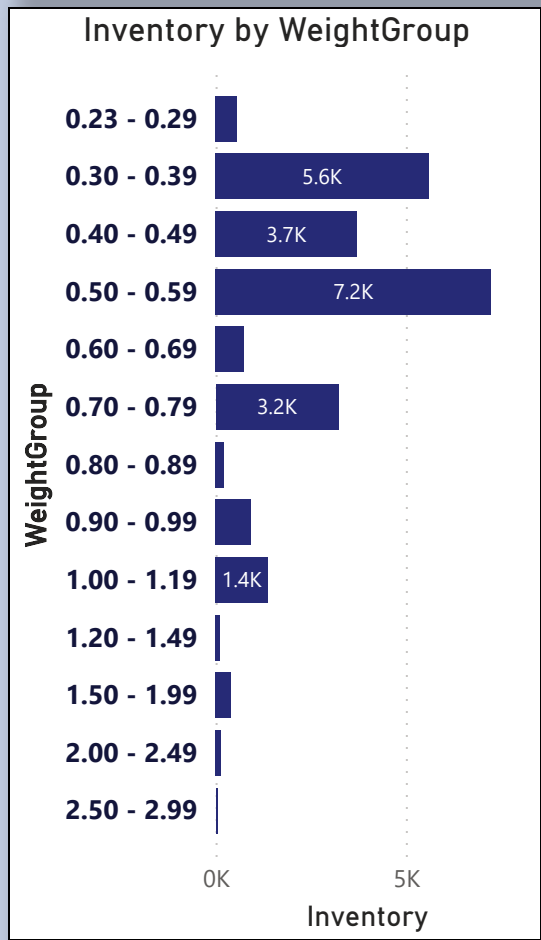
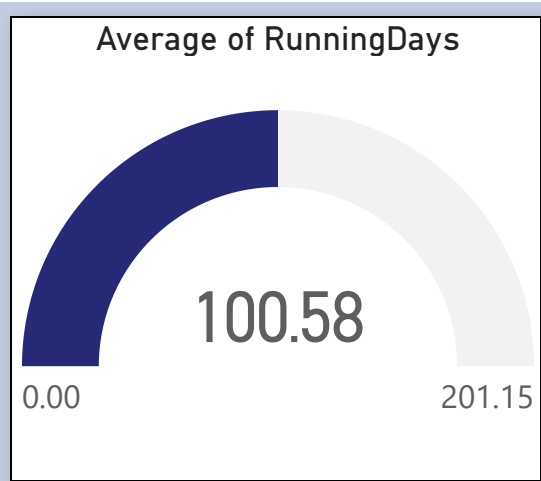
Sales Amount

34.6%

Percentage Sold



Location	Inv	Sales
INDIA	1,16,75,010.47	32,63,808.
HONGKONG	62,50,181.59	30,49,672.
UNITED STATES	38,44,794.67	11,42,260.
BELGIUM	5,77,538.96	2,48,869.
UNITED KINGDOM	1,12,522.57	98,738.
MEXICO	35,535.33	35,308.
DUBAI	25,537.35	24,616.
SINGAPORE	18,766.36	18,766.
CANADA	1,24,688.87	
GERMANY	1,24,729.10	
Total	2,27,89,305.28	78,82,041.



Milky	ROUND
All	19868
Hue	Emerald
All	937
Polish	Oval
All	880
Symmetry	Princess
All	757
CutGrade	Pear
All	635
	Long Radiant
	488
	Heart
	230
	Cushion Modified
	181
	Marquise
	127
	Cushion Modified...
	97
	Cushion Brilliant
	85
	Square Emerald
	54
	Baguette
	44

Diamond : Sale Analysis Dashboard

6991

Quantity

7.84M

Sale Amount

3.82K

Carat

27.3%

Percentage Sold

Cut

All

Symmetry

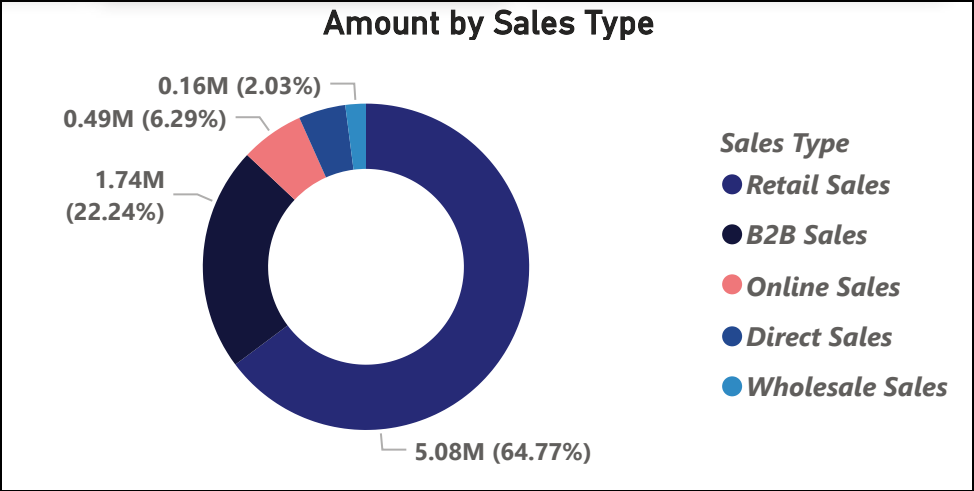

All

Polish

All

01-04-2023

30-04-2023



Color	IF	SI1	SI2	VS1	VS2	VVS1	VVS2	Total
D	9	126	60	79	77	157	92	600
E	10	188	98	89	93	107	92	677
F	10	178	96	139	146	203	131	903
G	13	187	135	166	152	168	123	944
H	14	212	109	185	181	122	140	963
I	9	146	92	218	152	187	164	968
J	19	133	42	255	205	176	167	997
K	11	67	32	135	103	101	110	559
L	5	25	12	54	37	60	46	239
M	12	9	4	24	10	26	14	99
Total	112	1271	680	1345	1157	1307	1079	6951

