

GENDER DATAS VISUALIZATION

Gender

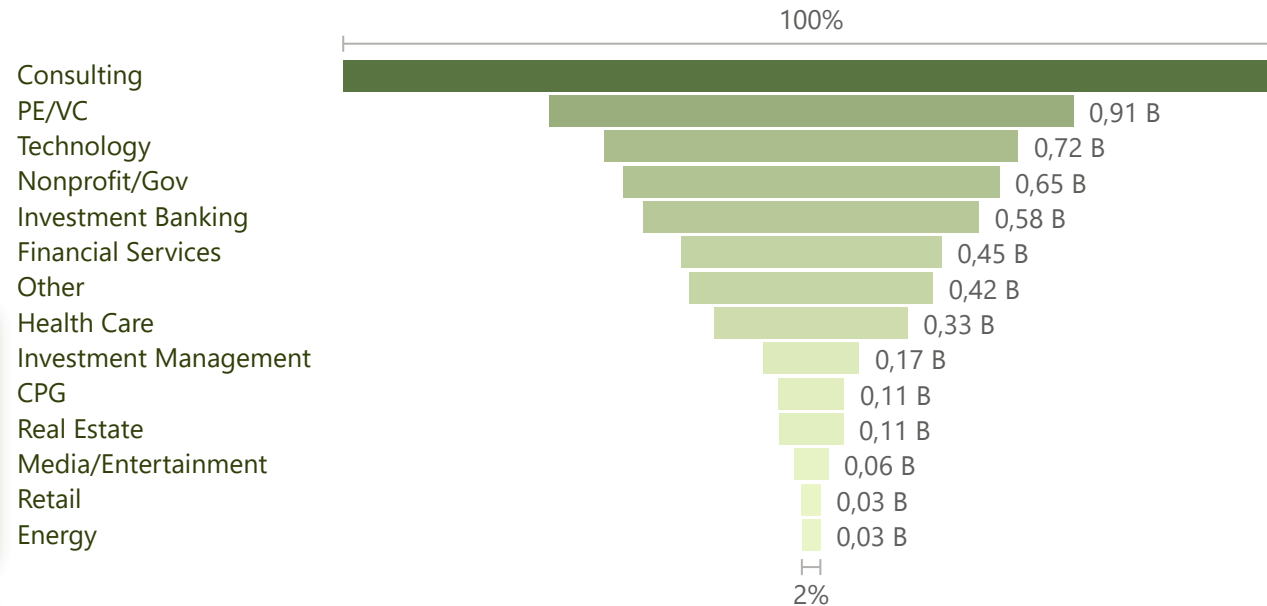
Female

Male

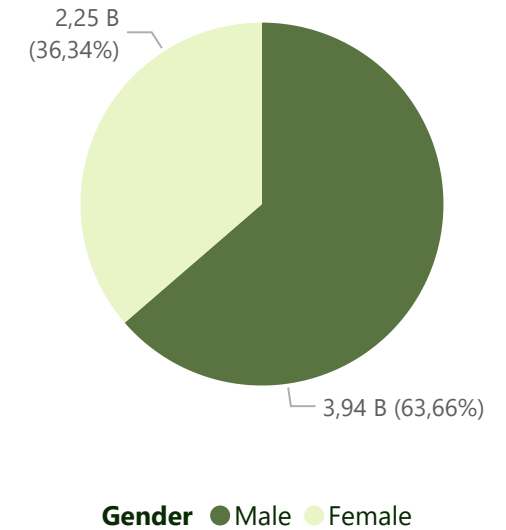
Admission

- ☐ Admit
- ☐ Refusing
- ☐ Waitlist

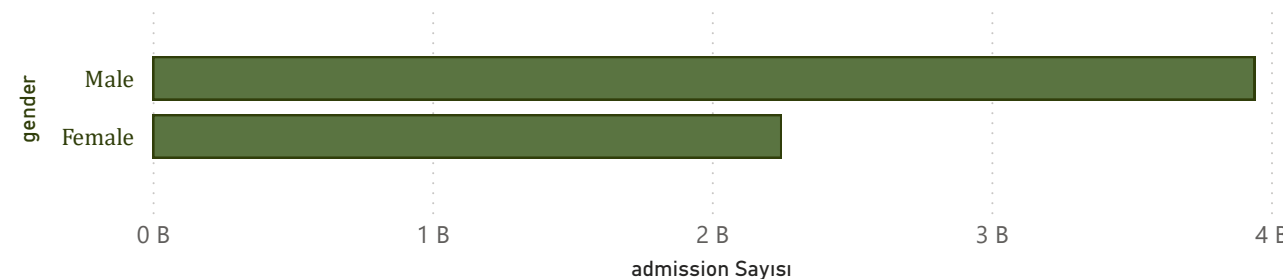
Admission by Work Industry



Admission Ratio by Gender



Admission by Gender



| Gender | Admission | Avg. Gmat |
|--------|-----------|-----------|
| Male | Admit | 7026,22 |
| Male | Waitlist | 6928,00 |
| Female | Admit | 6828,44 |
| Female | Waitlist | 6544,00 |
| Male | Refusing | 6447,26 |
| Female | Refusing | 6409,25 |
| Total | | 6510,93 |

| Gender | Admission | Major | Work Exp. |
|--------|-----------|------------|-----------|
| Female | Admit | Business | 6770 |
| Female | Admit | Humanities | 9780 |
| Female | Admit | STEM | 6230 |
| Female | Refusing | Business | 27570 |
| Female | Refusing | Humanities | 35200 |
| Total | | | 310750 |

Admission Rate by Race and International

Race Number

6

International

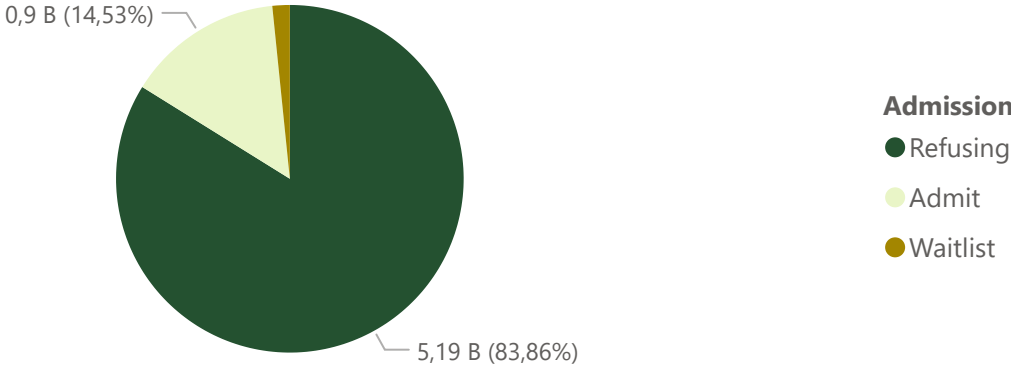
False

Doğru

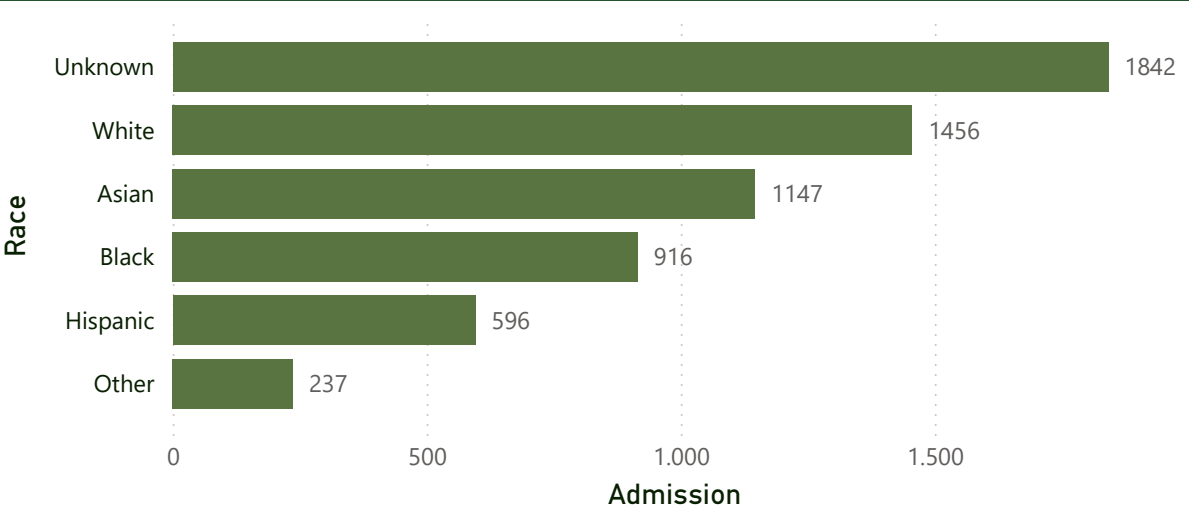
International Ratio Table

| International | Race | Gender | Admission |
|---------------|----------|--------|-----------|
| Doğru | Unknown | Male | 1183 |
| False | White | Male | 931 |
| False | Asian | Male | 733 |
| Doğru | Unknown | Female | 659 |
| False | Black | Male | 576 |
| False | White | Female | 525 |
| False | Asian | Female | 414 |
| False | Hispanic | Male | 374 |
| False | Black | Female | 340 |
| Total | | | 6194 |

Admission by International Student



Admission by Race



Admission by International

