

Cucumber Report

08-Nov-2023, 10:26:23 am

Start : Nov 08, 10:24:34.041 am

End : Nov 08, 10:26:21.000 am

Duration : 1 m 46.959 s

Features

Scenarios

Steps

PASSED - 1

FAILED - 0

SKIPPED - 0

PASSED - 3

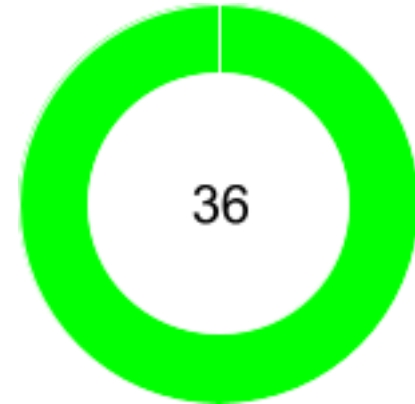
FAILED - 0

SKIPPED - 0

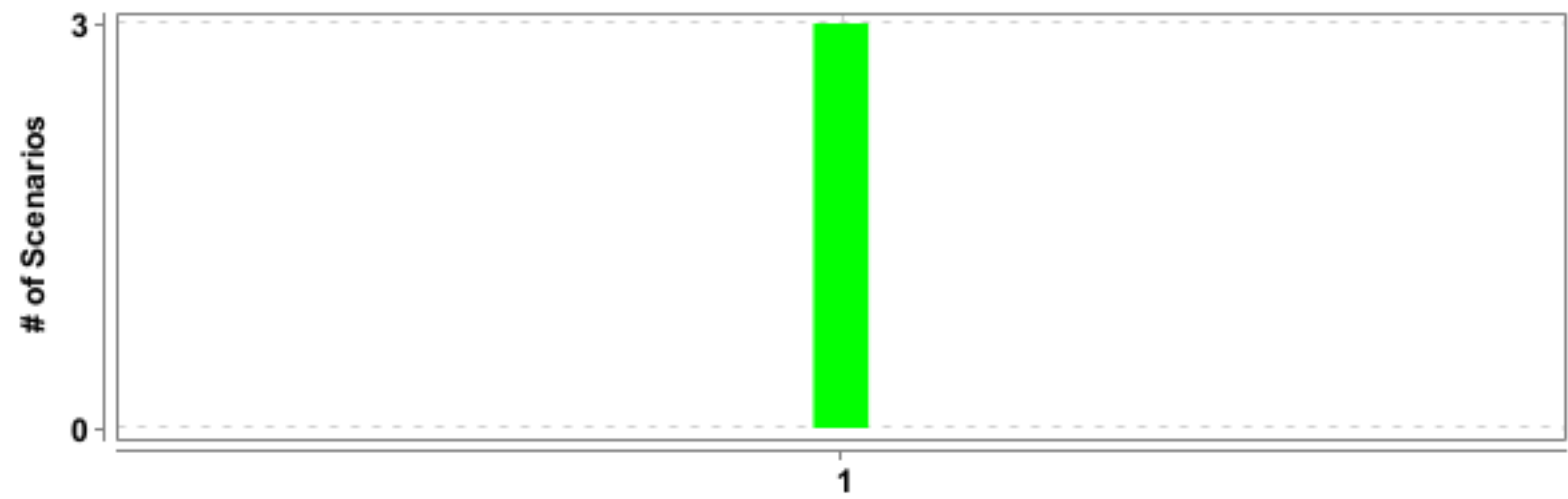
PASSED - 36

FAILED - 0

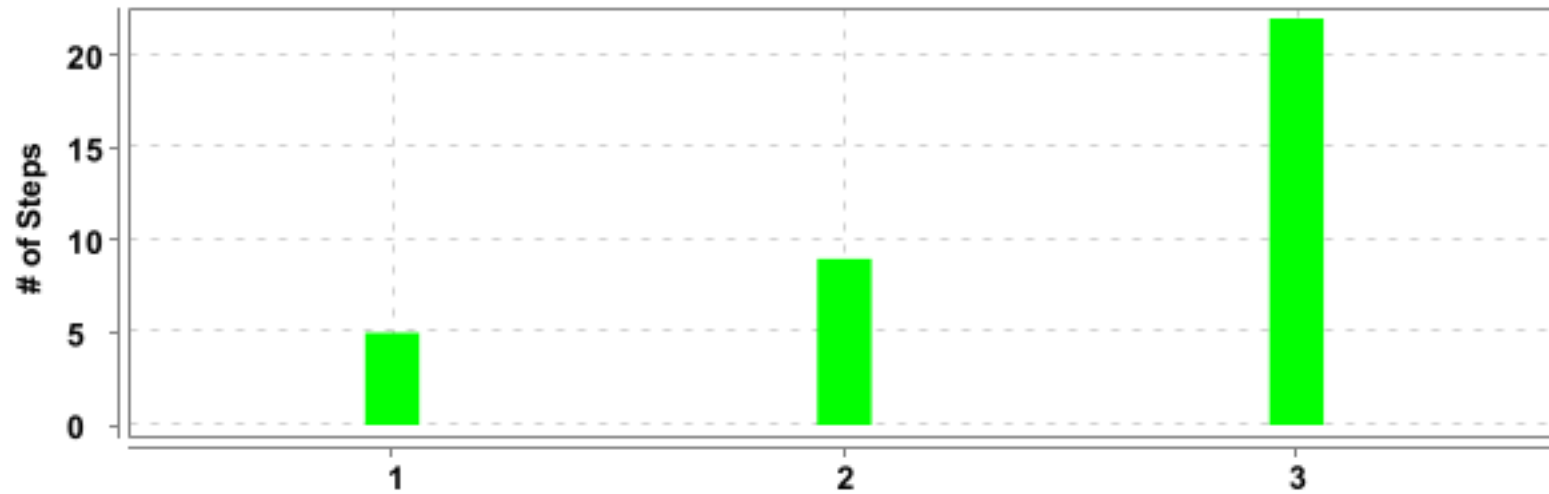
SKIPPED - 0



Feature		Scenario				Step			
Name	Duration	T	P	F	S	T	P	F	S
<u>To Manage Patient Record Details By Using OpenMrs Application</u>	1 m 46.959 s	3	3	0	0	36	36	0	0


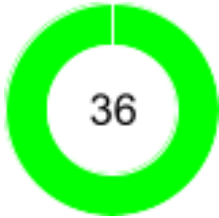


#	Feature Name	T	P	F	S	Duration
1	<u>To Manage Patient Record Details By Using OpenMrs Application</u>	3	3	0	0	1 m 46.959 s

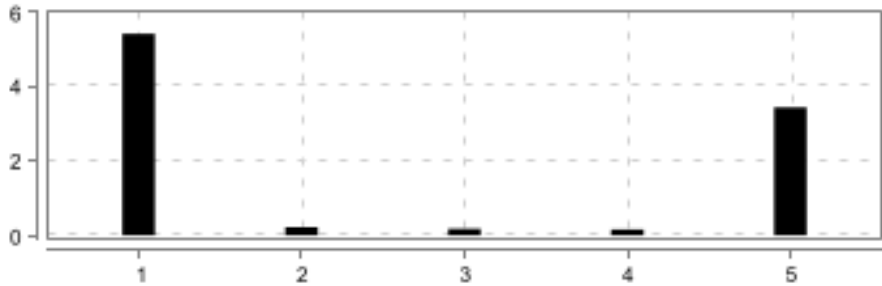



#	Feature Name	Scenario Name	T	P	F	S	Duration
1	<u>To Manage Patient Record Details By Using OpenMrs Application</u>	<u>Login Functionality</u>	5	5	0	0	9.460 s
2	<u>To Manage Patient Record Details By Using OpenMrs Application</u>	<u>Register Functionality</u>	9	9	0	0	12.684 s
3	<u>To Manage Patient Record Details By Using OpenMrs Application</u>	<u>Medical Record Functionality</u>	22	22	0	0	1 m 24.738 s

To Manage Patient Record Details By Using OpenMrs Application

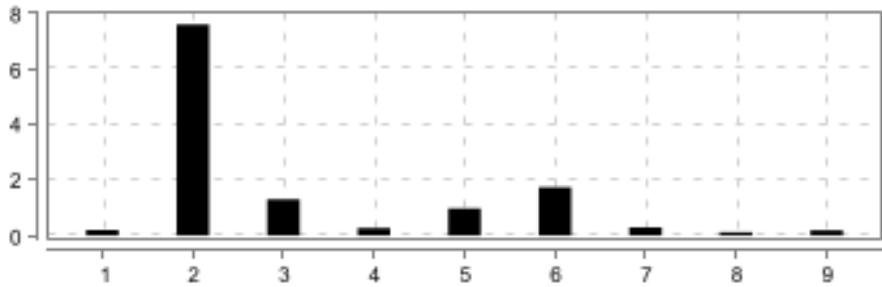

PASSED	DURATION - 1 m 46.959 s	Scenarios Total - 3 Pass - 3 Fail - 0 Skip - 0		Steps Total - 36 Pass - 36 Fail - 0 Skip - 0	
/ 10:24:34.041 am // 10:26:21.000 am /					

Login Functionality

PASSED	DURATION - 9.460 s		Steps Total - 5 Pass - 5 Fail - 0 Skip - 0	
/ 10:24:34.066 am // 10:24:43.526 am /				
To Manage Patient Record Details By Using OpenMrs Application				

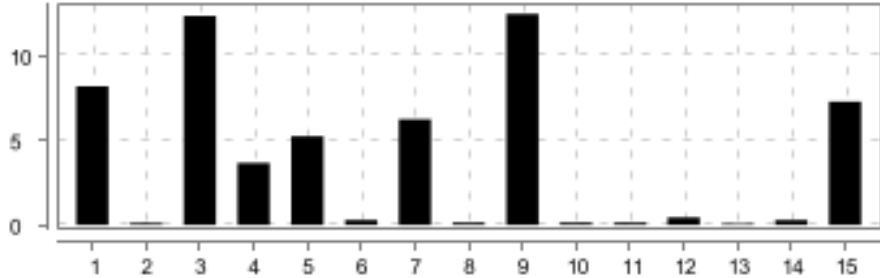

#	Step / Hook Details	Status	Duration
1	Given user Must Launch The Url	PASSED	5.418 s
2	When user Must Enter The Valid Username In User Name Field	PASSED	0.221 s
3	And user Must Enter The Valid Password In Password Field	PASSED	0.177 s
4	Then user Able to Select The Location	PASSED	0.158 s
5	Then user Must Clik The Login Button and its Navigate to Home Page	PASSED	3.442 s

Register Functionality

PASSED	DURATION - 12.684 s		Steps Total - 9 Pass - 9 Fail - 0 Skip - 0	
/ 10:24:43.554 am // 10:24:56.238 am /				
To Manage Patient Record Details By Using OpenMrs Application				

#	Step / Hook Details	Status	Duration
1	Given verify dash Board Pages Redirected	PASSED	0.195 s
2	When must Click a Regiser a Patient Menu	PASSED	7.585 s
3	And user Must Enter The Patient Given Name Family Name and then Click The Next Button	PASSED	1.305 s
4	And user Must Select The Patient Gender then Click The Next Button	PASSED	0.273 s
5	And user Must Enter The Patient Date Of Birth then Click The Next Button	PASSED	0.978 s
6	And user Must Enter The Patient Address then Click The Next Button	PASSED	1.731 s
7	And user Must Enter The Patient Phone number then Click The Next Button	PASSED	0.290 s
8	And user Must Click The Next Button	PASSED	0.115 s
9	Then user Must Click The Confirm Button	PASSED	0.193 s

Medical Record Functionality

PASSED	DURATION - 1 m 24.738 s		Steps Total - 22 Pass - 22 Fail - 0 Skip - 0	
/ 10:24:56.262 am // 10:26:21.000 am /				
To Manage Patient Record Details By Using OpenMrs Application				

#	Step / Hook Details	Status	Duration
1	Given user Must Click The Start Visit Option one	PASSED	8.201 s
2	When user Must Click The Confirm Button one	PASSED	0.118 s
3	And user Must Click The Attachment Option	PASSED	12.354 s
4	And user Must Click The Upload File Button	PASSED	3.668 s
5	And user Must Redirect to Patient details Screen one	PASSED	5.252 s
6	And user Must Click On End Visit Option	PASSED	0.301 s
7	And user Must Click The Start Visit Option two	PASSED	6.258 s
8	Then user Must Click The Confirm Button two	PASSED	0.143 s
9	And user Must Click The Capture Vitalas Option	PASSED	12.486 s
10	And user Must Enter The Height in Height Field	PASSED	0.144 s
11	And user Must Click The next Button three	PASSED	0.134 s
12	And user Must Enter The Weight in Weight Field	PASSED	0.437 s
13	And user Must Click The next Button Four	PASSED	0.084 s

#	Step / Hook Details	Status	Duration
14	And user Must Click The Save Form Option And Then Click Save Button	PASSED	0.294 s
15	And user Must Click The End Visit Option and Then click The Yes Button	PASSED	7.288 s
16	Then user Must Redirect to Patient details Screen two	PASSED	8.946 s
17	And user Must Click The Merge Visit Option and Select The Merge List	PASSED	3.296 s
18	And user Must Click The Merge Selected Visit and Click The Return Page	PASSED	8.715 s
19	Then user Must Click The Add Past Visit then Click The Cancel Button	PASSED	0.165 s
20	And user Must Click The Delete Patient Option	PASSED	0.158 s
21	Then user Must Give The Reason And Then Click Confirm Button	PASSED	1.980 s
22	And user Must Pass the Patient Id In Find Patient Record Search box	PASSED	4.281 s