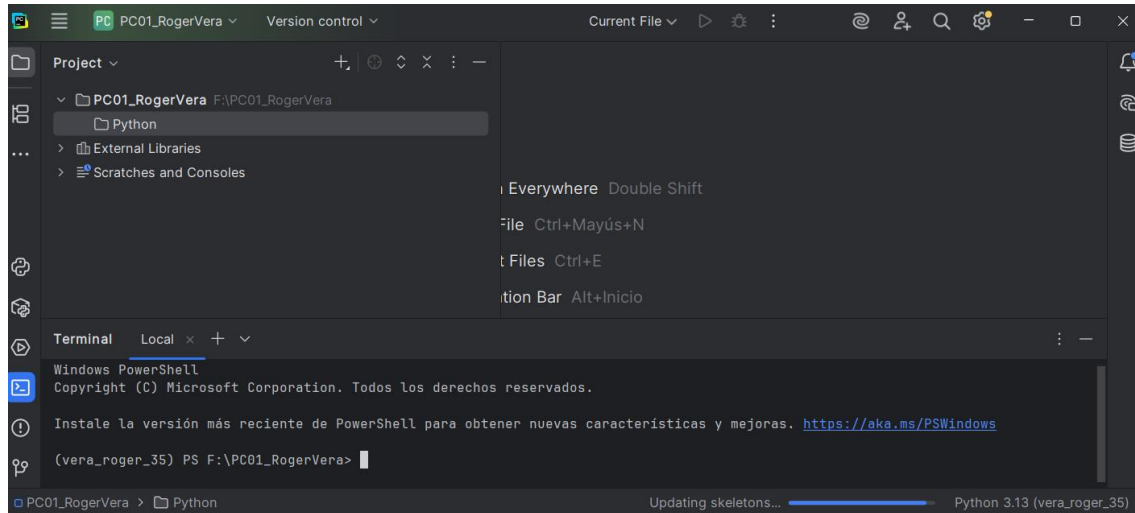


Python Módulo I - Parte práctica

PREGUNTA 2

ENTORNO VIRTUAL: vera_roger_35

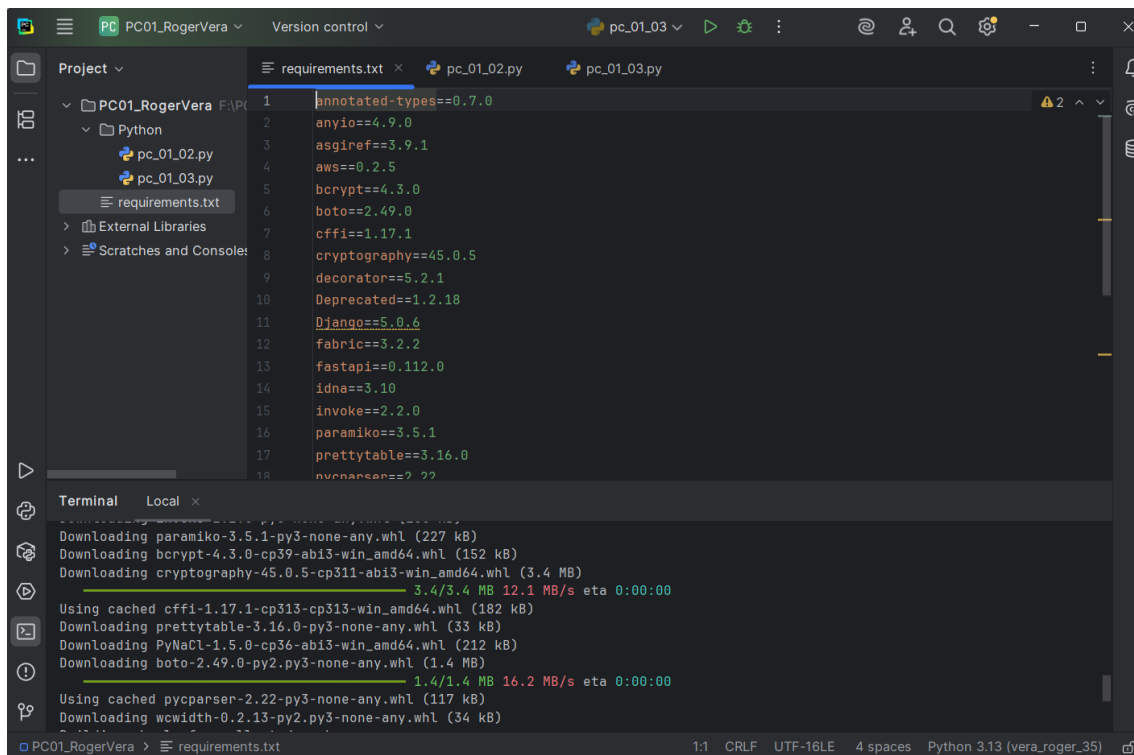


INSTALANDO PAQUETES:

```
(vera_roger_35) PS F:\PC01_RogerVera> pip install Django==5.0.6
Collecting Django==5.0.6
  Downloading Django-5.0.6-py3-none-any.whl.metadata (4.1 kB)
Collecting asgiref<4,>=3.7.0 (from Django==5.0.6)
  Using cached asgiref-3.9.1-py3-none-any.whl.metadata (9.3 kB)
Collecting sqlparse>=0.3.1 (from Django==5.0.6)
  Using cached sqlparse-0.5.3-py3-none-any.whl.metadata (3.9 kB)
Collecting tzdata (from Django==5.0.6)
  Using cached tzdata-2025.2-py2.py3-none-any.whl.metadata (1.4 kB)
Downloading Django-5.0.6-py3-none-any.whl (8.2 MB)
  8.2/8.2 MB 19.7 MB/s eta 0:00:00
```

```
(vera_roger_35) PS F:\PC01_RogerVera> pip install fastapi==0.112.0
Collecting fastapi==0.112.0
  Downloading fastapi-0.112.0-py3-none-any.whl.metadata (27 kB)
Collecting starlette<0.38.0,>=0.37.2 (from fastapi==0.112.0)
  Downloading starlette-0.37.2-py3-none-any.whl.metadata (5.9 kB)
Collecting pydantic!=1.8,!1.8.1,!2.0.0,!2.0.1,!2.1.0,<3.0.0,>=1.7.4 (from fastapi==0.112.0)
  Using cached pydantic-2.11.7-py3-none-any.whl.metadata (67 kB)
Collecting typing-extensions>=4.8.0 (from fastapi==0.112.0)
  Using cached typing_extensions-4.14.1-py3-none-any.whl.metadata (3.0 kB)
Collecting annotated-types>=0.6.0 (from pydantic!=1.8,!1.8.1,!2.0.0,!2.0.1,!2.1.0,<3.0.0,>=1.7.4)
  Using cached annotated_types-0.7.0-py3-none-any.whl.metadata (15 kB)
```

```
Terminal Local x + v
(vera_roger_35) PS F:\PC01_RogerVera> pip install aws
Collecting aws
  Downloading aws-0.2.5.tar.gz (5.6 kB)
  Installing build dependencies ... done
  Getting requirements to build wheel ... done
  Preparing metadata (pyproject.toml) ... done
Collecting boto (from aws)
  Downloading boto-2.49.0-py2.py3-none-any.whl.metadata (7.3 kB)
Collecting fabric>=1.6 (from aws)
  Downloading fabric-3.2.2-py3-none-any.whl.metadata (3.5 kB)
Collecting prettytable>=0.7 (from aws)
  Downloading prettytable-3.16.0-py3-none-any.whl.metadata (33 kB)
Collecting invoke>=2.0 (from fabric>=1.6->aws)
  Downloading invoke-2.2.0-py3-none-any.whl.metadata (3.3 kB)
Collecting paramiko>=2.4 (from fabric>=1.6->aws)
  Downloading paramiko-3.5.1-py3-none-any.whl.metadata (4.6 kB)
```



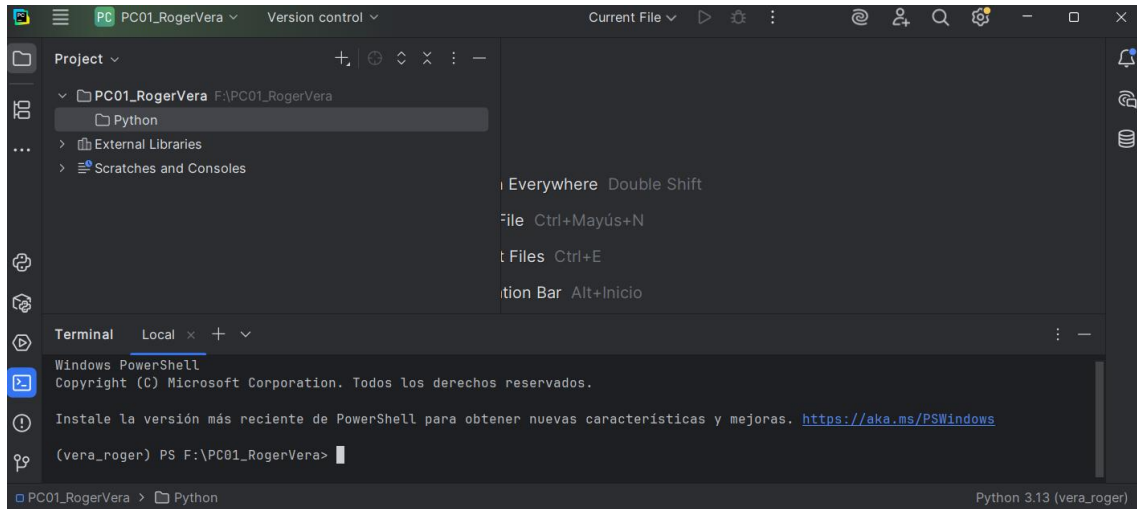
The screenshot shows a code editor with a project named 'PC01_RogerVera'. The file explorer on the left shows the project structure, including a 'Python' folder with files 'pc_01_02.py', 'pc_01_03.py', and 'requirements.txt'. The 'requirements.txt' file is open in the editor, showing a list of dependencies. The terminal window at the bottom shows the output of the 'pip install aws' command, including the download of 'aws-0.2.5.tar.gz' and its dependencies: 'boto', 'fabric', 'prettytable', 'invoke', and 'paramiko'.

```
requirements.txt
1 annotated-types==0.7.0
2 anyio==4.9.0
3 asgiref==3.9.1
4 aws==0.2.5
5 bcrypt==4.3.0
6 boto==2.49.0
7 cffi==1.17.1
8 cryptography==45.0.5
9 decorator==5.2.1
10 Deprecated==1.2.18
11 Django==5.0.6
12 fabric==3.2.2
13 fastapi==0.112.0
14 idna==3.10
15 invoke==2.2.0
16 paramiko==3.5.1
17 prettytable==3.16.0
18 pyparser==2.22

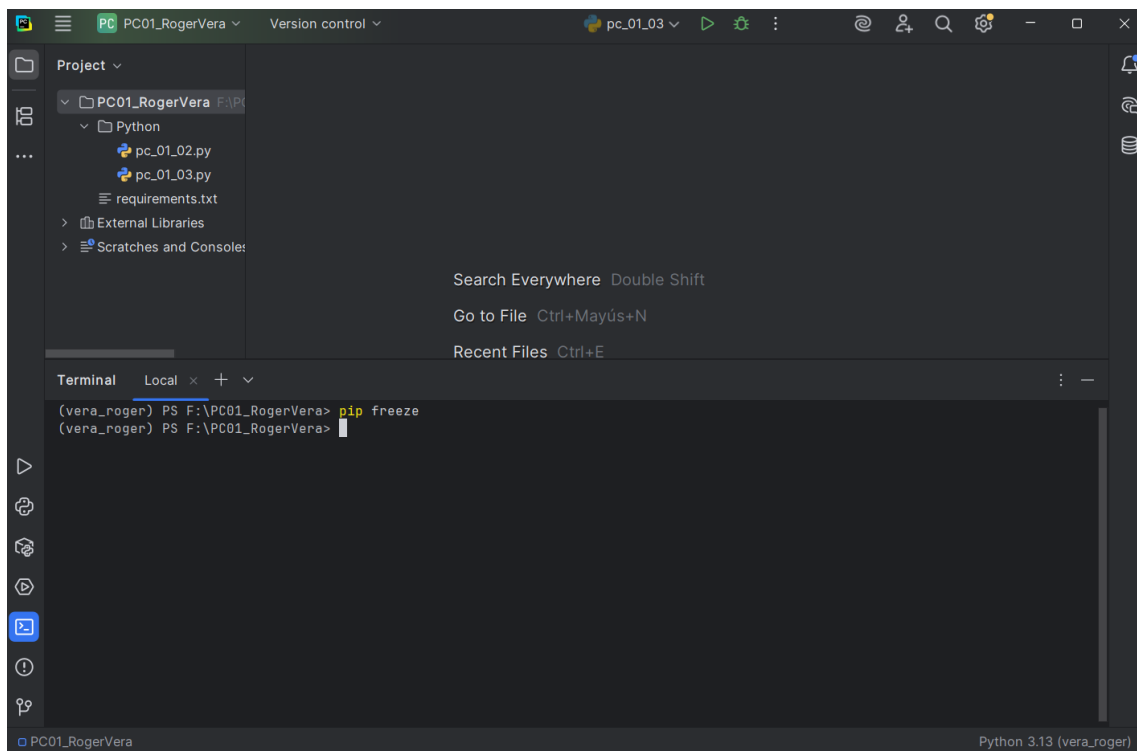
Terminal Local x
Downloading paramiko-3.5.1-py3-none-any.whl (227 kB)
Downloading bcrypt-4.3.0-cp39-abi3-win_amd64.whl (152 kB)
Downloading cryptography-45.0.5-cp311-abi3-win_amd64.whl (3.4 MB)
3.4/3.4 MB 12.1 MB/s eta 0:00:00
Using cached cffi-1.17.1-cp313-cp313-win_amd64.whl (182 kB)
Downloading prettytable-3.16.0-py3-none-any.whl (33 kB)
Downloading PyNaCl-1.5.0-cp36-abi3-win_amd64.whl (212 kB)
Downloading boto-2.49.0-py2.py3-none-any.whl (1.4 MB)
1.4/1.4 MB 16.2 MB/s eta 0:00:00
Using cached pyparser-2.22-py3-none-any.whl (117 kB)
Downloading wcwidth-0.2.13-py2.py3-none-any.whl (34 kB)
```

PREGUNTA 3

ENTORNO VIRTUAL EN BLANCO

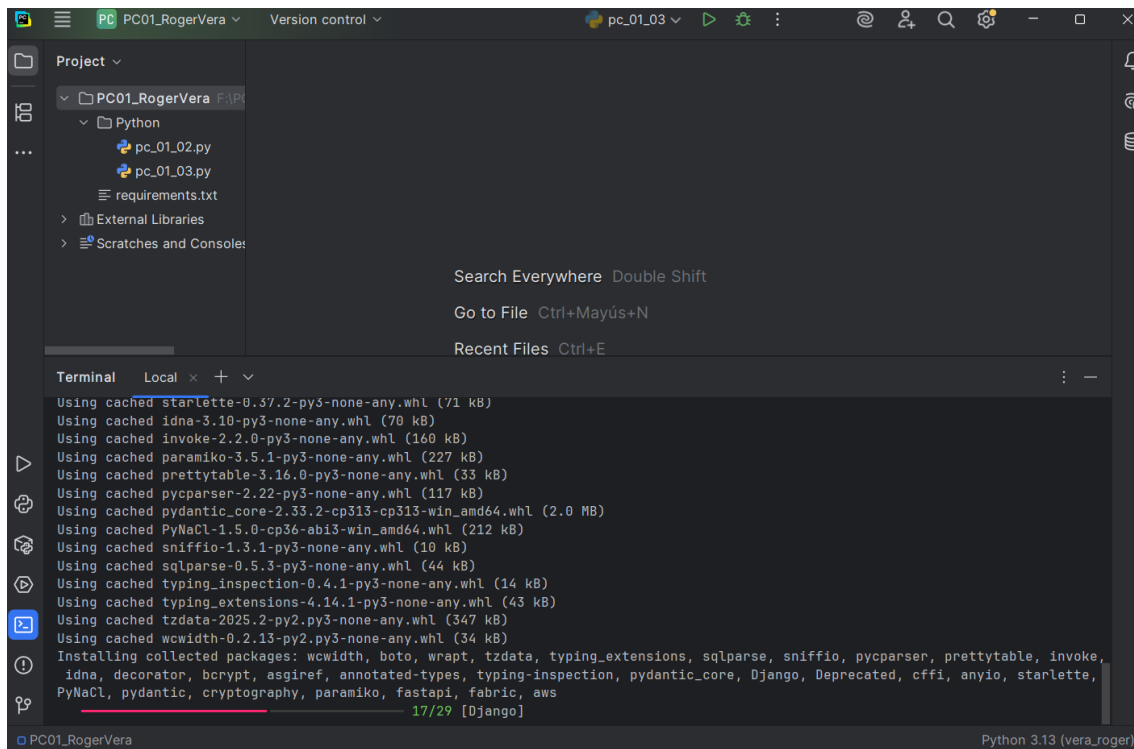


SIN PAQUETES



SE INICIA LA INSTALACION DE PAQUETES

`pip install -r requirements.txt`



PAQUETES INSTALADOS

