
























Sublime Text 3 Cheatsheet (Mac)

Version 1.5, updated January 15, 2015

General

-  +  +  Command Palette
-  +  Goto Anything
-  +  Goto Symbol
-  +  +  Goto Definition
-  +  +  Goto Symbol in Project
-  +  Go back after Symbol jump
-  +  +  Go forward after going back



Layouts

-  +  Focus Layout 1 (2, 3, ...)
-  +  +  Move file to Layout 1 (2, 3, ...)

Ryan notes

ST3 Groovy doesn't recognize enums.

Goto Symbol/Definition won't work for enums.

Use  +  and open FooEnum.groovy.