



# RETAIL GLOBAL CUSTOMER

Year

All

Category

All

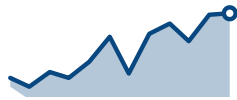
Region

All



Sales

**\$12.64M**



Sales per Year **3.16M**

Profit

**\$1.47M**



Profit per Year **366.86K**

Shipping Cost

**\$1.36M**



Shipping Cost per Year **339.52K**

**246.49**

Avg Sales

**3.48**

Avg Orders

**14.29%**

Avg Discount

**4**

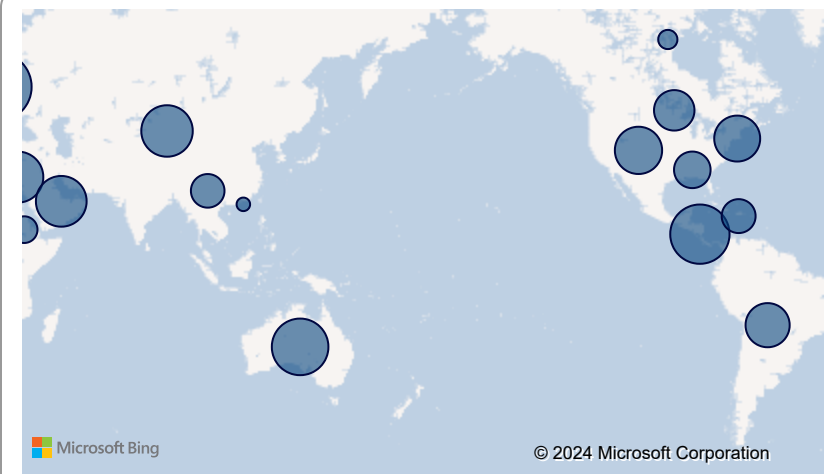
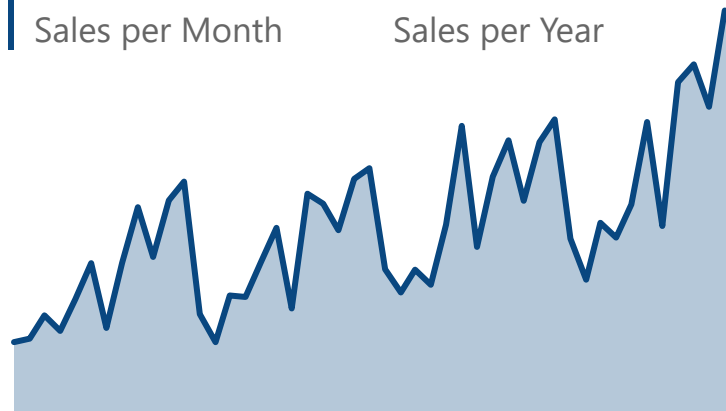
Avg Delivery



- 35,176 Technology
- 34,892 Furniture
- 108,244 Office Supplies

**1,053,541.83**  
Sales per Month

**3,160,625.48**  
Sales per Year



Microsoft Bing

© 2024 Microsoft Corporation

Sub-Category

Sales

+ Phones	\$1,706,824
+ Copiers	\$1,509,436
+ Chairs	\$1,501,682
<b>Total</b>	<b>\$12,642,502</b>

State

Sales

Orders

Profit

California	\$457,688	7,667	\$76,381
England	\$485,171	5,656	\$99,908
New York	\$310,876	4,224	\$74,039
<b>Total</b>	<b>\$12,642,502</b>	<b>178,312</b>	<b>\$1,467,457</b>