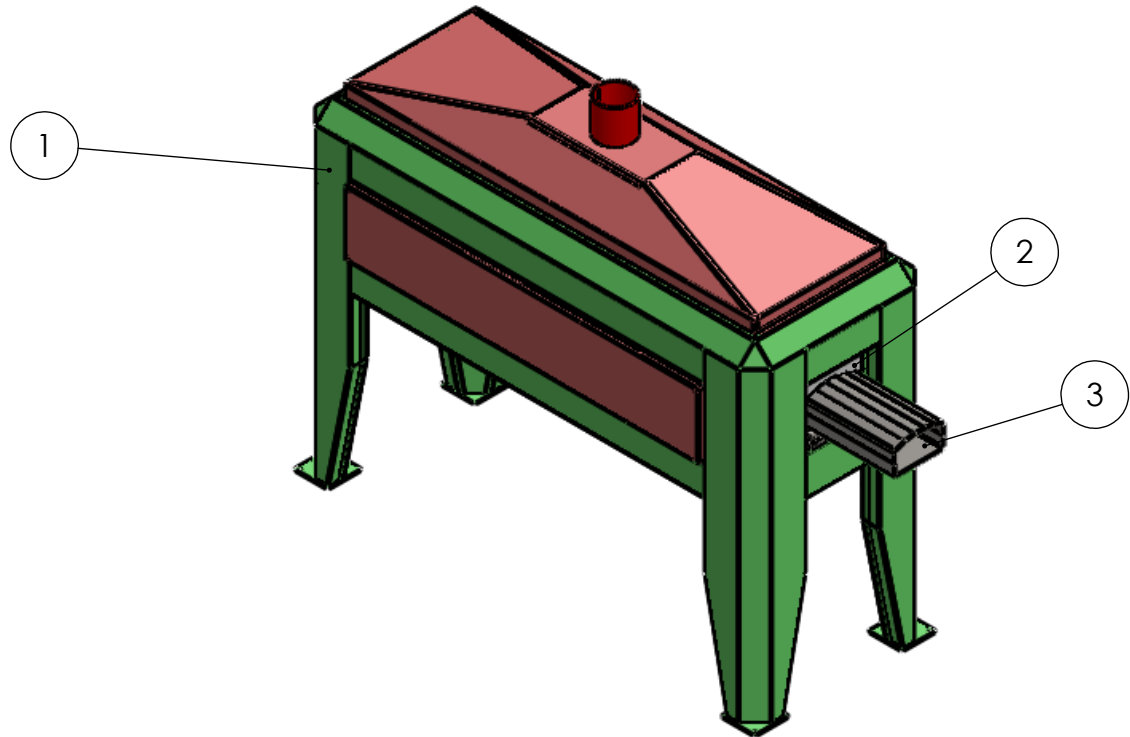
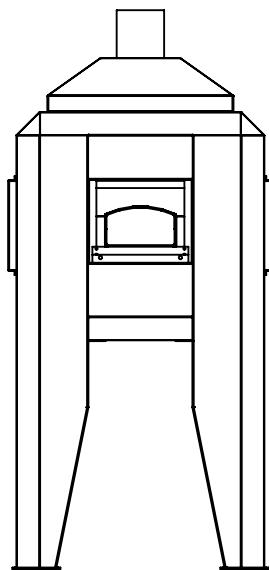
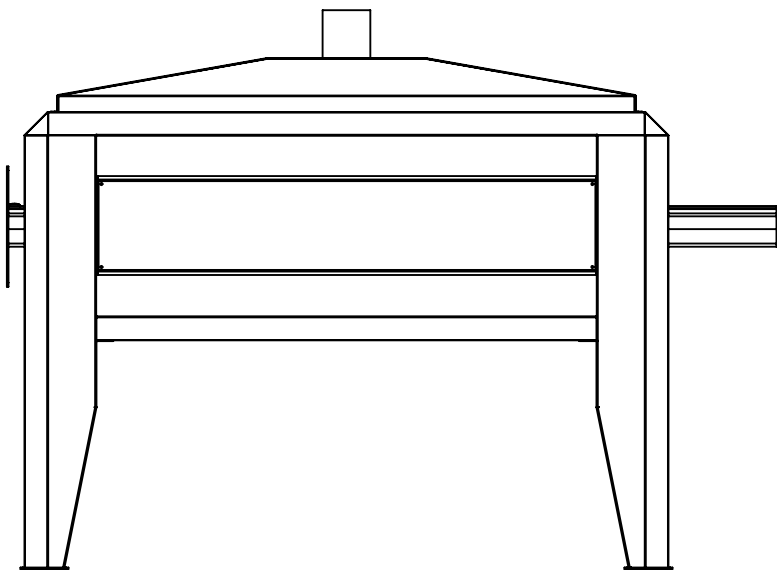
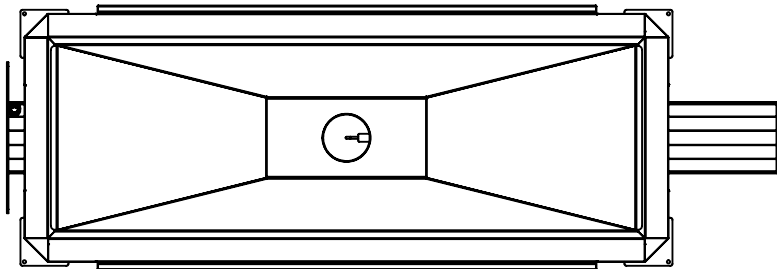


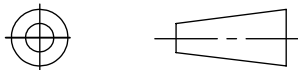
ITEM NO.	PART NUMBER	DESCRIPTION	QTY.
1	BO8 S106	Firebox enclosure	1
2	BO8 FB10	Inuslated Fire box	1
3	BO8 M101	Muffel Assembly	1



UNLESS OTHERWISE SPECIFIED:  
DIMENSIONS ARE IN MILLIMETERS / INCHES  
TOLERANCES:  
DECIMAL DIMENSIONS:  
X ± 1.0 / .XX ± .01  
X ± 0.5 / .XXX ± .005  
ANGULAR ± 1°  
SURFACE ROUGHNESS 63  
OR BETTER  
INTERPRET DIM AND TOL PER  
ANSI Y14.5M - 1994

THIS DRAWING AND THE INFORMATION CONTAINED IN THE SPECIFICATIONS ARE THE EXCLUSIVE AND PROPRIETARY PROPERTY OF ORISKANY MANUFACTURING TECHNOLOGIES. THIS INFORMATION AND MATERIALS SHALL NOT BE DISCLOSED, DIVULGED, REPRODUCED, OR COPIED, OR USED IN ANY MANNER WITHOUT THE EXPRESS WRITTEN AUTHORIZATION OF ORISKANY MANUFACTURING TECHNOLOGIES. ALL COPIES, REPRODUCTIONS OR OTHER DUPLICATIONS OF ANY PORTION OF THIS INFORMATION OR MATERIAL SHALL INCLUDE THIS LEGEND

THIRD ANGLE PROJECTION



DRAWN BY:

DATE:

CHECKED BY:

DATE:

ENG:

DATE:

QC:

DATE:

TITLE:

SIZE:

B

SCALE:

1:24

ORISKANY MANUFACTURING TECHNOLOGIES  
2 Wurz Ave. Yorkville, New York 13495

DWG NO.:

BO8t H202

REV:

DO NOT SCALE DRAWING

SHEET: 1 OF 1

MATERIAL:

WEIGHT:

Project Number: