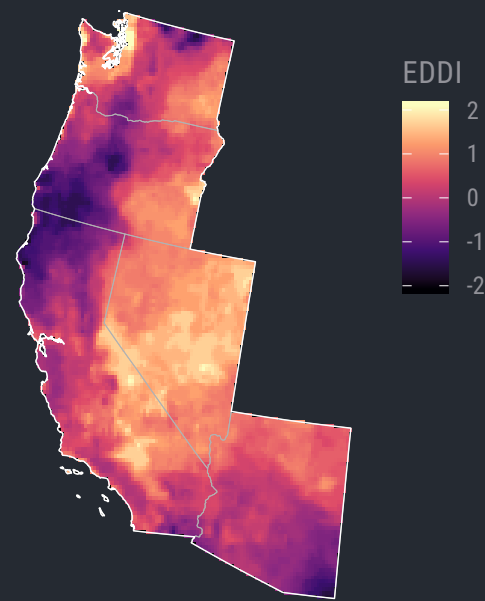


2014-Nov-15: EDDI (monthly)

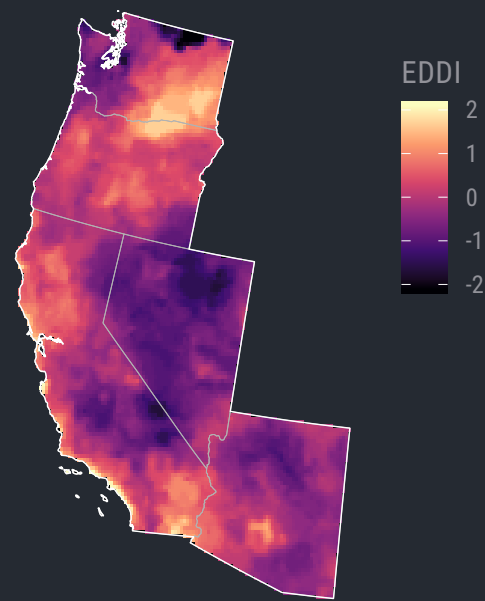
EDDI: Evaporative Demand Drought Index of how anomalous the atmospheric evaporative demand is (the thirst of the atmosphere)



Data: <<https://www.earthdatascience.org/eddi>>
Code: <https://github.com/ryanpeek/2019_mapping/>

2015-Nov-15: EDDI (monthly)

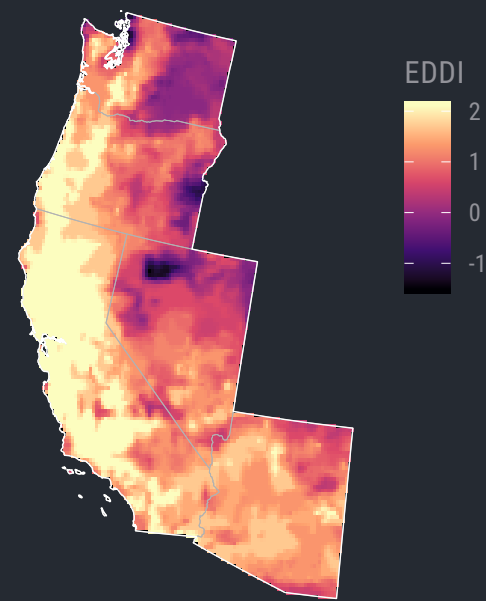
EDDI: Evaporative Demand Drought Index of how anomalous the atmospheric evaporative demand is (the thirst of the atmosphere)



Data: <<https://www.earthdatascience.org/eddi>>
Code: <https://github.com/ryanpeek/2019_mapping/>

2019-Nov-15: EDDI (monthly)

EDDI: Evaporative Demand Drought Index of how anomalous the atmospheric evaporative demand is (the thirst of the atmosphere)



Data: <<https://www.earthdatascience.org/eddi>>
Code: <https://github.com/ryanpeek/2019_mapping/>