

city

All

room_class

All

May 22

Jun 22

Jul 22

W 19

W 20

W 21

W 22

W 23

W 24

W 25

W 26

W 27

W 28

W 29

W 30

W 31

W 32

Revenue

1.71bn

↓ -0.82

RevPar

7.35K

↓ -0.82

DSRN

2.56K

↓ -0.82

Occupancy%

57.87%

↓ -0.82

ADR

12.70K

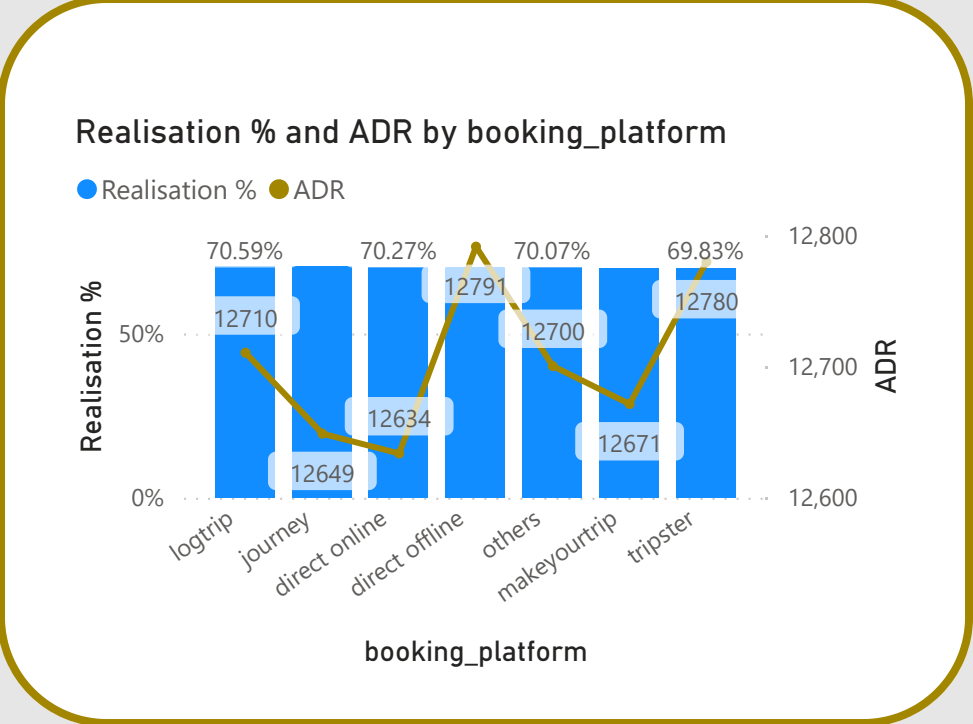
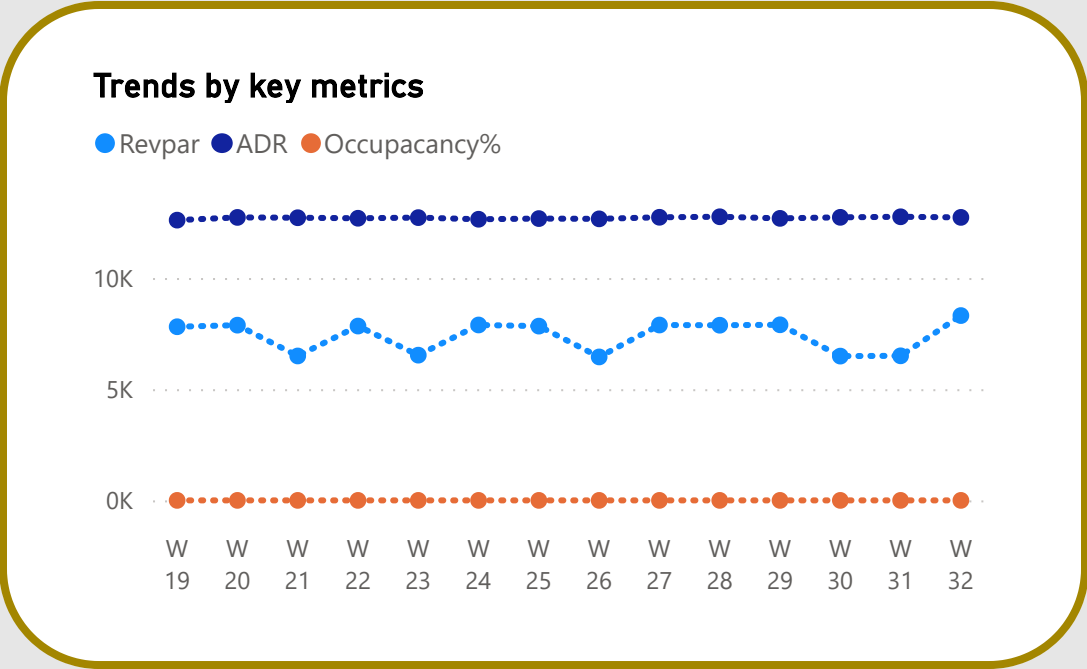
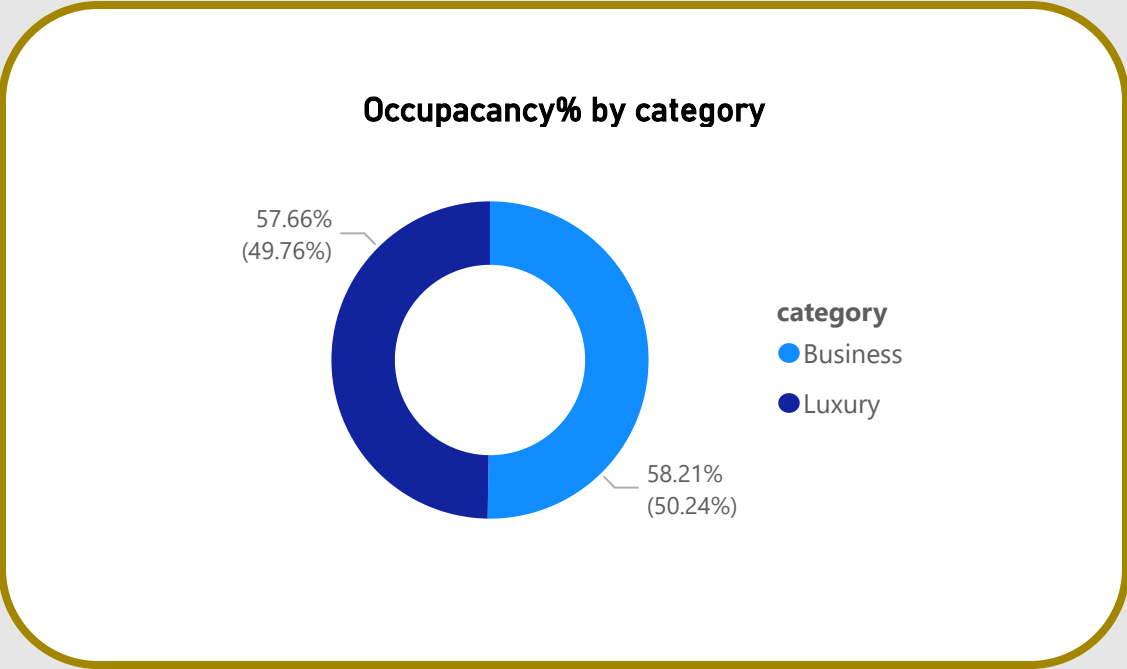
↓ -0.82

Realisation

70.15%

↓ -0.82

daytype	Revpar	Occupancy%	ADR	Realisation
weekday	7,101.15	55.99%	12,683.18	69
Total	7,347.15	57.87%	12,696.12	70



Property by key metrics														
property_id	property_name	city	revenue	Revpar	Occupancy%	ADR	DBRN	DURN	DSRN	revenue_realized	Realisation %	Cancellation %	Average Rating	
16560	Atliq City	Delhi	55M	6,285	53.70%	11,705	52	36.68	96	55M	71.13%	24.12%	3.01	
18560	Atliq City	Hyderabad	61M	6,084	66.19%	9,191	73	51.78	110	61M	70.99%	24.03%	4.26	
19559	Atliq Exotica	Bangalore	60M	6,868	53.83%	12,757	52	36.63	96	60M	70.84%	24.48%	3.05	
17559	Atliq Exotica	Mumbai	94M	10,116	66.10%	15,304	67	47.79	102	94M	70.81%	24.01%	4.32	
17563	Atliq Palace	Mumbai	102M	10,609	66.23%	16,019	70	49.21	105	102M	70.66%	24.38%	4.29	
18559	Atliq Exotica	Hyderabad	48M	4,063	44.63%	9,103	58	40.78	129	48M	70.61%	24.35%	2.33	
17564	Atliq Seasons	Mumbai	66M	7,410	44.62%	16,606	44	30.89	98	66M	70.59%	24.79%	2.29	
19562	Atliq Bay	Bangalore	82M	9,335	65.81%	14,185	64	45.00	97	82M	70.46%	24.33%	4.28	
18561	Atliq Blu	Hyderabad	56M	5,693	65.60%	8,678	71	50.00	108	56M	70.46%	24.17%	4.25	
16559	Atliq Exotica	Mumbai	118M	10,640	65.92%	16,142	81	56.75	122	118M	70.37%	24.61%	4.32	
18562	Atliq Bay	Hyderabad	69M	6,221	65.87%	9,444	81	56.55	122	69M	70.18%	24.70%	4.30	
19558	Atliq Grands	Bangalore	54M	5,536	44.40%	12,467	48	33.64	108	54M	70.03%	24.55%	2.36	
16558	Atliq Grands	Delhi	36M	7,538	65.91%	11,437	35	24.26	53	36M	70.03%	25.06%	4.25	
16563	Atliq Palace	Delhi	89M	8,281	66.40%	12,472	79	54.97	118	89M	69.99%	25.26%	4.27	
17561	Atliq Blu	Mumbai	74M	9,452	66.28%	14,262	57	39.86	86	74M	69.98%	24.52%	4.30	
17558	Atliq Grands	Mumbai	75M	7,964	53.67%	14,839	55	38.69	103	75M	69.92%	25.66%	3.05	
16561	Atliq Blu	Delhi	58M	8,626	65.78%	13,113	49	33.92	74	58M	69.87%	25.51%	4.28	
18558	Atliq Grands	Hyderabad	46M	5,524	53.45%	10,334	49	34.33	92	46M	69.81%	24.98%	3.07	
19561	Atliq Blu	Bangalore	73M	6,778	53.29%	12,720	63	43.99	118	73M	69.79%	24.65%	3.08	
18563	Atliq Palace	Hyderabad	45M	5,025	52.98%	9,484	52	36.18	98	45M	69.63%	25.95%	3.07	
Total			1709M	7,347	57.87%	12,696	1,479	1,037.48	2,556	1709M	70.15%	24.83%	3.62	

Revpar-Revenue per available room | ADR-Average pay for room | DSRN -Daily sellable room night