



Bank Loan Dashboard

Loan Status
All

Purpose
All

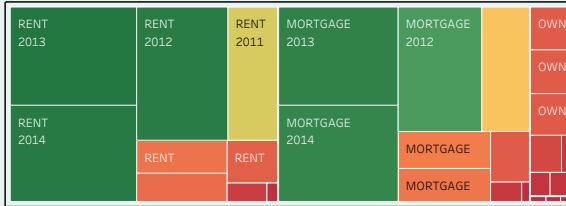
Year of Issue D
All



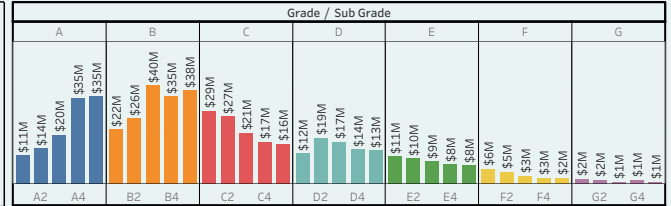
Total Loan Amount
\$482.70M
Total Fund
\$434.81M
Total Investment
\$459.41M

State
Top 5

Year wise Home ownership Vs last payment date stats



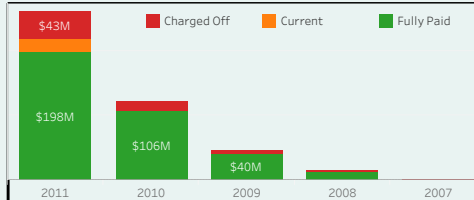
Grade & Sub-grade wise revol balance



State & last credit pull wise loan status

Year of Last	Loan Status	Addr State				
		CA	FL	NJ	NY	TX
2007	Fully Paid	9	1		2	1
2008	Fully Paid	1	3	1	3	5
2009	Charged Off	12	8	1	4	5
	Fully Paid	25	6	3	15	13
2010	Charged Off	42	22	8	15	12
	Fully Paid	88	46	32	66	50
2011	Charged Off	71	43	21	34	24
	Fully Paid	328	99	77	145	142

Year wise Loan Amount



Verified Vs Non-verified status payment

