

# Cloud Motors

المشاركون:

السعيد محمد حسن

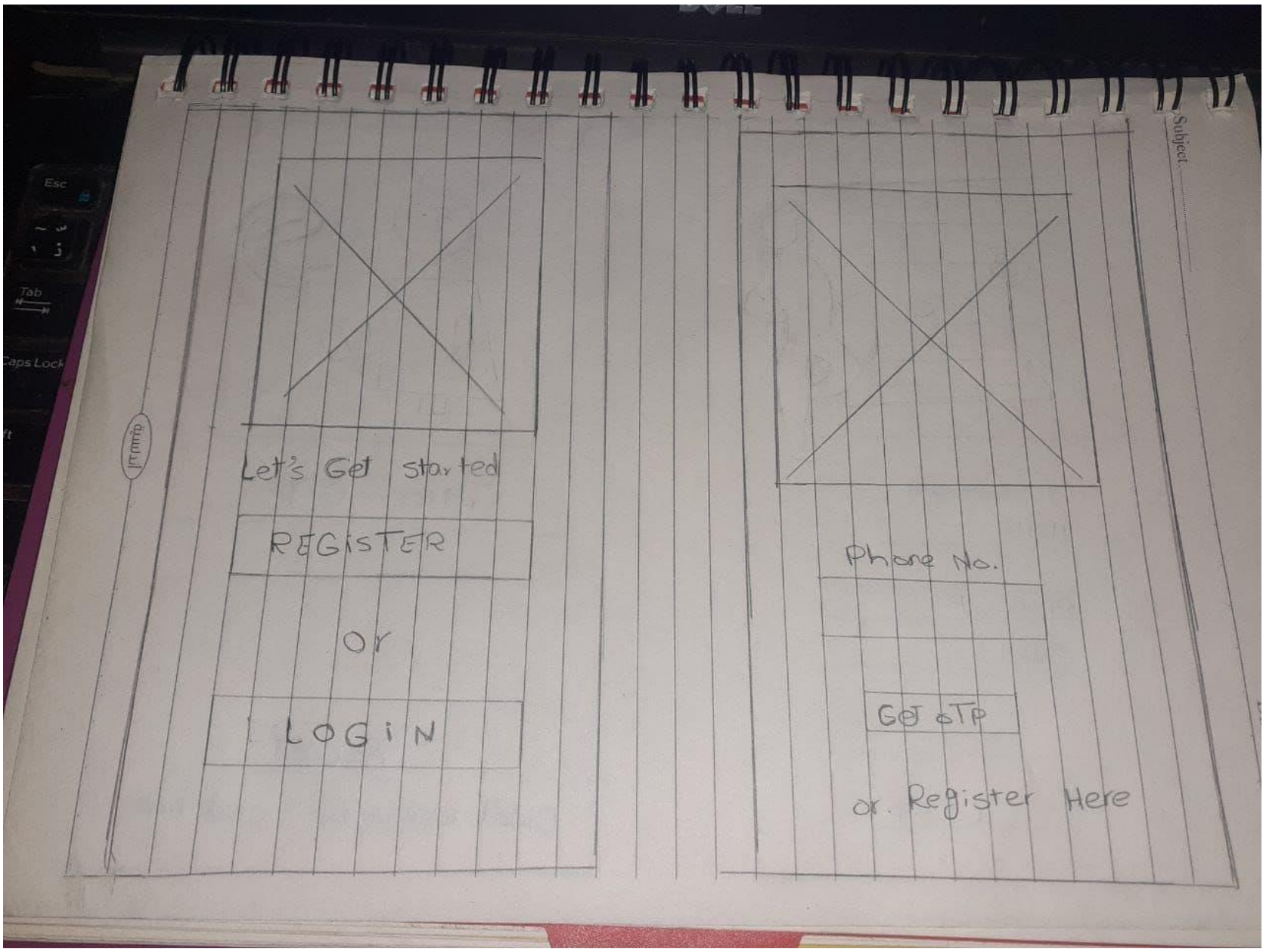
طارق ساهر عبد العظم

سمير محمد حامد

- UI

Welcome screen

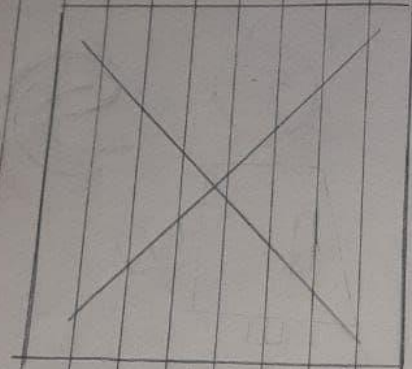
Login screen



Esc  
~"  
';  
Tab  
Caps Lock

Print

Subject: \_\_\_\_\_

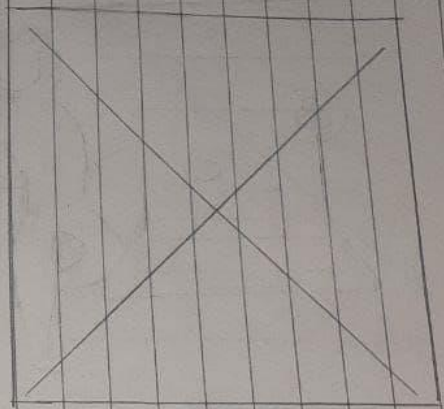


Let's Get started

REGISTER

OR

LOGIN



Phone No.

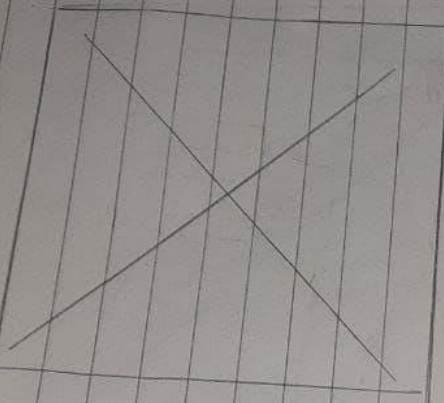
GET OTP

or. Register Here

Register screen

OTP verification screen

Date .....



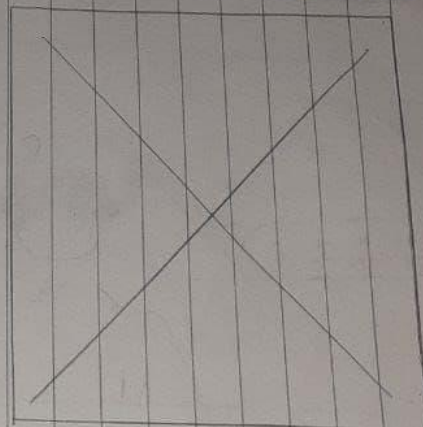
Register

Name

Phone No.

E Mail

Get oTP



Enter OTP

Proceed

Didn't recieve oTP ? click here

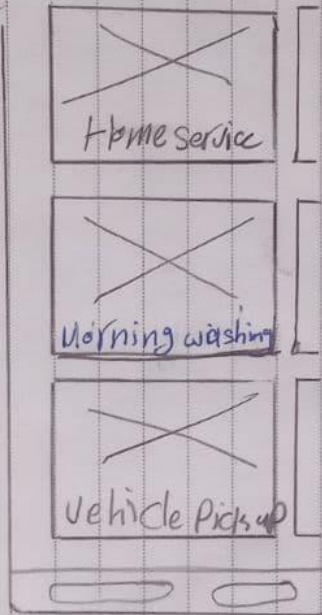
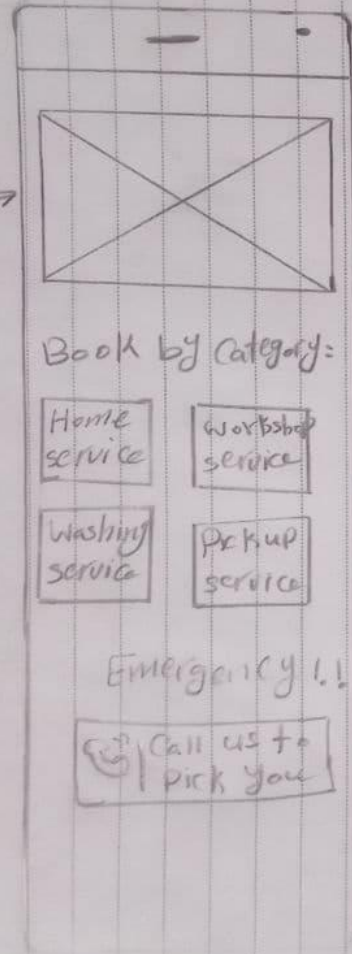
Home screen

Pick by category screen

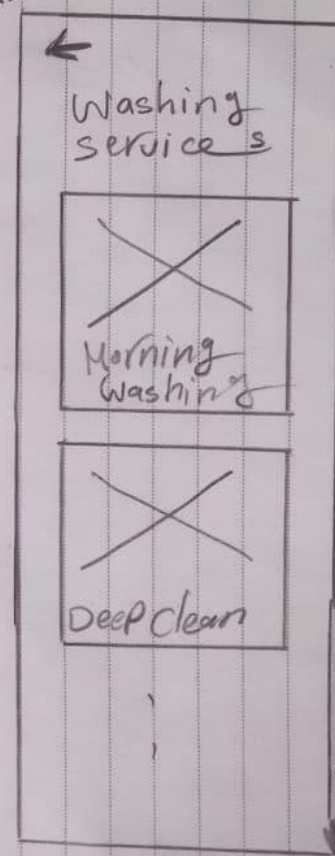
التاريخ

# Home Page

swiper →



→ list view



Contact us screen


My bookings screen

Profile screen



التاريخ

← Pick up services



Contact us

Call us mail us

Visit our Workshop :

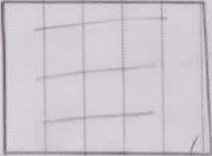
Find us online

X X X  
fb insta website

← My bookings

Proceeded | Previous → Page view

Name: ---  
Address: ---  
Car Model: ---  
service: ---  
date



Profile

← Profile



name: ---

Phone: ---

Email: ---

Logout

Rate us >

Share app >

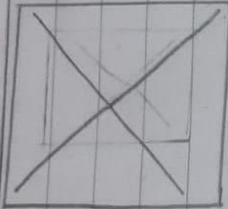
Report a problem >

الوقت



## Service details screens

Morning Wash  
(Monthly Package)

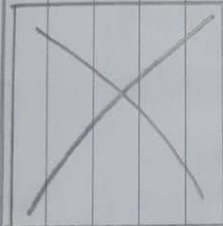


Service includes

- Body Wash
- Tyre Polish

Book Now

Deep Clean



Service includes

Full Vehicle  
cleaning  
(inside & Outside)

Book Now

Pickup Service



Pickup at specific  
date from your  
location

Book Now

Emergency  
Pickup



Vehicle broke  
down?

Call us directly  
and we will  
send our staff  
members to  
tow your  
vehicle

Call Now

Subject :

Date :

- **Description :**

Cloud motors is a Car Service application which include a variety of car services you can book of them

Such as

Car Puck up

Car Cleaning

Car Fixing

Checkup packages

Monthly packages etc...

- **Requirements**

- 1.Function**

- welcome screen

- register

- login
- OTP verification
- Home screen
- pick by category
- service details screen
- booking screen
- contact us
- my bookings
- user profile

## **2.Non function**

**1.Welcome screen** : includes two buttons to choose whether you want to register a new account or login to a previous account

**2.Register** : includes a form to collect user data(name-email-phone)and button to verify the phone number then navigate to OTP screen

**3.Login** : includes a form to collect user phone and a button to verify it then navigate to the OTP screen to complete authentication

**4.OTP screen** : a form field to collect the sent OTP code and button to verify it then navigate to the application (home screen)

**5.Home screen** : includes all services that user should book

**6.Pick by category** : there are 4 buttons in the home screen refers to 4 types of services when user click one of them it takes him to this screen in which user select one of the categorized services

**7. service details screen** : after user select a service and go to the screen of this service there will be (swiper shows the images of this screen-details of the screen-a button to book the service takes him to the booking screen with arguments include the service name and it's two prices depending on the car model type which the user should select in the next step)

**8.Booking screen** : in this screen there will be a form which the user should fill

This form include (address – car name – car model type – date of service ) and a button to call the payment server to do the transaction with amount of money depends on the service price and the selected car model type

-after the transaction is done successfully the application sent the request to the dashboard

**9.Contact us** : a screen in which the user can find all social media links , address of workshop and email for communication

**10.My bookings screen** : a screen includes all the previous bookings which the user made

11.User profile : a screen includes all user information In addition to 3 buttons for (rating the app on the store-sharing the app-and reporting a problem )