

# Global Overview

# Week Trends

# Recovery & Death Rates

WHO Region

Africa

Americas

Eastern Mediterranean

Europe

South-East Asia

Western Pacific

Total Confirmed

16M

Total Recovered

9M

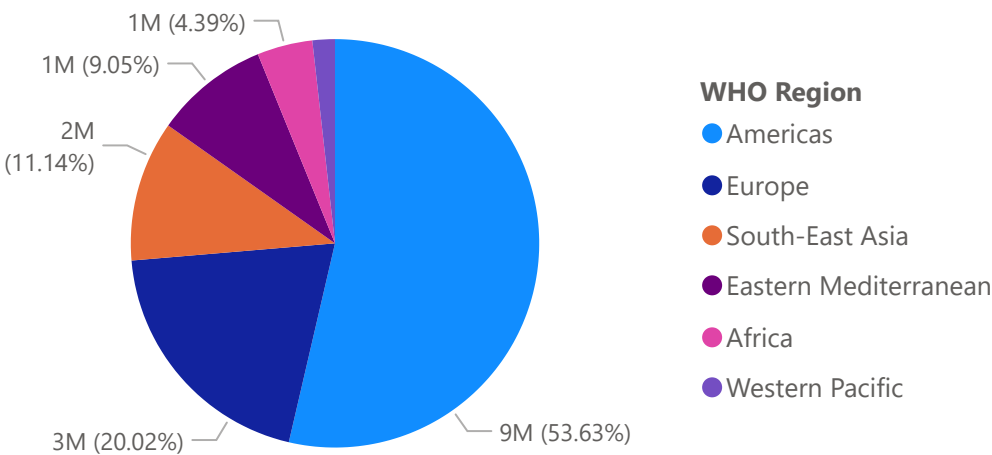
Total Active

6M

Total Deaths

654K

Confirmed by WHO Region



Country/Region	Sum of Confirmed	Sum of Deaths	Sum of Recovered	Sum of Active
US	4290259	148011	1325804	2816444
Brazil	2442375	87618	1846641	508116
India	1480073	33408	951166	495499
Russia	816680	13334	602249	201097
South Africa	452529	7067	274925	170537
Mexico	395489	44022	303810	47657
Peru	389717	18418	272547	98752
Chile	347923	9187	319954	18782
United Kingdom	301708	45844	1437	254427
Iran	293606	15912	255144	22550
Total	16480485	654036	9468087	6358362

# Global Overview

# Week Trends

# Recovery & Death Rates

Total New Cases

229K

Total New Deaths

654K

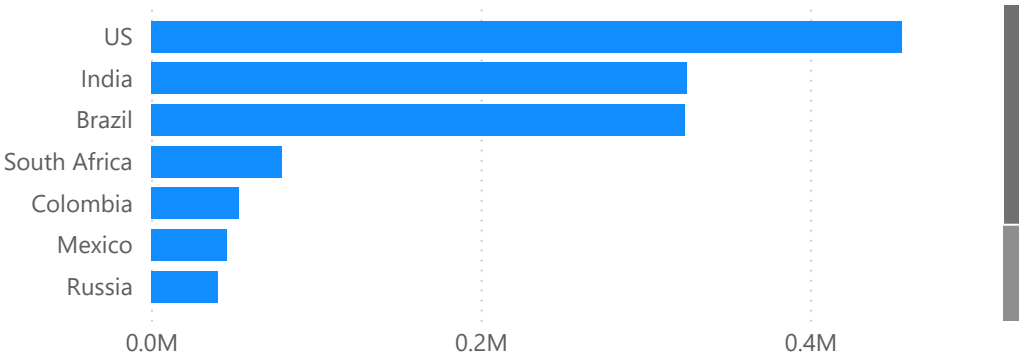
1 Week Change

2M

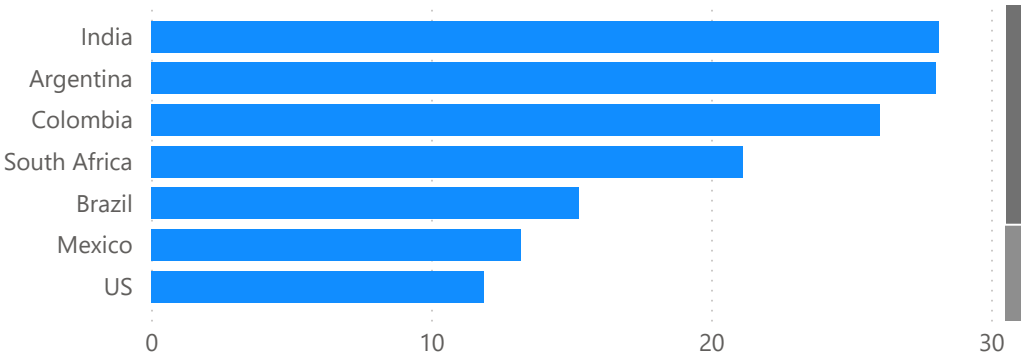
Avg 1 Week % Increase

13.61

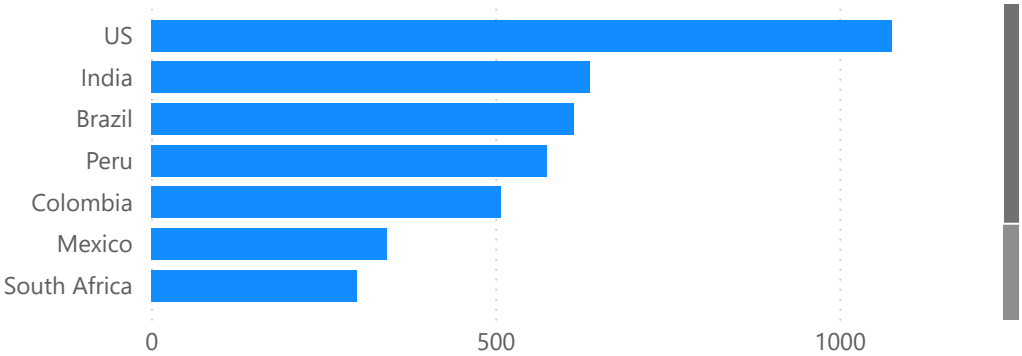
Top 10 countries by 1 week change



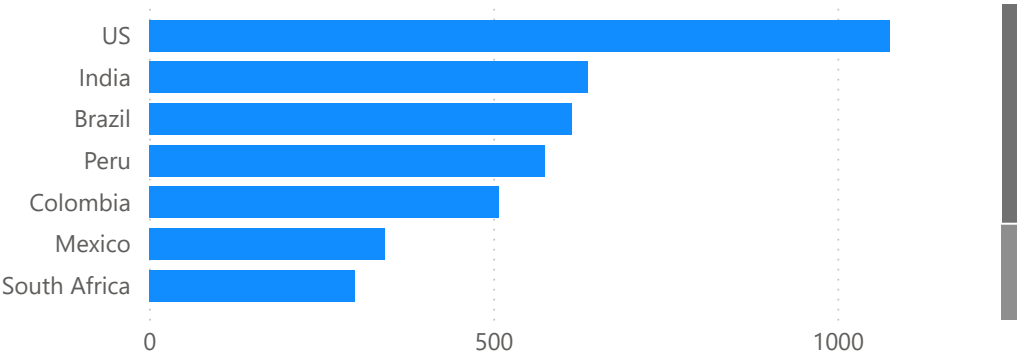
Top 10 countries by 1 week change



Top 10 countries by new deaths



Top 10 countries by 1 week change



# Global Overview

# Week Trends

# Recovery & Death Rates

Death Percent

0.04

Recovery Percent

0.57

Country/Region	Recovery Rate	Death Rate	Death-to-Recovery Ratio
Afghanistan	69.49	3.50	5.04
Albania	56.25	2.95	5.25
Algeria	67.34	4.16	6.17
Andorra	88.53	5.73	6.48
Angola	25.47	4.32	16.94
Antigua and Barbuda	75.58	3.49	4.62
Argentina	43.35	1.83	4.21
Total	12,121.44	564.65	

