

Gain / Loss report

Sabari Girish Nageswaran | 1dc3cad5-dab0-54c9-9006-ecb8ee5127fd | sabarigirish20eceb@gmail.com

About report

This report includes all taxable activity on Coinbase with realized gains or losses. For US customers, Sells and Converts are taxable events that realize gains. This report does not include taxable events like Staking or Coinbase Earn that result in income. Note that this report is provided for informational purposes only, and you are responsible for confirming the accuracy and completeness of the information set forth in the report. For final tax obligations, please consult your tax advisor.

Report legend

Short-term

The tax you pay on capital gains or losses depends on how long you hold the asset. If you hold an asset for 1 year or less, you pay the short term capital gains tax rate.

Long-term

The tax you pay on capital gains or losses depends on how long you hold the asset. If you hold an asset for 1 year and 1 day, or longer, you pay the long term capital gains tax rate.

Proceeds

The amount of money you received when you sold your cryptocurrency. If you received USD in exchange for your cryptocurrency then the cash you received is your proceeds. If you exchanged one cryptocurrency for another it will be the dollar value of the crypto you received.



Summary


Cost Basis Method: **HIFO**

Data source	Long-term	Short-term	Total gains/losses
Coinbase	None	-\$24.36	-\$24.36
Total	None	-\$24.36	-\$24.36

Data source: Coinbase


These are taxable transactions incurring realized gains or losses where Coinbase all relevant data points.

Date Sold	Event	Amount	Proceeds	Cost Basis	Long Term	Short Term	Total Gains/Losses
08/16/2022	 Sold BTC	0.00041849	\$8.92	\$10.00	None	-\$1.08	-\$1.08
Date Acquired (Tax Lots)							
	08/16/2022	0.00041849 BTC	\$8.92	\$10.00	None	-\$1.08	
Date Sold	Event	Amount	Proceeds	Cost Basis	Long Term	Short Term	Total Gains/Losses
08/16/2022	 Sold ETC	2.33922734	\$89.13	\$101.00	None	-\$11.87	-\$11.87
Date Acquired (Tax Lots)							
	08/15/2022	2.33922734 ETC	\$89.13	\$101.00	None	-\$11.87	

Date Sold	Event	Amount	Proceeds	Cost Basis	Long Term	Short Term	Total Gains/Losses
08/17/2022	 Sold GRT	30.01876172	\$3.00	\$4.00	None	-\$1.00	-\$1.00


Date Acquired (Tax Lots)

08/17/2022	7.5046904315196998 GRT	\$0.75	\$1.00	None	-\$0.25
08/17/2022	7.5046904254409006 GRT	\$0.75	\$1.00	None	-\$0.25
08/17/2022	7.5046904315196998 GRT	\$0.75	\$1.00	None	-\$0.25
08/17/2022	7.5046904315196998 GRT	\$0.75	\$1.00	None	-\$0.25

Date Sold	Event	Amount	Proceeds	Cost Basis	Long Term	Short Term	Total Gains/Losses
08/17/2022	 Sold ALEPH	11.47666439	\$2.00	\$3.00	None	-\$1.00	-\$1.00


Date Acquired (Tax Lots)

08/17/2022	3.8255547054322877 ALEPH	\$0.67	\$1.00	None	-\$0.33
08/17/2022	3.8248231019315357 ALEPH	\$0.67	\$1.00	None	-\$0.33
08/17/2022	3.8262865826361766 ALEPH	\$0.67	\$1.00	None	-\$0.33

Date Sold	Event	Amount	Proceeds	Cost Basis	Long Term	Short Term	Total Gains/Losses
08/17/2022	 Sold GAL	0.88499933	\$2.01	\$3.00	None	-\$0.99	-\$0.99


Date Acquired (Tax Lots)

08/17/2022	0.2949417480309899 GAL	\$0.67	\$1.00	None	-\$0.33
08/17/2022	0.2949417490045716 GAL	\$0.67	\$1.00	None	-\$0.33
08/17/2022	0.2951158329644385 GAL	\$0.67	\$1.00	None	-\$0.33

Date Sold	Event	Amount	Proceeds	Cost Basis	Long Term	Short Term	Total Gains/Losses
08/17/2022	 Sold AMP	486.61800486	\$2.99	\$4.00	None	-\$1.01	-\$1.01


Date Acquired (Tax Lots)

08/17/2022	121.6545012165450122 AMP	\$0.75	\$1.00	None	-\$0.25
08/17/2022	121.6545012165450122 AMP	\$0.75	\$1.00	None	-\$0.25
08/17/2022	121.6545012165450122 AMP	\$0.75	\$1.00	None	-\$0.25
08/17/2022	121.6545012103649634 AMP	\$0.75	\$1.00	None	-\$0.25

Date Sold	Event	Amount	Proceeds	Cost Basis	Long Term	Short Term	Total Gains/Losses
08/25/2022	 Sold SAND	2.85180141	\$1.99	\$3.00	None	-\$1.01	-\$1.01


Date Acquired (Tax Lots)

08/25/2022	0.9506607084109508 SAND	\$0.66	\$1.00	None	-\$0.34
08/25/2022	0.9504799923961601 SAND	\$0.66	\$1.00	None	-\$0.34
08/25/2022	0.9506607091928891 SAND	\$0.66	\$1.00	None	-\$0.34

Date Sold	Event	Amount	Proceeds	Cost Basis	Long Term	Short Term	Total Gains/Losses
09/17/2022	 Converted from NEAR0.6529073557053774		\$2.82	\$3.00	None	-\$0.18	-\$0.18


Date Acquired (Tax Lots)

09/08/2022	0.2175331738090059 NEAR	\$0.94	\$1.00	None	-\$0.06
09/08/2022	0.2176278563656148 NEAR	\$0.94	\$1.00	None	-\$0.06
09/08/2022	0.2177463255307567 NEAR	\$0.94	\$1.00	None	-\$0.06

Date Sold	Event	Amount	Proceeds	Cost Basis	Long Term	Short Term	Total Gains/Losses
09/17/2022	 Converted from XCN	44.093871	\$2.81	\$3.00	None	-\$0.19	-\$0.19


Date Acquired (Tax Lots)

09/08/2022	14.698317042698611 XCN	\$0.94	\$1.00	None	-\$0.06
09/08/2022	14.6972369194591417 XCN	\$0.94	\$1.00	None	-\$0.06
09/08/2022	14.6983170378422473 XCN	\$0.94	\$1.00	None	-\$0.06

Date Sold	Event	Amount	Proceeds	Cost Basis	Long Term	Short Term	Total Gains/Losses
10/08/2022	 Sold ETC	0.47481781	\$11.33	\$15.63	None	-\$4.30	-\$4.30

Date Acquired (Tax Lots)

09/17/2022	0.07992737 ETC	\$1.91	\$2.81	None	-\$0.91
09/19/2022	0.31478842 ETC	\$7.51	\$10.00	None	-\$2.49
09/17/2022	0.08010202 ETC	\$1.91	\$2.82	None	-\$0.91

Date Sold	Event	Amount	Proceeds	Cost Basis	Long Term	Short Term	Total Gains/Losses
10/30/2022	 Converted from 00	3.31074035	\$1.27	\$3.00	None	-\$1.73	-\$1.73

Date Acquired (Tax Lots)

10/13/2022	1.1101859561476547 00	\$0.43	\$1.01	None	-\$0.58
10/13/2022	1.1015035523489563 00	\$0.42	\$1.00	None	-\$0.58
10/13/2022	1.099050841503389 00	\$0.42	\$0.99	None	-\$0.57

