







	order_year numeric 🔒	order_month numeric 🔒	monthly_revenue numeric 🔒	order_volume bigint 🔒	monthly_profit numeric 🔒
1	2024	1	7200.00	3	1500.00
2	2024	2	7000.00	2	1700.00
3	2024	3	5600.00	2	1700.00
4	2024	4	7300.00	2	1900.00
5	2024	5	7600.00	2	2100.00
6	2024	6	7800.00	2	2200.00



	order_year numeric	order_month numeric	total_sales numeric
1	2024	6	7800.00
2	2024	5	7600.00
3	2024	4	7300.00

	region character varying (50) 🔒	order_year numeric 🔒	order_month numeric 🔒	total_revenue numeric 🔒
1	North	2024	1	3000.00
2	South	2024	1	2400.00
3	West	2024	1	1800.00
4	East	2024	2	4000.00
5	South	2024	2	3000.00
6	West	2024	3	3400.00
7	South	2024	3	2200.00
8	North	2024	4	4500.00
9	West	2024	4	2800.00
10	East	2024	5	5000.00
11	North	2024	5	2600.00
12	South	2024	6	7800.00

	state character varying (50) 	total_profit numeric 
1	Tamil Nadu	2400.00
2	Odisha	1500.00
3	Maharashtra	1400.00
4	Delhi	1200.00
5	Punjab	1200.00





	payment_method character varying (30) 🔒	total_orders bigint 🔒	total_sales numeric 🔒	pct_of_total_sales numeric 🔒
1	UPI	5	14800.00	34.82
2	Net Banking	2	8000.00	18.82
3	Debit Card	2	7600.00	17.88
4	Credit Card	2	6300.00	14.82
5	Cash	2	5800.00	13.65

	product_id  integer	total_revenue  numeric	total_profit  numeric	total_orders  bigint
1	101	6600.00	1700.00	2
2	103	5600.00	1200.00	2
3	110	5000.00	1500.00	1
4	108	4500.00	1200.00	1
5	105	4000.00	900.00	1

	customer_id integer 	total_orders bigint 	total_spent numeric 	total_profit numeric 
1	1001	2	6600.00	1700.00
2	1003	2	5600.00	1200.00
3	1010	1	5000.00	1500.00
4	1008	1	4500.00	1200.00
5	1005	1	4000.00	900.00
6	1011	1	3600.00	1000.00
7	1007	1	3400.00	1000.00
8	1004	1	3000.00	800.00
9	1009	1	2800.00	700.00
10	1006	1	2200.00	700.00
11	1002	1	1800.00	400.00

	city character varying (50) 🔒	state character varying (50) 🔒	total_revenue numeric 🔒	total_profit numeric 🔒	order_count bigint 🔒
1	Chennai	Tamil Nadu	6600.00	1700.00	2
2	Delhi	Delhi	5600.00	1200.00	2
3	Bhubaneswar	Odisha	5000.00	1500.00	1
4	Amritsar	Punjab	4500.00	1200.00	1
5	Kolkata	West Bengal	4000.00	900.00	1
6	Kochi	Kerala	3600.00	1000.00	1
7	Pune	Maharashtra	3400.00	1000.00	1
8	Bengaluru	Karnataka	3000.00	800.00	1
9	Panaji	Goa	2800.00	700.00	1
10	Madurai	Tamil Nadu	2200.00	700.00	1
11	Mumbai	Maharashtra	1800.00	400.00	1

	order_year numeric 🔒	order_month numeric 🔒	avg_order_value numeric 🔒	avg_quantity numeric 🔒
1	2024	1	2400.00	2.00
2	2024	2	3500.00	1.50
3	2024	3	2800.00	1.50
4	2024	4	3650.00	2.50
5	2024	5	3800.00	3.50
6	2024	6	3900.00	3.50

	sales_month timestamp with time zone 	revenue numeric 	profit numeric 	order_volume bigint 
1	2024-01-01 00:00:00+05:30	7200.00	1500.00	3
2	2024-02-01 00:00:00+05:30	7000.00	1700.00	2
3	2024-03-01 00:00:00+05:30	5600.00	1700.00	2
4	2024-04-01 00:00:00+05:30	7300.00	1900.00	2
5	2024-05-01 00:00:00+05:30	7600.00	2100.00	2
6	2024-06-01 00:00:00+05:30	7800.00	2200.00	2