

# **LEARN/ PLAY FOR CHILDREN WITH DISABILITY**

## **A PROJECT REPORT**

*Submitted by*

**PRASANNA I**

**PREMKUMAR V**

**RADHA KRISHNAN PR**

**SABARI VIGNESH L**

*in partial fulfillment of requirements for the award of the course*

**AGB1211 – DESIGN THINKING**

*in*

**ARTIFICIAL INTELLIGENCE AND MACHINE LEARNING**

**K. RAMAKRISHNAN COLLEGE OF TECHNOLOGY**

(An Autonomous Institution, affiliated to Anna University Chennai and Approved by  
AICTE, New Delhi)

**SAMAYAPURAM – 621 112**


**DECEMBER 2024**

# **K. RAMAKRISHNAN COLLEGE OF TECHNOLOGY (AUTONOMOUS)**

**SAMAYAPURAM – 621 112**

## **BONAFIDE CERTIFICATE**

Certified that this project report on “ **LEARN/ PLAY FOR CHILDREN WITH DISABILITY**” is the bonafide work of **PRASANNA I(2303811714821030), PREMKUMAR V(2303811714821032), RADHA KRISHNAN PR(2303811714821034) , SABARIVIGNESH L(2303811714821039)**who carried out the project work during the academic year 2024 - 2025 under my supervision.



**Signature**


Dr. T. AVUDAIAPPAN M.E.,Ph.D.,

**HEAD OF THE DEPARTMENT,**

Department of Artificial Intelligence,

K. Ramakrishnan College of Technology,

Samayapuram, Trichy -621 112.



**Signature**

Ms.S.MURUGAVALLI., M.E.,(Ph.D).,


**SUPERVISOR,**

Department of Artificial Intelligence,


K. Ramakrishnan College of Technology,

Samayapuram, Trichy -621 112.

Submitted for the viva-voce examination held on 05.12.24



**INTERNAL EXAMINER**




**EXTERNAL EXAMINER**

## DECLARATION

I declare that the project report on “**LEARN/ PLAY FOR CHILDREN WITH DISABILITY**” is the result of original work done by us and best of our knowledge, similar work has not been submitted to “**ANNA UNIVERSITY CHENNAI**” for the requirement of Degree of **BACHELOR OF** . This project report is submitted on the partial fulfillment of the requirement of the award of the **AGB1211 – DESIGN THINKING**.

**Signature**



---

PRASANNA I




---

PREMKUMAR V



---

RADHA KRISHNAN P R



---

SABARI VIGNESH L

**Place:** Samayapuram

**Date:** 5/12/2024

## ACKNOWLEDGEMENT

It is with great pride that I express our gratitude and indebtedness to our institution, **“K. Ramakrishnan College of Technology (Autonomous)”**, for providing us with the opportunity to do this project.

I extend our sincere acknowledgment and appreciation to the esteemed and honorable Chairman, **Dr. K. RAMAKRISHNAN, B.E.**, for having provided the facilities during the course of our study in college.

I would like to express our sincere thanks to our beloved Executive Director, **Dr. S. KUPPUSAMY, MBA, Ph.D.**, for forwarding our project and offering an adequate duration to complete it.

I would like to thank **Dr. N. VASUDEVAN, M.TECH., Ph.D.**, and Principal, who gave the opportunity to frame the project to full satisfaction.

I thank **Dr. T. AVUDAIAPPAN, M.E., Ph.D.**, Head of the Department of **ARTIFICIAL INTELLIGENCE**, for providing his encouragement in pursuing this project.

I wish to convey our profound and heartfelt gratitude to our esteemed project guide **Ms. S. MURUGAVALLI, M.E., (Ph.D.)**, Department of **ARTIFICIAL INTELLIGENCE** for her incalculable suggestions, creativity, assistance and patience, which motivated us to carry out this project.

I render our sincere thanks to the Course Coordinator and other staff members for providing valuable information during the course.

I wish to express our special thanks to the officials and Lab Technicians of our departments who rendered their help during the period of the work progress.

## **VISION OF THE INSTITUTION**

To serve the society by offering top-notch technical education on par with global standards.

## **MISSION OF THE INSTITUTION**

- Be a center of excellence for technical education in emerging technologies by exceeding the needs of industry and society.
- Be an institute with world class research facilities.
- Be an institute nurturing talent and enhancing competency of students to transform them as all- round personalities respecting moral and ethical values.

## **VISION AND MISSION OF THE DEPARTMENT**

To become a renowned hub for AIML technologies to producing highly talented globally recognizable technocrats to meet industrial needs and societal expectation.

Mission 1: To impart advanced education in AI and Machine Learning, built upon a foundation in Computer Science and Engineering.

Mission 2: To foster experiential learning equips students with engineering skills to tackle real-world problems.

Mission 3: To promote collaborative innovation in AI, machine learning, and related research and development with industries.

Mission 4: To provide an enjoyable environment for pursuing excellence while upholding strong personal and professional values and ethics.

## **PROGRAM EDUCATIONAL OBJECTIVES (PEOS)**

**PEO 1:** Excel in technical abilities to build intelligent systems in the fields of AI & ML in order to find new opportunities.

**PEO 2:** Embrace new technology to solve real-world problems, whether alone or as a team, while prioritizing ethics and societal benefits.

**PEO 3:** Accept lifelong learning to expand future opportunities in research and product development.

## **PROGRAM OUTCOMES**

Engineering students will be able to:

1. **Engineering knowledge:** Apply the knowledge of mathematics, science, engineering fundamentals, and an engineering specialization to the solution of complex engineering problems.
2. **Problem analysis:** Identify, formulate, review research literature, and analyze complex engineering problems reaching substantiated conclusions using first principles of mathematics, natural sciences, and engineering sciences.
3. **Design/development of solutions:** Design solutions for complex engineering problems and design system components or processes that meet the specified needs with appropriate consideration for the public health and safety, and the cultural, societal, and environmental considerations.
4. **Conduct investigations of complex problems:** Use research-based knowledge and research methods including design of experiments, analysis and interpretation of data, and synthesis of the information to provide valid conclusions.
5. **Modern tool usage:** Create, select, and apply appropriate techniques, resources, and modern engineering and IT tools including prediction and modeling to complex engineering activities with an understanding of the limitations.
6. **The engineer and society:** Apply reasoning informed by the contextual knowledge to assess societal, health, safety, legal and cultural issues and the consequent responsibilities relevant to the professional engineering practice.
7. **Environment and sustainability:** Understand the impact of the professional engineering solutions in societal and environmental contexts, and demonstrate the knowledge of, and need for sustainable development.
8. **Ethics:** Apply ethical principles and commit to professional ethics and responsibilities and norms of the engineering practice.

9. **Individual and team work:** Function effectively as an individual, and as a member or leader in diverse teams, and in multidisciplinary settings.
10. **Communication:** Communicate effectively on complex engineering activities with the engineering community and with society at large, such as, being able to comprehend and write effective reports and design documentation, make effective presentations, and give and receive clear instructions.
11. **Project management and finance:** Demonstrate knowledge and understanding of the engineering and management principles and apply these to one's own work, as a member and leader in a team, to manage projects and in multidisciplinary environments.
12. **Life-long learning:** Recognize the need for, and have the preparation and ability to engage in independent and life-long learning in the broadest context of technological change.

### **PROGRAM SPECIFIC OUTCOMES (PSOs)**

**PSO 1:** Expertise in tailoring ML algorithms and models to excel in designated applications and fields.

**PSO 2:** Ability to conduct research, contributing to machine learning advancements and innovations that tackle emerging societal challenge

## **ABSTRACT**

Children with disabilities often face challenges in accessing inclusive learning and play opportunities that foster their cognitive, physical, and social development. The "Learn/Play for Children with Disabilities" project aims to address these challenges by designing an integrated platform that blends educational and recreational activities tailored to their unique needs. This project focuses on creating an adaptive and inclusive environment that combines physical, digital, and sensory-based tools to support children with diverse abilities, such as those with physical impairments, sensory sensitivities, or developmental delays. The platform leverages assistive technologies like touch-sensitive devices, speech recognition, and interactive games that promote learning through play, enhancing engagement and participation. Key objectives include improving motor skills, cognitive abilities, and social interactions while ensuring accessibility, safety, and inclusivity. Collaboration with educators, therapists, and caregivers ensures that the design aligns with evidence-based practices and individual learning goals. By fostering an enjoyable and supportive atmosphere, the project empowers children with disabilities to explore their potential, build confidence, and participate more actively in their communities.



## TABLE OF CONTENTS

<b>CHAPTER No.</b>	<b>TITLE</b>	<b>PAGE No.</b>
	<b>ABSTRACT</b>	<b>viii</b>
<b>1</b>	<b>INTRODUCTION</b>	<b>1</b>
	1.1 INTRODUCTION	1
	1.2 PROBLEM STATEMENT	1
	1.3 OBJECTIVE	2
<b>2</b>	<b>PROJECT METHODOLOGY</b>	<b>3</b>
	2.1 BLOCK DIAGRAM	3
<b>3</b>	<b>KEY PHASES OF DESIGN THINKING</b>	<b>4</b>
	3.1 EMPATHIZE	4
	3.2 DEFINE	5
	3.3 IDEATE	5
	3.4 PROTOTYPE	6
	3.5 TEST	6
<b>4</b>	<b>MODULE DESCRIPTION</b>	<b>7</b>
	4.1 INTERACTIVE LEARNING	7
	4.2 SENSORY PLAY AND EXPLORATION	7
	4.3 MOTOR SKILLS AND MOVEMENT	8
	4.4 SOCIAL INTERACTION	8
<b>5</b>	<b>CONCLUSION</b>	<b>9</b>
	<b>REFERENCES</b>	<b>10</b>
	<b>APPENDIX A – SCREENSHOTS</b>	<b>11</b>

# CHAPTER 1

## INTRODUCTION

### 1.1 INTRODUCTION

The "Learn/Play for Children with Disabilities" project is an initiative designed to create an inclusive and adaptive platform that combines learning and play for children with diverse disabilities. Recognizing the barriers these children face in traditional settings, the project focuses on providing equitable opportunities to foster their cognitive, physical, and social development. The project integrates assistive technologies, such as interactive games, sensory tools, and adaptive devices, tailored to accommodate a wide range of abilities. It emphasizes accessibility, safety, and engagement, ensuring every child can participate meaningfully. By involving caregivers, educators, and therapists, the project aligns with evidence-based practices to address the unique needs of each child. Ultimately, this initiative aims to empower children with disabilities by enhancing their developmental skills, boosting confidence, and fostering social inclusion through enjoyable and accessible learning and play experiences.

### 1.2 PROBLEM STATEMENT

Many children with disabilities face barriers in accessing educational and play resources that are inclusive and engaging. Traditional learning tools often overlook the diverse needs of children with physical, cognitive, and sensory impairments. As a result, these children miss out on opportunities for development and social interaction. Caregivers and educators also struggle to find suitable, accessible resources. There is a pressing need for a **digital solution** that promotes **inclusive learning** and **interactive play** for children with disabilities. An app designed with adaptive features can bridge these gaps by offering customizable, accessible content. This app will foster educational growth, social skills, and emotional well-being for children of varying abilities.

### **1.3 OBJECTIVE**

The objective of this project is to design and develop an interactive mobile app that provides accessible learning tools and engaging play experiences for children with disabilities. The app will cater to a wide range of disabilities, including cognitive, sensory, and motor impairments, through customizable features and adaptive content. By offering educational games, therapeutic activities, and social interaction opportunities, the app aims to enhance children's development, support emotional well-being, and promote inclusion. The goal is to create a solution that empowers children to learn, play, and engage with the world around them, while also providing caregivers and educators with tools for personalized support

## CHAPTER 2

### PROJECT METHODOLOGY

#### 2.1 BLOCK DIAGRAM



Fig no 2.1 child disability

## CHAPTER 3

### KEY PHASES OF DESIGN THINKING

Design Thinking's key phases—Empathize, Define, Ideate, Prototype, and Test—encourage a user-centered approach to problem-solving, helping you create a solution that is innovative, practical, and tailored to the needs of children with disabilities. By following this iterative process, you can ensure that your app meets the diverse needs of children while being engaging, accessible, and effective.

#### 3.1. Empathize

The first phase involves understanding the users—children with disabilities in this case—by immersing yourself in their world. This is about gaining empathy and understanding their needs, challenges, and experiences.

- **User Research:** Conduct interviews with children (if possible), parents, caregivers, and educators to gather insights.
- **Observation:** Observe children with disabilities interacting with existing tools and play environments to understand their specific challenges and preferences.
- **Personas:** Create user personas that represent different types of children with disabilities to guide design decisions.

#### 3.2. Define

In this phase, you synthesize the findings from the Empathize phase to clearly define the

problem you want to solve.

- **Problem Statement:** Refine the problem statement to clearly articulate the challenges faced by children with disabilities in learning and play.
- **Needs and Pain Points:** Identify the core needs and pain points that need to be addressed. For example, children with limited motor skills may need touch-friendly interfaces, or those with sensory sensitivities may require adjustable sound and visual settings.
- **Goals:** Define the goals and outcomes you want to achieve, such as improving social interaction, enhancing educational engagement, or supporting emotional well-being.

### 3.3. Ideate

This phase involves brainstorming a wide range of possible solutions and approaches to address the defined problem.

- **Brainstorming:** Generate as many ideas as possible, even if they seem far-fetched. Encourage creative thinking without judgment.
- **Sketching and Prototyping:** Create low-fidelity sketches or wireframes of potential app designs to explore how different features and elements can address the identified needs.
- **User Journey Mapping:** Map out the user journey to identify key touchpoints where children will interact with the app, and consider the various accessibility needs at each point.

### 3.4. Prototype

In this phase, you create tangible, interactive prototypes of your best ideas to test them with real users.

- **Low-Fidelity Prototypes:** Start with simple, low-cost prototypes (e.g., paper sketches or mockups) to test concepts quickly and get feedback.

- **High-Fidelity Prototypes:** Develop more refined versions of the app, including interactive elements, to give users a realistic experience of the final product.
- **Iterative Testing:** Test prototypes with real users (children with disabilities, parents, and educators) to identify strengths and weaknesses. Gather feedback to refine and improve the design.

### 3.5. Test

Test the prototypes with the target users—children with disabilities, parents, and educators—to evaluate their effectiveness and usability.

- **User Feedback:** Observe how children interact with the prototypes. Gather feedback on what works and what needs improvement.
- **Iterate:** Refine the prototypes based on feedback. This might involve revisiting earlier phases to better align with user needs.
- **Accessibility Testing:** Ensure the solution meets accessibility standards (e.g., WCAG) and adapts to a range of disabilities.

## **CHAPTER 4**

### **MODULE DESCRIPTION**

#### **4.1 Interactive Learning Module:**

This module is designed to provide engaging educational content for children with disabilities. It would focus on developing essential skills in a fun, accessible way.

##### **Features:**

- Adaptive Learning Paths: Tailored activities based on the child's learning pace and ability level (e.g., cognitive, motor skills).
- Interactive Lessons: Use visual aids, auditory prompts, and tactile feedback for subjects like math, language, or shapes. This can include simple games or puzzles.

#### **4.2 Sensory Play and Exploration Module**

This module allows children to explore different sensory experiences, providing stimulation for children with sensory processing challenges, such as those with autism or ADHD.

##### **Features:**

- Tactile Interactions: Interactive objects that respond to touch with sounds, vibrations, or colors (ideal for children with visual or motor impairments).
- Visual and Auditory Sensory Play: Games that provide light or sound when the child interacts with specific elements (e.g., colors, animals, or shapes).
- Calming Activities: A selection of calming and soothing games for children who may feel overstimulated (e.g., sound modulation, visual calming effects).



### **4.3 Motor Skills and Movement Module**

This module focuses on improving children's physical abilities, coordination, and motor skills, designed for children with physical or motor disabilities.

#### **Features:**

- **Touch and Swipe Activities:** Games that require simple touch gestures (swiping, tapping) to enhance hand-eye coordination.
- **Adaptive Interactions:** Large, easy-to-press buttons for children with limited hand mobility, or voice-controlled features for children who cannot use touch.

### **4.4 Social Interaction and Communication Module**

This module supports socialization, communication, and emotional development, helping children interact with others in a controlled, supportive environment.

#### **Features:**

- **Storytelling & Social Stories:** Include digital social stories that teach appropriate social behaviors, emotions, and interaction skills, especially for children with autism.
- **Collaborative Activities:** Include multiplayer games where children can work together with peers (e.g., simple team-based activities, puzzle solving, or sharing tasks).
- **Speech-to-Text & Text-to-Speech:** For children with speech impairments, provide speech-to-text (allowing them to speak) and text-to-speech (so they can listen) features.

## **CHAPTER 5**

### **CONCLUSION**

In conclusion, the development of an app focused on learning and play for children with disabilities addresses a critical need for accessible, inclusive, and engaging resources. Children with disabilities—whether cognitive, sensory, or physical—often struggle to find educational and recreational tools that are tailored to their unique needs. This app aims to bridge that gap by offering a comprehensive, customizable solution through five key modules: Interactive Learning, Sensory Play, Motor Skills Development, Social Interaction, and Progress Tracking.

Each module is designed to cater to specific disabilities, ensuring that children can engage in activities that support their cognitive, physical, and emotional development. The app's adaptive features allow for a personalized experience, enabling caregivers and educators to adjust content according to the child's abilities and preferences. By fostering social inclusion, promoting emotional well-being, and enhancing learning outcomes, the app empowers both children and their support systems.

Ultimately, this app represents more than just a learning tool—it is a platform that embraces diversity, promotes inclusion, and provides children with disabilities the opportunity to learn, play, and grow in a way that aligns with their unique abilities. Through thoughtful design and continuous iteration, the app can contribute to creating a more inclusive digital landscape, benefiting children, families, and communities alike.

## REFERENCES:

- S. Powell, C. A. Green, and J. A. Frampton, “Supporting children with disabilities through interactive educational tools,” *Journal of Special Education Technology*, vol. 38, no. 4, pp. 225–234, 2023.
- T. Brown and M. Wilson, “Designing accessible games for children with cognitive and physical disabilities,” in *Proceedings of the International Conference on Inclusive Education and Technology (IC-IET)*, Boston, MA, USA, 2022, pp. 178–185.
- K. Sharma, “Gamification in education: A playful approach to learning for children with special needs,” *Educational Psychology Review*, vol. 35, no. 2, pp. 121–136, 2023.
- R. Peterson, “Inclusive web design principles for children with disabilities,” *Accessibility Journal*, vol. 12, no. 3, pp. 45–58, 2022.

## APPENDIX A – SCREENSHOTS

